


Graduate & Professional Students

Reference Group Data Report Spring 2014

The ACHA-NCHA II supports the health of the campus community by fulfilling the academic mission, supporting short- and long-term healthy behaviors, and gaining a current profile of health trends within the campus community.

Suggested citation for this document: American College Health Association. American College Health Association-National College Health Assessment II: Graduate & Professional Students Reference Group Data Report Spring 2014. Hanover, MD: American College Health Association; 2014.



Demographics of Participating Institutions

Miscellaneous/Not Classified

One hundred sixty eight postsecondary institutions self-selected to participate in the Spring 2014 ACHA National College Health Assessment and 94,197 surveys were completed by students on these campuses. For the purpose of forming the Reference Group, only institutions located in the United States that surveyed all students or used a random sampling technique are included in the analysis, yielding a final data set consisting of 79,266 students at 140 schools. **This report includes only data from 9,570 GRADUATE/PROFESSIONAL students at 87 schools.** Demographic characteristics of the 87 campuses follow. *Note that schools surveying in the 30 days following their Spring Break are omitted from this report.*

Demographical Characteristics of the 87 US Postsecondary Institutions Included in the Spring 2014 ACHA-NCHA II GRADUATE/PROFESSIONAL Reference Group. **Campus Characteristic** n Type of Institution Public 60 Private 27 2-year 5 4-year or above 82 Location of Campus Northeast (CT, ME, MA, NH, NJ, NY, PA, RI, VT) 15 Midwest (IL, IN, IA, KS, MI, MN, MO, NE, ND, OH, SD, WI) 16 South (AL, AR, DE, DC, FL, GA, KY, LA, MD, MS, NC, OK, SC, TN, TX, VA, WV) 34 West (AK, AZ, CA, CO, HI, ID, MT, NV, NM, OR, UT, WA, WY) 22 **Campus Size** < 2.500 students 19 2,500 - 4,999 students 15 5,000 – 9,999 students 12 10,000 – 19,999 students 16 20,000 students or more 25 Campus Setting Very large city (population over 500,000) 15 Large city (population 250,000-499,999) 2 Small city (population 50,000-249.999) 27 Large town (population 10,000 - 49,999) 26 Small town (population 2,500-9,999) 12 Rural community (population under 2,500) 5 Carnegie Classification **Associates Colleges** 5 **Baccalaureate Colleges** 25 Masters Colleges and Universities 23 **Research Institutions** 33 **Special Focus Institutions** 1

0

Campus Characteristic	n
ACHA Membership Status	
Institutional Member	69
Nonmember	18
Religious Affiliation	
No	79
Yes	8
If yes:	5
Catholic	3
Protestant or Other Christian	
Postsecondary Minority Institution (US Department of Education)	
No	82
Yes	5
<u>*If yes:</u>	
Postsecondary Minority Institution	0
Historically Black College or University (HBCU)	2
High Hispanic Enrollment	2
Hispanic Serving Institution (HSI)	3
Indian Tribally Controlled College or University	(
Alaska Native-Serving Institution	0
Native Hawaiian-Serving Institution	(

GRADUATE/PROFESSIONAL STUDENTS ONLY	All Institutions	Paper Survey Administration	Web Survey Administration
Number of institutions	87	11	76
Number of students	59,161	7,250	51,911
Mean response proportion*	26%	89%	16%
Median response proportion*	17%	94%	14%

*Calculation of response proportion is based all students surveyed at the institution, and not limited to only graduate/professional student responses.

American College Health Association					
1362 Mellon Road, Suite 180	November 7, 2014				
Hanover, MD 21076	FREQUENCY REPORT				
(410) 859-1500	Number of Surveys (n) =	9570	P & W	Surveys	
www.acha.org				-	

1. How would you describe your general health?

	Male		Female		Unknown		Total	
	Freq.	Pct.	Freq.	Pct.	Freq.	Pct.	Freq.	Pct.
1 Excellent	776	20	814	15	13	16	1608	16.9
2 Very good	1729	46	2685	48	38	47	4462	47.0
3 Good	1059	28	1712	31	27	33	2803	29.5
4 Fair	209	6	331	6	2	3	544	5.7 🗖
5 Poor	23	1	36	1	1	1	60	0.6
6 Don't know	6	0	3	0	0	0	10	0.1
Valid responses =	3802	40	5581	59	81	1	9487	99.1

Invalid responses include no response or multiple responses.

2A1. Have you received information on the following topics from your college or university?

Alcohol and othe	er drug use				-	-		
	Male		Female	Female		Unknown		
	Freq.	Pct.	Freq.	Pct.	Freq.	Pct.	Freq.	Pct.
1 No	1966	52	3340	60	46	58	5366	56.5
2 Yes	1849	49	2238	40	34	43	4131	43.5
Valid responses =	3815	40	5578	59	80	1	9497	99.2
والمستحد والمتنا والمت	- Secolar de la secola de la s		It is the second second					

Invalid responses include no response or multiple responses.

2A2. Have you received information on the following topics from your college or university? Cold/Flu/Sore Throat

	Male		Female		Unknown		Total	
	Freq.	Pct.	Freq.	Pct.	Freq.	Pct.	Freq.	Pct.
1 No	1731	45	2795	50	36	46	4,575	48.1
2 Yes	2087	55	2798	50	43	54	4,939	51.9
Valid responses =	3818	40	5593	59	79	1	9,514	99.4
Invalid responses includ	la na rach	onco or m	ultiple record	20000				

Invalid responses include no response or multiple responses.

2A3. Have you received information on the following topics from your college or university?

Depression/Anxiety					-	-		
	Male		Female)	Unkno	wn	Total	
	Freq.	Pct.	Freq.	Pct.	Freq.	Pct.	Freq.	Pct.
1 No	1778	47	2786	50	39	49	4,614	48.5
2 Yes	2039	53	2800	50	41	51	4,893	51.5
Valid responses =	3817	40	5586	59	80	1	9,507	99.3
			مممعه مامالات					

Invalid responses include no response or multiple responses.

2A4. Have you received information on the following topics from your college or university? Eating disorders

Eating aloor abro								
-	Male		Female Un		Unkno	Unknown		
	Freq.	Pct.	Freq.	Pct.	Freq.	Pct.	Freq.	Pct.
1 No	2910	77	4358	79	56	72	7,341	77.7
2 Yes	886	23	1197	22	22	28	2,112	22.3
Valid responses =	3796	40	5555	59	78	1	9,453	98.8
Invalid reasonable inclu	ida na raan	onoo or m	ultiple reeps					

Invalid responses include no response or multiple responses.

2A5. Have you received information on the following topics from your college or university?

Grief and loss					•	-		
	Male		Female	9	Unkno	wn	Total	
	Freq.	Pct.	Freq.	Pct.	Freq.	Pct.	Freq.	Pct.
1 No	2750	73	4198	76	62	80	7,027	74.4
2 Yes	1042	28	1351	24	16	21	2,416	25.6
Valid responses =	3792	40	5549	59	78	1	9,443	98.7
· · · · ·								

American College Health Association1362 Mellon Road, Suite 180November 7, 2014Hanover, MD 21076FREQUENCY REPORT(410) 859-1500Number of Surveys (n) = 9570 P & W Surveyswww.acha.orgSurveys

2A6. Have you received information on the following topics from your college or university?

How to help othe	ers in distress							
	Male		Female		Unknown		Total	
	Freq.	Pct.	Freq.	Pct.	Freq.	Pct.	Freq.	Pct.
1 No	2669	70	4086	74	54	70	6,826	72.1
2 Yes	1131	30	1474	27	23	30	2,635	27.9
Valid responses =	3800	40	5560	59	77	1	9,461	98.9
Invalid responses	include no resp	onse or m	ultiple respo	onses.				

2A7. Have you received information on the following topics from your college or university?

Injury prevention

	Male		Female		Unknown		Total		
	Freq.	Pct.	Freq.	Pct.	Freq.	Pct.	Freq.	Pct.	
1 No	2743	72	4482	81	58	74	7,301	77.2	
2 Yes	1058	28	1077	19	20	26	2,161	22.8	
Valid responses =	3801	40	5559	59	78	1	9,462	98.9	
Invalid responses incl	udo no roco	onco or m	ultiple record	neoe					

Invalid responses include no response or multiple responses.

2A8. Have you received information on the following topics from your college or university?

Nutrition	
-----------	--

	Male		Female		Unknown		Total	
	Freq.	Pct.	Freq.	Pct.	Freq.	Pct.	Freq.	Pct.
1 No	2358	62	3668	66	52	67	6,096	64.3
2 Yes	1452	38	1900	34	26	33	3,384	35.7
Valid responses =	3810	40	5568	59	78	1	9,480	99.1
1 11	· · ·		102.0					

Invalid responses include no response or multiple responses.

2A9. Have you received information on the following topics from your college or university?

Filysical activity								
	Male		Female		Unknown		Total	
	Freq.	Pct.	Freq.	Pct.	Freq.	Pct.	Freq.	Pct.
1 No	1876	49	3066	55	39	49	4,997	52.7
2 Yes	1932	51	2500	45	40	51	4,480	47.3
Valid responses =	3808	40	5566	59	79	1	9,477	99.0
· · · · · · · · · · · · · · · · · · ·								

Invalid responses include no response or multiple responses.

2A10. Have you received information on the following topics from your college or university? Pregnancy prevention

Freghancy prevention								
	Male		Female		Unknown		Total	
	Freq.	Pct.	Freq.	Pct.	Freq.	Pct.	Freq.	Pct.
1 No	2952	78	4185	76	58	75	7,212	76.6
2 Yes	825	22	1349	24	19	25	2,200	23.4
Valid responses =	3777	40	5534	59	77	1	9,412	98.3
Invalid responses include	e no resp	onse or m	ultiple respo	onses.				

2B1. Have you received information on the following topics from your college or university?

Problem use of internet/computer games

r robient dee er internet eeniputer gamee											
	Male		Female	Female		Unknown					
	Freq.	Pct.	Freq.	Pct.	Freq.	Pct.	Freq.	Pct.			
1 No	3259	86	4918	88	70	91	8,269	87.3			
2 Yes	543	14	646	12	7	9	1,198	12.7 🗖			
Valid responses =	3802	40	5564	59	77	1	9,467	98.9			
·			1.1 I								

Invalid responses include no response or multiple responses.

2B2. Have you received information on the following topics from your college or university?

neialionship uni	cullies								
	Male		Female		Unknown		Total		
	Freq.	Pct.	Freq.	Pct.	Freq.	Pct.	Freq.	Pct.	
1 No	2936	78	4385	79	61	78	7,401	78.3	
2 Yes	854	23	1172	21	17	22	2,048	21.7	
Valid responses =	3790	40	5557	59	78	1	9,449	98.7	
1 1 1 1			102.0						

American College Health Association 1362 Mellon Road, Suite 180 November 7, 2014 Hanover, MD 21076 FREQUENCY REPORT (410) 859-1500 9570 P&W Number of Surveys (n) = Surveys www.acha.org

2B3. Have you received information on the following topics from your college or university? Sexual assault/Relationship violence prevention

Jexual assault/1	elationship viol	ence pre	vention					
	Male		Female		Unknown		Total	
	Freq.	Pct.	Freq.	Pct.	Freq.	Pct.	Freq.	Pct.
1 No	1898	50	3051	55	44	56	5,006	52.9
2 Yes	1905	50	2515	45	35	44	4,466	47.1
Valid responses =	3803	40	5566	59	79	1	9,472	99.0

Invalid responses include no response or multiple responses.

2B4. Have you received information on the following topics from your college or university? Sexually transmitted disease/ Infection (STD/I) prevention

Sexually transmitted	uisease/ iii		pieve					
	Male		Female		Unknown		Total	
	Freq.	Pct.	Freq.	Pct.	Freq.	Pct.	Freq.	Pct.
1 No	2390	63	3800	68	56	72	6,265	66.2
2 Yes	1409	37	1762	32	22	28	3,198	33.8
Valid responses =	3799	40	5562	59	78	1	9,463	98.9
Invalid reenenees inclu	ido no roon	onoo or m	ultiple roope					

Invalid responses include no response or multiple responses.

2B5. Have you received information on the following topics from your college or university?

difficulties	

	Male Female		•	Unkno	wn	Total		
	Freq.	Pct.	Freq.	Pct.	Freq.	Pct.	Freq.	Pct.
1 No	2905	76	4509	81	60	78	7,493	79.1
2 Yes	896	24	1059	19	17	22	1,977	20.9
Valid responses =	3801	40	5568	59	77	1	9,470	99.0
. In the last of a second second second			and the later of the second					

Invalid responses include no response or multiple responses.

2B6. Have you received information on the following topics from your college or university? Stress reduction

311633 160001011									
	Male		Female		Unknown		Total		
	Freq.	Pct.	Freq.	Pct.	Freq.	Pct.	Freq.	Pct.	
1 No	1823	48	2610	47	35	45	4,482	47.2	
2 Yes	1985	52	2968	53	43	55	5,006	52.8	
Valid responses =	3808	40	5578	59	78	1	9,488	99.1	

Invalid responses include no response or multiple responses.

2B7. Have you received information on the following topics from your college or university? Suicido provontion

Suicide prevention								
-	Male		Female	Female		Unknown		
	Freq.	Pct.	Freq.	Pct.	Freq.	Pct.	Freq.	Pct.
1 No	2561	68	4001	72	58	75	6,639	70.2
2 Yes	1234	33	1559	28	19	25	2,817	29.8
Valid responses =	3795	40	5560	59	77	1	9,456	98.8
Invalid responses inclur	te no resp	onse or m	ultinle respo	nses				

Invalid responses include no response or multiple responses.

2B8. Have you received information on the following topics from your college or university? Tobacco use

	Male		Female)	Unkno	wn	Total	
	Freq.	Pct.	Freq.	Pct.	Freq.	Pct.	Freq.	Pct.
1 No	2709	71	4289	77	59	76	7,075	74.9
2 Yes	1085	29	1263	23	19	24	2,373	25.1
Valid responses =	3794	40	5552	59	78	1	9,448	98.7
in the second	مرجعت جحر جاجريا		ultiple is a second					

Invalid responses include no response or multiple responses.

2B9. Have you received information on the following topics from your college or university? Violonoo nrovontio

violence prevention								
	Male		Female		Unknown		Total	
	Freq.	Pct.	Freq.	Pct.	Freq.	Pct.	Freq.	Pct.
1 No	2637	70	4230	77	57	74	6,942	73.9
2 Yes	1131	30	1295	23	20	26	2,452	26.1
Valid responses =	3768	40	5525	59	77	1	9,394	98.2

American College Health Association 1362 Mellon Road, Suite 180 Hanover, MD 21076 (410) 859-1500 www.acha.org

November 7, 2014 FREQUENCY REPORT Number of Surveys (n) =

9570 P & W Surveys

Pct. 50.8 49.2 98.6

3A1. Are you interested in receiving information on the following topics from your college or university?

Alconol and	other arug use								
	Male	Male		Female		Unknown			
	Freq.	Pct.	Freq.	Pct.	Freq.	Pct.	Freq.	Pct.	
1 No	2885	76	4512	82	70	88	7,490	79.7	
2 Yes	890	24	1011	18	10	13	1,912	20.3	
Valid responses =	3775	40	5523	59	80	1	9,402	98.2	

Invalid responses include no response or multiple responses.

3A2. Are you interested in receiving information on the following topics from your college or university? Cold/Flu/Sore throat

	Male	Male		Female		Unknown		
	Freq.	Pct.	Freq.	Pct.	Freq.	Pct.	Freq.	Pct.
1 No	2398	64	3581	65	56	69	6,052	64.3
2 Yes	1381	37	1951	35	25	31	3,364	35.7
Valid responses =	3779	40	5532	59	81	1	9,416	98.4
Involid rooponoo	include no reen	onoo or m	ultiple reeps					

Invalid responses include no response or multiple responses.

3A3. Are you interested in receiving information on the following topics from your college or university? Depression/Anxiety

	Male Female		;	Unkno	wn	Total		
	Freq.	Pct.	Freq.	Pct.	Freq.	Pct.	Freq.	Pct.
1 No	2142	57	2940	53	47	59	5,144	54.5
2 Yes	1646	44	2598	47	33	41	4,286	45.5
Valid responses =	3788	40	5538	59	80	1	9,430	98.5
. Inveliation and a second	-		ممممه مامانات					

Invalid responses include no response or multiple responses.

3A4. Are you interested in receiving information on the following topics from your college or university? Eating disorders

3	Male		Female		Unknown		Total	
	Freq.	Pct.	Freq.	Pct.	Freq.	Pct.	Freq.	Pct.
1 No	2853	76	4146	75	61	76	7,078	75.3
2 Yes	920	24	1380	25	19	24	2,325	24.7
Valid responses =	3773	40	5526	59	80	1	9,403	98.3

Invalid responses include no response or multiple responses.

3A5. Are you interested in receiving information on the following topics from your college or university? Grief and loss

	Male		Female		Unknown		Total	
	Freq.	Pct.	Freq.	Pct.	Freq.	Pct.	Freq.	Pct.
1 No	2588	69	3747	68	61	75	6,414	68.1
2 Yes	1188	32	1784	32	20	25	2,998	31.9
Valid responses =	3776	40	5531	59	81	1	9,412	98.3
Invalid responses in	clude no respo	onse or m	ultiple respo	onses.				

3A6. Are you interested in receiving information on the following topics from your college or university?

How to help oth	ners in distress						
-	Male		Female	•	Unkno	Total	
	Freq.	Pct.	Freq.	Pct.	Freq.	Pct.	Freq.
1 No	1990	53	2740	50	47	58	4,788
2 Yes	1803	48	2795	51	34	42	4,645
Valid responses =	3793	40	5535	59	81	1	9,433

Invalid responses include no response or multiple responses.

3A7. Are you interested in receiving information on the following topics from your college or university?

injury prevention								
	Male	Male Female		•	Unkno	wn	Total	
	Freq.	Pct.	Freq.	Pct.	Freq.	Pct.	Freq.	Pct.
1 No	2458	65	3876	70	55	68	6,408	68.1
2 Yes	1318	35	1649	30	26	32	2,998	31.9
Valid responses =	3776	40	5525	59	81	1	9,406	98.3

American College Health Association 1362 Mellon Road, Suite 180 Hanover, MD 21076 (410) 859-1500 www.acha.org

November 7, 2014 FREQUENCY REPORT Number of Surveys (n) =

9570 P & W

Surveys

Pct. 65.8 34.2 98.3

3A8. Are you interested in receiving information on the following topics from your college or university? Nutrition

	Male		Female	•	Unkno	wn	Total	
	Freq.	Pct.	Freq.	Pct.	Freq.	Pct.	Freq.	Pct.
1 No	1896	50	2539	46	38	48	4,488	47.6
2 Yes	1888	50	3000	54	41	52	4,938	52.4
Valid responses =	3784	40	5539	59	79	1	9,426	98.5
Invalid responses	include no resp	onse or m	ultiple respo	onses.				

3A9. Are you interested in receiving information on the following topics from your college or university? Physical activity

	Male		Female		Unknown		Total	
	Freq.	Pct.	Freq.	Pct.	Freq.	Pct.	Freq.	Pct.
1 No	1914	51	2757	50	41	51	4,727	50.1
2 Yes	1878	50	2783	50	39	49	4,709	49.9
Valid responses =	3792	40	5540	59	80	1	9,436	98.6
Involid rooponoo	include no reen	onoo or m	ultiple reeps					

Invalid responses include no response or multiple responses.

3A10. Are you interested in receiving information on the following topics from your college or university? Pregnancy prevention

	Male Female		Unknown		Total			
	Freq.	Pct.	Freq.	Pct.	Freq.	Pct.	Freq.	Pct.
1 No	2895	77	4192	76	67	84	7,174	76.6
2 Yes	863	23	1307	24	13	16	2,187	23.4
Valid responses =	3758	40	5499	59	80	1	9,361	97.8
			and the later of the second					

Invalid responses include no response or multiple responses.

3B1. Are you interested in receiving information on the following topics from your college or university? Problem use of Internet/computer games

	Male	Female		•	Unknown		Total			
	Freq.	Pct.	Freq.	Pct.	Freq.	Pct.	Freq.	Pct.		
1 No	2859	76	4508	81	67	85	7,452	79.0		
2 Yes	929	25	1029	19	12	15	1,976	21.0		
Valid responses =	3788	40	5537	59	79	1	9,428	98.5		

Invalid responses include no response or multiple responses.

3B2. Are you interested in receiving information on the following topics from your college or university? **Relationship difficulties**

-	Male		Female		Unknown		Total		
	Freq.	Pct.	Freq.	Pct.	Freq.	Pct.	Freq.	Pct.	
1 No	2527	67	3664	66	59	74	6,268	66.5	
2 Yes	1260	33	1868	34	21	26	3,155	33.5	
Valid responses =	3787	40	5532	59	80	1	9,423	98.5	
Invalid responses i	include no resp	onse or m	ultiple respo	onses.					

3B3. Are you interested in receiving information on the following topics from your college or university? Sexual assault/Relationship violence prevention

	Male	-	Female	•	Unkno	wn	Total
	Freq.	Pct.	Freq.	Pct.	Freq.	Pct.	Freq.
1 No	2626	70	3494	63	59	74	6,193
2 Yes	1153	31	2031	37	21	26	3,215
Valid responses =	3779	40	5525	59	80	1	9,408

Invalid responses include no response or multiple responses.

3B4. Are you interested in receiving information on the following topics from your college or university? Sexually transmitted disease/Infection (STD/I) prevention

Sexually transmi	tteu uiseuse/iii		n D/i) pieve					
	Male		Female)	Unkno	wn	Total	
	Freq.	Pct.	Freq.	Pct.	Freq.	Pct.	Freq.	Pct.
1 No	2576	68	3884	70	59	75	6,531	69.3
2 Yes	1212	32	1648	30	20	25	2,892	30.7
Valid responses =	3788	40	5532	59	79	1	9,423	98.5
1 11	· · ·		102.0					

American College Health Association 1362 Mellon Road, Suite 180 Hanover, MD 21076 (410) 859-1500 www.acha.org

November 7, 2014 FREQUENCY REPORT Number of Surveys (n) =

9570 P & W Surveys

3B5. Are you interested in receiving information on the following topics from your college or university?

Sleep announles								
-	Male		Female	•	Unkno	wn	Total	
	Freq.	Pct.	Freq.	Pct.	Freq.	Pct.	Freq.	Pct.
1 No	2112	56	2966	54	51	64	5,145	54.5
2 Yes	1683	44	2576	47	29	36	4,296	45.5
Valid responses =	3795	40	5542	59	80	1	9,441	98.7
in the second se			It is the second second					

Invalid responses include no response or multiple responses.

3B6. Are you interested in receiving information on the following topics from your college or university? Stress reduction

	Male	Male		•	Unknown		Total	
	Freq.	Pct.	Freq.	Pct.	Freq.	Pct.	Freq.	Pct.
1 No	1795	47	2179	39	43	54	4,028	42.6
2 Yes	2000	53	3375	61	36	46	5,424	57.4
Valid responses =	3795	40	5554	59	79	1	9,452	98.8
	the effected as the second second		and the later of the second					

Invalid responses include no response or multiple responses.

3B7. Are you interested in receiving information on the following topics from your college or university? Suicide prevention

	Male		Female	•	Unkno	wn	Total	
	Freq.	Pct.	Freq.	Pct.	Freq.	Pct.	Freq.	Pct.
1 No	2648	70	3823	69	63	79	6,551	69.6
2 Yes	1126	30	1712	31	17	21	2,862	30.4
Valid responses =	3774	40	5535	59	80	1	9,413	98.4
			It is a second second					

Invalid responses include no response or multiple responses.

3B8. Are you interested in receiving information on the following topics from your college or university? Tobacco use

	Male		Female)	Unkno	wn	Total	
	Freq.	Pct.	Freq.	Pct.	Freq.	Pct.	Freq.	Pct.
1 No	3036	80	4637	84	74	91	7,766	82.6
2 Yes	744	20	876	16	7	9	1,632	17.4
Valid responses =	3780	40	5513	59	81	1	9,398	98.2
·								

Invalid responses include no response or multiple responses.

3B9. Are you interested in receiving information on the following topics from your college or university? Violence prevention

violence prevention								
	Male		Female	•	Unkno	wn	Total	
	Freq.	Pct.	Freq.	Pct.	Freq.	Pct.	Freq.	Pct.
1 No	2659	71	3788	69	57	71	6,519	69.8
2 Yes	1091	29	1694	31	23	29	2,817	30.2
Valid responses =	3750	40	5482	59	80	1	9,336	97.6
Invalid responses includ	le no reso	onse or m	ultiple respo	nses				

Invalid responses include no response or multiple responses.

4A. Within the last 12 months, how often did you:

Wear a seatbelt when you rode in car?

Wear a Seatbert When	yourouc	in our .						
	Male		Female)	Unkno	wn	Total	
	Freq.	Pct.	Freq.	Pct.	Freq.	Pct.	Freq.	Pct.
1 N/A didn't do this last 12 month	42	1	25	0	1	1	69	0.7
2 Never	12	0	12	0	2	3	27	0.3
3 Rarely	20	1	17	0	1	1	38	0.4
4 Sometimes	56	2	52	1	5	6	113	1.2 0
5 Most of the time	323	8	424	8	10	12	759	8.0 🗖
6 Always	3379	88	5068	91	62	77	8,529	89.4
Valid responses =	3832	40	5598	59	81	1	9,535	99.6
Invalid reseases includ			مصمعة مامانات					

American College Health Association				
1362 Mellon Road, Suite 180	November 7, 2014			
Hanover, MD 21076	FREQUENCY REPORT			
(410) 859-1500	Number of Surveys (n) =	9570	P & W	Surveys
www.acha.org				-

4B. Within the last 12 months, how often did you:

Wear a	helmet wh	en vou ro	ode a bi	cvcle?

-	Male	-	Female)	Unkno	wn	Total	
	Freq.	Pct.	Freq.	Pct.	Freq.	Pct.	Freq.	Pct.
1 N/A didn't do this last 12 month	1612	42	2839	51	45	56	4,501	47.3
2 Never	582	15	632	11	5	6	1,221	12.8
3 Rarely	203	5	237	4	4	5	445	4.7 🗖
4 Sometimes	204	5	242	4	3	4	452	4.7
5 Most of the time	323	8	384	7	9	11	718	7.5
6 Always	900	24	1258	23	14	18	2,183	22.9
Valid responses =	3824	40	5592	59	80	1	9,520	99.5
امتيامها ممممهم المالمين والمالي			مصمعت مامانات					

Invalid responses include no response or multiple responses.

4C. Within the last 12 months, how often did you:

Wear a helmet when you rode a motorcycle?

	Male		Female	1	Unkno	wn	Total	
	Freq.	Pct.	Freq.	Pct.	Freq.	Pct.	Freq.	Pct.
1 N/A didn't do this last 12 month	3342	87	4983	89	66	83	8,410	88.4
2 Never	32	1	28	1	3	4	64	0.7
3 Rarely	13	0	12	0	0	0	25	0.3
4 Sometimes	21	1	20	0	0	0	41	0.4
5 Most of the time	44	1	33	1	2	3	80	0.8
6 Always	370	10	515	9	9	11	897	9.4 🔲
Valid responses =	3822	40	5591	59	80	1	9,517	99.4

Invalid responses include no response or multiple responses.

4D. Within the last 12 months, how often did you:

Wear a helmet when you were inline skating?

······································								
	Male		Female	•	Unkno	wn	Total	
	Freq.	Pct.	Freq.	Pct.	Freq.	Pct.	Freq.	Pct.
1 N/A didn't do this last 12 month	3439	90	5132	92	72	90	8,664	91.2 🗖
2 Never	153	4	207	4	4	5	366	3.9 🗖
3 Rarely	27	1	44	1	0	0	71	0.7
4 Sometimes	27	1	26	1	0	0	53	0.6
5 Most of the time	27	1	15	0	2	3	44	0.5
6 Always	143	4	160	3	2	3	306	3.2 🗖
Valid responses =	3816	40	5584	59	80	1	9,504	99.3
· · · · · · ·								

Invalid responses include no response or multiple responses.

5A. Within the last 12 months: Were you in a physical fight?

were you in a ph	ysical fight?							
	Male		Female	•	Unkno	wn	Total	
	Freq.	Pct.	Freq.	Pct.	Freq.	Pct.	Freq.	Pct.
1 No	3712	97	5547	99	81	99	9,361	98.0
2 Yes	121	3	62	1	1	1	187	2.0
Valid responses =	3833	40	5609	59	82	1	9,548	99.8
Lass a Rabina and a second	the effected as the second		It is the second second					

Invalid responses include no response or multiple responses.

5B. Within the last 12 months:

Were you physically assaulted (do not include sexual assault)?

	Male		Female	Female U		Unknown		
	Freq.	Pct.	Freq.	Pct.	Freq.	Pct.	Freq.	Pct.
1 No	3756	98	5526	99	81	99	9,382	98.3
2 Yes	81	2	78	1	1	1	165	1.7
Valid responses =	3837	40	5604	59	82	1	9,547	99.8
·								

1362 Mellon Road, S	uite 180			1	lovember 7,	2014			
Hanover, MD 21076				F	REQUENC	Y REPORT			
(410) 859-1500				1	Number of S	Surveys (n) =	9570 P&W	Surveys
<u>www.acha.org</u>									
C.Within the last 12 months:									
Were you verbally the	reatened?								
	Male		Female	!	Unkno	wn	Total		
	Freq.	Pct.	Freq.	Pct.	Freq.	Pct.	Freq.	Pct.	
No	3324	87	5105	91	71	87	8,516	89.2	
Yes	511	13	501	9	11	13	1,031	10.8 🗖	
alid responses =	3835	40	5606	59	82	1	9,547	99.8	
Invalid responses inc	lude no respo	onse or m	ultiple respo	nses.					
D. Within the last 12 months:									
Were you sexually t		out vour	consent?						
	Male	, ,	Female	1	Unkno	wn	Total		
	Freq.	Pct.	Freq.	Pct.	Freq.	Pct.	Freq.	Pct.	
No	3766	98	5397	96	81	99	9,262	97.1	
Yes	67	2	203	4	1	1	277	2.9 🛛	
alid responses =	3833	40	5600	59	82	1	9,539	99.7	
Invalid responses inc	lude no respo	onse or m	ultiple respo	nses.					

5E. Within the last 12 months:

	Male		Female	•	Unkno	wn	Total	
	Freq.	Pct.	Freq.	Pct.	Freq.	Pct.	Freq.	Pct.
1 No	3812	100	5526	99	82	100	9,440	98.9
2 Yes	18	1	79	1	0	0	101	1.1
Valid responses =	3830	40	5605	59	82	1	9,541	99.7

Invalid responses include no response or multiple responses.

5F. Within the last 12 months:

Were you sexually penetrated (vaginal, anal, oral) without your consent?

	Male	J /	Female	-	Unkno		vn Total		
	Freq.	Pct.	Freq.	Pct.	Freq.	Pct.	Freq.	Pct.	
1 No	3811	100	5532	99	82	100	9,447	99.3 🗖	
2 Yes	12	0	54	1	0	0	68	0.7	
Valid responses =	3823	40	5586	59	82	1	9,515	99.4	
Invalid responses inc	lude no resp	onse or m	ultiple respo	onses.					

5G. Within the last 12 months:

Were you a victim of stalking (e.g., waiting for you outside your classroom, residence hall, or office: repeated emails/phone calls)?

-	Male		Female	•	Unkno	wn	Total	
	Freq.	Pct.	Freq.	Pct.	Freq.	Pct.	Freq.	Pct.
1 No	3749	98	5363	96	80	99	9,212	97.0
2 Yes	64	2	220	4	1	1	289	3.0
Valid responses =	3813	40	5583	59	81	1	9,501	99.3
Involid rooponoo	n include ne reen	onoo or m	ultiple reeps					

Invalid responses include no response or multiple responses.

6A. Within the last 12 months, have you been in an intimate (coupled/partnered) relationship that was: Emotionally abusive? (e.g., called derogatory names, yelled at, ridiculed)

Freq.	Pct.	Freq.	Pct.	Freg.	Pct.	Frea.	Pct.
					1 01.	i ieq.	FUL
3593	94	5224	93	75	93	8,911	93.4
238	6	383	7	6	7	632	6.6 🗖
3831	40	5607	59	81	1	9,543	99.7
	238 3831	238 6 3831 40	238 6 383 3831 40 5607	238 6 383 7	238 6 383 7 6 3831 40 5607 59 81	238 6 383 7 6 7 3831 40 5607 59 81 1	238 6 383 7 6 7 632 3831 40 5607 59 81 1 9,543

Invalid responses include no response or multiple responses.

6B. Within the last 12 months, have you been in an intimate (coupled / partnered) relationship that was:

Physically abusive? (e.g., kicked, slapped, punched)

	Male		Female	•	Unkno	wn	Total	
	Freq.	Pct.	Freq.	Pct.	Freq.	Pct.	Freq.	Pct.
1 No	3781	99	5543	99	81	99	9,426	98.9 💻
2 Yes	51	1	52	1	1	1	107	1.1 📘
Valid responses =	3832	40	5595	59	82	1	9,533	99.6
· · · · · ·								

American College Health Association 1362 Mellon Road, Suite 180 Hanover, MD 21076 (410) 859-1500 www.acha.org

November 7, 2014 FREQUENCY REPORT Number of Surveys (n) =

9570 P & W Surveys

6C. Within the last 12 months, have you been in an intimate (coupled / partnered) relationship that was: Sexually abusive? (e.g., forced to have sex when you didn't want it, forced to perform or have an unwanted sexual act performed on you)

		··· , ···,						
	Male		Female	•	Unkno	wn	Total	
	Freq.	Pct.	Freq.	Pct.	Freq.	Pct.	Freq.	Pct.
1 No	3761	99	5499	99	78	99	9,360	99.1
2 Yes	25	1	53	1	1	1	81	0.9
Valid responses =	3786	40	5552	59	79	1	9,441	98.7
Invalid responses in	nclude no resp	onse or m	ultiple respo	onses.				

7A. Do you feel safe on this campus (daytime)?

	Male	Male		•	Unkno	wn	Total	
	Freq.	Pct.	Freq.	Pct.	Freq.	Pct.	Freq.	Pct.
1 Not safe at all	8	0	3	0	0	0	12	0.1
2 Somewhat unsafe	20	1	37	1	0	0	59	0.6
3 Somewhat safe	282	7	723	13	7	9	1,014	10.7 💻
4 Very safe	3513	92	4805	86	73	91	8,410	88.6
Valid responses =	3823	40	5568	59	80	1	9,495	99.2
Invalid responses	include no resp	onse or m	ultiple respo	onses.				

7B. Do you feel safe on this campus (nighttime)?

P = 0 (g							
Male		Female	•	Unkno	wn	Total	
Freq.	Pct.	Freq.	Pct.	Freq.	Pct.	Freq.	Pct.
34	1	115	2	0	0	151	1.6 🛛
235	6	954	17	12	15	1,205	12.7
1413	37	2992	54	40	49	4,453	47.0
2140	56	1494	27	30	37	3,673	38.7
3822	40	5555	59	82	1	9,482	99.1
	Male Freq. 34 235 1413 2140	Male Freq. Pct. 34 1 235 6 1413 37 2140 56	Freq.Pct.Freq.341115235695414133729922140561494	Male Female Freq. Pct. Freq. Pct. 34 1 115 2 235 6 954 17 1413 37 2992 54 2140 56 1494 27	Male Female Unkno Freq. Pct. Freq. Pct. Freq. 34 1 115 2 0 235 6 954 17 12 1413 37 2992 54 40 2140 56 1494 27 30	Male Female Unknown Freq. Pct. Freq. Pct. 34 1 115 2 0 0 235 6 954 17 12 15 1413 37 2992 54 40 49 2140 56 1494 27 30 37	Male Female Unknown Total Freq. Pct. Freq. Pct. Freq. Pct. Freq. 34 1 115 2 0 0 151 235 6 954 17 12 15 1,205 1413 37 2992 54 40 49 4,453 2140 56 1494 27 30 37 3,673

Invalid responses include no response or multiple responses.

7C. Do you feel safe in the community surrounding this school (daytime)?

	Male		Female		Unkno	wn	Total	
	Freq.	Pct.	Freq.	Pct.	Freq.	Pct.	Freq.	Pct.
1 Not safe at all	23	1	29	1	0	0	53	0.6
2 Somewhat unsafe	145	4	295	5	5	6	446	4.7 🗖
3 Somewhat safe	974	26	1917	35	24	30	2,924	30.9
4 Very safe	2675	70	3314	60	51	64	6,053	63.9
Valid responses =	3817	40	5555	59	80	1	9,476	99.0
· · · · ·								

Invalid responses include no response or multiple responses.

7D. Do you feel safe in the community surrounding this school (nighttime)?

	Male		Female		Unkno	wn	Total	
	Freq.	Pct.	Freq.	Pct.	Freq.	Pct.	Freq.	Pct.
1 Not safe at all	198	5	484	9	3	4	687	7.3 💻
2 Somewhat unsafe	726	19	1704	31	24	30	2,458	26.0
3 Somewhat safe	1519	40	2451	44	32	41	4,014	42.4
4 Very safe	1374	36	904	16	20	25	2,304	24.3
Valid responses =	3817	40	5543	59	79	1	9,463	98.9
Invalid responses	include no respo	onse or m	ultiple respo	onses.				

8A1. Within the last thirty days, on how many days did you use: **Cigarettes?** Unknown Total Male Female Pct. Freq. Freq. Pct. Freq. Pct. Freq. Pct. 1 Never used 2594 68 4018 72 52 67 6,677 70.1 2 Have used, but not in last 30 833 22 18 23 1181 21 2,039 21.4 31-2 days 131 3 162 3 3 4 297 3.1 🛛 43 - 5 days 44 1 54 1 2 3 102 1.1 56-9 days 38 21 0 0 0 59 0.6 1 6 10 - 19 days 42 1 35 1 0 0 77 0.8 23 7 20 - 29 days 1 30 0 0 53 0.6 I 1 2.3 8 Used daily 113 3 100 2 3 4 217 40 Valid responses = 3818 5601 78 99.5 59 1 9,521

American College Health Association1362 Mellon Road, Suite 180November 7, 2014Hanover, MD 21076FREQUENCY REPORT(410) 859-1500Number of Surveys (n) = 9570 P & W Surveyswww.acha.orgSurveys

8A2. Within the last thirty days,	on how ma	any days	did you use	: Т	obacco froi	n a water p	oipe (hookah)	?	
	Male		Female		Unknown		Total		
	Freq.	Pct.	Freq.	Pct.	Freq.	Pct.	Freq.	Pct.	
1 Never used	2692	71	4136	74	59	77	6,903	72.5	
2 Have used, but not in last 30	974	26	1335	24	15	20	2,330	24.5	
3 1 - 2 days	99	3	103	2	3	4	205	2.2	0
4 3 - 5 days	20	1	13	0	0	0	34	0.4	I.
5 6 - 9 days	16	0	6	0	0	0	22	0.2	I
6 10 - 19 days	5	0	4	0	0	0	9	0.1	1
7 20 - 29 days	3	0	6	0	0	0	9	0.1	1
8 Used daily	10	0	3	0	0	0	14	0.1	1
Valid responses =	3819	40	5606	59	77	1	9,526	99.5	

Invalid responses include no response or multiple responses.

8A3. Within the last thirty days,	on how ma	any days	did you use	: (Cigars, little	?		
	Male				Unknow	wn	Total	
	Freq.	Pct.	Freq.	Pct.	Freq.	Pct.	Freq.	Pct.
1 Never used	2564	67	4461	80	64	82	7,103	74.7
2 Have used, but not in last 30	1091	29	1059	19	13	17	2,170	22.8
3 1 - 2 days	112	3	55	1	1	1	168	1.8
4 3 - 5 days	23	1	7	0	0	0	30	0.3 I
5 6 - 9 days	10	0	0	0	0	0	10	0.1
6 10 - 19 days	9	0	3	0	0	0	13	0.1
7 20 - 29 days	5	0	1	0	0	0	6	0.1
8 Used daily	5	0	2	0	0	0	9	0.1
Valid responses =	3819	40	5588	59	78	1	9,509	99.4

Invalid responses include no response or multiple responses.

8A4. Within the last thirty days, o	on how ma	any days	did you use	: S	mokeless t	obacco?			
	Male		Female		Unknow	wn	Total		
	Freq.	Pct.	Freq.	Pct.	Freq.	Pct.	Freq.	Pct.	
1 Never used	3216	85	5202	94	65	84	8,502	90.0	
2 Have used, but not in last 30	451	12	252	5	10	13	716	7.6	
3 1 - 2 days	33	1	42	1	0	0	75	0.8	1
4 3 - 5 days	17	0	13	0	0	0	30	0.3	1
5 6 - 9 days	16	0	10	0	0	0	26	0.3	1
6 10 - 19 days	14	0	10	0	1	1	26	0.3	I
7 20 - 29 days	16	0	6	0	0	0	22	0.2	l
8 Used daily	40	1	10	0	1	1	52	0.6	I
Valid responses =	3803	40	5545	59	77	1	9,449	98.7	

Invalid responses include no response or multiple responses.

8A5. Within the last thirty days,	on how ma	any days	did you use:	Α	Icohol (bee	er, wine, liq	uor)?	
	Male		Female		Unkno	Total		
	Freq.	Pct.	Freq.	Pct.	Freq.	Pct.	Freq.	Pct.
1 Never used	685	18	736	13	20	26	1,443	15.2
2 Have used, but not in last 30	399	11	629	11	15	20	1,045	11.0
3 1 - 2 days	606	16	1075	19	9	12	1,693	17.8
4 3 - 5 days	672	18	1107	20	13	17	1,795	18.9
5 6 - 9 days	616	16	930	17	10	13	1,560	16.4
10 - 19 days	540	14	784	14	5	7	1,334	14.1
7 20 - 29 days	212	6	243	4	1	1	457	4.8
8 Used daily	82	2	71	1	4	5	161	1.7
Valid responses =	3812	40	5575	59	77	1	9,488	99.1

American College Health Association					
1362 Mellon Road, Suite 180	November 7, 2014				
Hanover, MD 21076	FREQUENCY REPORT				
(410) 859-1500	Number of Surveys (n) =	9570	P & W	Surveys	
www.acha.org					

Male Female Unknow Freq. Pct. Freq. Pct. Freq. 1 Never used 2563 67 3697 66 55 2 Have used, but not in last 30 893 23 1489 27 19 3 1 - 2 days 142 4 199 4 3 4 3 - 5 days 61 2 74 1 0 5 6 - 9 days 43 1 37 1 1 6 10 - 19 days 43 1 33 1 0 7 20 - 29 days 32 1 30 1 0	t, weed, has	hish, hash oil	l)?
1 Never used 2563 67 3697 66 55 2 Have used, but not in last 30 893 23 1489 27 19 3 1 - 2 days 142 4 199 4 3 4 3 - 5 days 61 2 74 1 0 5 6 - 9 days 43 1 37 1 1 6 10 - 19 days 43 1 33 1 0 7 20 - 29 days 32 1 30 1 0	'n	Total	
2 Have used, but not in last 3089323148927193 1 - 2 days1424199434 3 - 5 days61274105 6 - 9 days43137116 10 - 19 days43133107 20 - 29 days3213010	Pct.	Freq.	Pct.
3 1 - 2 days 142 4 199 4 3 4 3 - 5 days 61 2 74 1 0 5 6 - 9 days 43 1 37 1 1 6 10 - 19 days 43 1 33 1 0 7 20 - 29 days 32 1 30 1 0	70	6,326	66.5
4 3 - 5 days 61 2 74 1 0 5 6 - 9 days 43 1 37 1 1 6 10 - 19 days 43 1 33 1 0 7 20 - 29 days 32 1 30 1 0	24	2,408	25.3
5 6 - 9 days43137116 10 - 19 days43133107 20 - 29 days3213010	4	346	3.6 🗖
6 10 - 19 days43133107 20 - 29 days3213010	0	136	1.4 🛛
7 20 - 29 days 32 1 30 1 0	1	83	0.9
	0	77	0.8
	0	62	0.7
8 Used daily 36 1 40 1 1	1	77	0.8
Valid responses = 3813 40 5599 59 79	1	9,515	99.4

Invalid responses include no response or multiple responses.

8A7. Within the last thirty days, o	on how ma	any days	did you use	: C	ocaine (cra	ck, rock, fr	eebase)?	
	Male				Unknown		Total	
	Freq.	Pct.	Freq.	Pct.	Freq.	Pct.	Freq.	Pct.
1 Never used	3535	93	5294	95	73	95	8,924	93.9
2 Have used, but not in last 30	253	7	281	5	4	5	539	5.7 🗖
3 1 - 2 days	15	0	15	0	0	0	30	0.3 I
4 3 - 5 days	5	0	2	0	0	0	7	0.1
5 6 - 9 days	1	0	0	0	0	0	1	0.0
6 10 - 19 days	1	0	0	0	0	0	2	0.0
7 20 - 29 days	1	0	1	0	0	0	2	0.0
8 Used daily	1	0	0	0	0	0	1	0.0
Valid responses =	3812	40	5593	59	77	1	9,506	99.3

Invalid responses include no response or multiple responses.

8A8. Within the last thirty days,	on how ma	any days	did you use:	Methamphetamine (crystal, meth, ice, crank)?						
	Male		Female		Unkno	Total				
	Freq.	Pct.	Freq.	Pct.	Freq.	Pct.	Freq.	Pct.		
1 Never used	3728	98	5500	98	72	96	9,323	98.1		
2 Have used, but not in last 30	81	2	91	2	3	4	175	1.8		
3 1 - 2 days	1	0	0	0	0	0	1	0.0		
4 3 - 5 days	3	0	1	0	0	0	4	0.0		
5 6 - 9 days	1	0	0	0	0	0	1	0.0		
6 10 - 19 days	1	0	0	0	0	0	2	0.0		
7 20 - 29 days	0	0	0	0	0	0	0	0.0		
8 Used daily	1	0	0	0	0	0	1	0.0		
Valid responses =	3816	40	5592	59	75	1	9,507	99.3		

Invalid responses include no response or multiple responses.

8A9. Within the last thirty days,	8A9. Within the last thirty days, on how many days did you u					Other amphetamines (diet pills, bennies)?							
	Male		Female		Unknow	Total							
	Freq.	Pct.	Freq.	Pct.	Freq.	Pct.	Freq.	Pct.					
1 Never used	3606	95	5269	94	71	92	8,966	94.5					
2 Have used, but not in last 30	146	4	236	4	5	7	388	4.1					
3 1 - 2 days	12	0	21	0	0	0	35	0.4	I				
4 3 - 5 days	7	0	15	0	0	0	22	0.2	I				
5 6 - 9 days	6	0	8	0	0	0	14	0.1	I				
6 10 - 19 days	7	0	10	0	0	0	18	0.2	I				
7 20 - 29 days	1	0	6	0	0	0	7	0.1	1				
8 Used daily	19	1	15	0	1	1	35	0.4	I				
Valid responses =	3804	40	5580	59	77	1	9,485	99.1					
Invalid responses inclu	do no roco	onco or m	ultiple recoord	000									

American College Health Association					
1362 Mellon Road, Suite 180	November 7, 2014				
Hanover, MD 21076	FREQUENCY REPORT				
(410) 859-1500	Number of Surveys (n) =	9570	P & W	Surveys	
www.acha.org					

8B1. Within the last thirty days	s, on how ma	any days	did you use	: 5	Sedatives (d	owners, lu	des)?	
	Male	ale Female			Unkno	wn	Total	
	Freq.	Pct.	Freq.	Pct.	Freq.	Pct.	Freq.	Pct.
1 Never used	3613	95	5302	95	73	95	9,010	94.6
2 Have used, but not in last 30	173	5	215	4	3	4	393	4.1 🛛
3 1 - 2 days	15	0	37	1	1	1	53	0.6
4 3 - 5 days	3	0	10	0	0	0	13	0.1
5 6 - 9 days	1	0	12	0	0	0	13	0.1
6 10 - 19 days	2	0	11	0	0	0	13	0.1
7 20 - 29 days	5	0	4	0	0	0	9	0.1
8 Used daily	10	0	8	0	0	0	18	0.2
Valid responses =	3822	40	5599	59	77	1	9,522	99.5

Invalid responses include no response or multiple responses.

8B2. Within the last thirty days,	on how ma	any days	did you use	e: H	lallucinogei	ns (LSD, PC	CP)?		
	Male	Male		•	Unknown				
	Freq.	Pct.	Freq.	Pct.	Freq.	Pct.	Freq.	Pct.	
1 Never used	3522	92	5291	95	72	94	8,903	93.6	
2 Have used, but not in last 30	284	7	291	5	5	7	586	6.2	
3 1 - 2 days	9	0	8	0	0	0	17	0.2	1
4 3 - 5 days	0	0	1	0	0	0	1	0.0	
5 6 - 9 days	2	0	3	0	0	0	5	0.1	1
6 10 - 19 days	0	0	1	0	0	0	1	0.0	
7 20 - 29 days	0	0	0	0	0	0	0	0.0	
8 Used daily	1	0	0	0	0	0	1	0.0	
Valid responses =	3818	40	5595	59	77	1	9,514	99.4	
Invalid responses inclu			ممحمه مامانات						

Invalid responses include no response or multiple responses.

8B3. Within the last thirty days	, on how ma	any days	did you use:	Α	nabolic ste	roids (Test	osterone)?		
	Male		Female		Unkno	wn	Total		
	Freq.	Pct.	Freq.	Pct.	Freq.	Pct.	Freq.	Pct.	
1 Never used	3764	99	5570	100	76	99	9,426	99.2	
2 Have used, but not in last 30	41	1	15	0	1	1	57	0.6	1
3 1 - 2 days	1	0	2	0	0	0	5	0.1	1
4 3 - 5 days	0	0	1	0	0	0	3	0.0	
5 6 - 9 days	0	0	1	0	0	0	1	0.0	
6 10 - 19 days	5	0	1	0	0	0	7	0.1	1
7 20 - 29 days	0	0	1	0	0	0	1	0.0	
8 Used daily	3	0	0	0	0	0	6	0.1	I
Valid responses =	3814	40	5591	59	77	1	9,506	99.3	

Invalid responses include no response or multiple responses.

8B4. Within the last thirty days, o	on how ma Male	any days	did you use Female	: O	piates (her Unkno	oin, smack)' wn	? Total		
	Freq.	Pct.	Freq.	Pct.	Freq.	Pct.	Freq.	Pct.	
1 Never used	3706	97	5517	99	74	96	9,320	98.1	
2 Have used, but not in last 30	90	2	67	1	3	4	160	1.7	I
3 1 - 2 days	6	0	1	0	0	0	7	0.1	1
4 3 - 5 days	0	0	2	0	0	0	2	0.0	
5 6 - 9 days	3	0	2	0	0	0	5	0.1	I
6 10 - 19 days	1	0	2	0	0	0	4	0.0	
7 20 - 29 days	0	0	1	0	0	0	1	0.0	
8 Used daily	3	0	0	0	0	0	3	0.0	
Valid responses =	3809	40	5592	59	77	1	9,502	99.3	

American College Health Association					
1362 Mellon Road, Suite 180	November 7, 2014				
Hanover, MD 21076	FREQUENCY REPORT				
(410) 859-1500	Number of Surveys (n) =	9570	P & W	Surveys	
www.acha.org					

Pct. 98	Female Freq.	Pct.	Unknow		Total		
	•	Pct.	Erea	_			
98			Freq.	Pct.	Freq.	Pct.	
	5524	99	76	99	9,367	98.5	
2	63	1	1	1	123	1.3	1
0	2	0	0	0	8	0.1	1
0	3	0	0	0	5	0.1	I
0	0	0	0	0	0	0.0	
0	0	0	0	0	1	0.0	
0	0	0	0	0	0	0.0	
0	0	0	0	0	1	0.0	
40	5592	59	77	1	9,505	99.3	
	0 40	0 0 40 5592	0 0 0 40 5592 59	0 0 0 0 40 5592 59 77	0 0 0 0 0	0 0 0 0 0 1 40 5592 59 77 1 9,505	0 0 0 0 0 0 1 0.0 40 5592 59 77 1 9,505 99.3

Invalid responses include no response or multiple responses.

8B6. Within the last thirty days,		any days	•		IDMA (Ecst				
	Male		Female	•	Unkno	wn	Total		
	Freq.	Pct.	Freq.	Pct.	Freq.	Pct.	Freq.	Pct.	
1 Never used	3542	93	5245	94	74	95	8,879	93.5	
2 Have used, but not in last 30	247	7	325	6	3	4	580	6.1 🗖	
3 1 - 2 days	13	0	7	0	0	0	20	0.2	
4 3 - 5 days	2	0	7	0	0	0	9	0.1 I	
5 6 - 9 days	1	0	1	0	0	0	2	0.0	
6 10 - 19 days	0	0	0	0	0	0	0	0.0	
7 20 - 29 days	1	0	1	0	0	0	3	0.0	
8 Used daily	2	0	0	0	1	1	3	0.0	
Valid responses =	3808	40	5586	59	78	1	9,496	99.2	
Involid roopopoo inclu	da na raan		معمعه مامانات						

Invalid responses include no response or multiple responses.

8B7. Within the last thirty days,	on how ma	any days	did you use:	c)ther club d	rugs (GHB	, Ketamine, F	(Rohypnol	?
	Male	Male Female			Unknown To				
	Freq.	Pct.	Freq.	Pct.	Freq.	Pct.	Freq.	Pct.	
1 Never used	3726	98	5525	99	75	97	9,347	98.3	
2 Have used, but not in last 30	78	2	63	1	2	3	146	1.5	1
3 1 - 2 days	5	0	0	0	0	0	5	0.1	I
4 3 - 5 days	1	0	2	0	0	0	3	0.0	
5 6 - 9 days	0	0	1	0	0	0	1	0.0	
6 10 - 19 days	1	0	0	0	0	0	1	0.0	
7 20 - 29 days	0	0	0	0	0	0	0	0.0	
8 Used daily	1	0	0	0	0	0	1	0.0	
Valid responses =	3812	40	5591	59	77	1	9,504	99.3	

Invalid responses include no response or multiple responses.

8B8. Within the last thirty days,	on how ma	any days	did you use	e: 0	ther illegal	drugs?			
	Male		Female		Unknown		Total		
	Freq.	Pct.	Freq.	Pct.	Freq.	Pct.	Freq.	Pct.	
1 Never used	3598	95	5362	96	71	93	9,050	95.7	
2 Have used, but not in last 30	184	5	192	3	4	5	384	4.1	
3 1 - 2 days	3	0	5	0	0	0	8	0.1	I
4 3 - 5 days	2	0	4	0	1	1	7	0.1	1
5 6 - 9 days	1	0	0	0	0	0	1	0.0	
6 10 - 19 days	1	0	3	0	0	0	4	0.0	
7 20 - 29 days	0	0	0	0	0	0	0	0.0	
8 Used daily	3	0	1	0	0	0	5	0.1	1
Valid responses =	3792	40	5567	59	76	1	9,459	98.8	
Invalid responses inclu	da na rasni	oneo or m	ultinla respo	neae					

American College Health Association 1362 Mellon Road, Suite 180	November 7, 2014			
Hanover, MD 21076	FREQUENCY REPORT			
(410) 859-1500	Number of Surveys (n) =	9570	P & W	Surveys
<u>www.acha.org</u>				

9A1. Within the last thirty days, how often do you think the typical student at your school used:

Cigarettes?								
-	Male		Female	•	Unkno	wn	Total	
	Freq.	Pct.	Freq.	Pct.	Freq.	Pct.	Freq.	Pct.
1 Never used	538	14	566	10	11	14	1,118	12.0
2 Have used, but not in last 30	855	23	1157	21	12	16	2,034	21.9
3 1 - 2 days	612	16	868	16	17	22	1,498	16.1
4 3 - 5 days	580	16	690	13	8	10	1,279	13.8
5 6 - 9 days	422	11	738	14	6	8	1,169	12.6
6 10 - 19 days	367	10	705	13	11	14	1,088	11.7
7 20 - 29 days	92	3	172	3	3	4	268	2.9 🗖
8 Used daily	272	7	561	10	9	12	842	9.1
Valid responses =	3738	40	5457	59	77	1	9,296	97.1
Invalid responses inclu	ido no roco	onco or m	ultiple reco	neoe				

Invalid responses include no response or multiple responses.

9A2. Within the last thirty days, how often do you think the typical student at your school used:

Tobacco from a water pipe (hookah)?

	Male		Female		Unknown		Total		
	Freq.	Pct.	Freq.	Pct.	Freq.	Pct.	Freq.	Pct.	
1 Never used	850	23	932	17	16	21	1,805	19.5	I .
2 Have used, but not in last 30	1032	28	1492	28	18	23	2,551	27.6	
3 1 - 2 days	878	24	1271	24	18	23	2,169	23.5	
4 3 - 5 days	395	11	690	13	11	14	1,098	11.9	
5 6 - 9 days	276	7	504	9	3	4	785	8.5	
6 10 - 19 days	163	4	321	6	6	8	491	5.3 💻	
7 20 - 29 days	55	2	100	2	1	1	156	1.7 🗖	
8 Used daily	80	2	108	2	4	5	192	2.1 🗖	
Valid responses =	3729	40	5418	59	77	1	9,247	96.6	
Invalid recogness inclu	do no roch	onco or m	ultiple record	20000					

Invalid responses include no response or multiple responses.

9A3. Within the last thirty days, how often do you think the typical student at your school used:

Cigars, little cigars, clove cigarettes? Unknown Total Male Female Pct. Freq. Pct. Freq. Pct. Freq. Pct. Freq. 1 Never used 929 25 22 18 24 1187 2,140 23.2 2 Have used, but not in last 30 1117 30 1663 31 24 32 2,813 30.5 🗖 31-2 days 809 22 1102 20 12 16 1,927 20.9 43-5 days 397 10 13 11 604 11 1,012 11.0 56-9 days 214 6 386 7 4 5 607 6.6 🗖 3.9 🗖 6 10 - 19 days 123 3 231 4 5 7 360 7 20 - 29 days 42 95 2 0 0 137 1.5 🗖 1 2.5 🗖 8 Used daily 94 3 136 3 3 4 233 Valid responses = 3725 40 5404 59 76 1 9 229 96.4

Invalid responses include no response or multiple responses.

9A4. Within the last thirty days, how often do you think the typical student at your school used:

Smokeless tobacco?								
	Male	Male		Female		Unknown		
	Freq.	Pct.	Freq.	Pct.	Freq.	Pct.	Freq.	Pct.
1 Never used	1244	34	1602	30	20	27	2,877	31.3
2 Have used, but not in last 30	857	23	1238	23	20	27	2,120	23.1
3 1 - 2 days	615	17	914	17	12	16	1,544	16.8
4 3 - 5 days	365	10	512	10	8	11	888	9.7
5 6 - 9 days	258	7	393	7	6	8	659	7.2 💻
6 10 - 19 days	189	5	359	7	4	5	552	6.0 💻
7 20 - 29 days	63	2	144	3	1	1	208	2.3 🗖
8 Used daily	108	3	235	4	3	4	346	3.8 🗖
Valid responses =	3699	40	5397	59	74	1	9,194	96.1

American College Health Association					
1362 Mellon Road, Suite 180	November 7, 2014				
Hanover, MD 21076	FREQUENCY REPORT				
(410) 859-1500	Number of Surveys (n) =	9570	P & W	Surveys	
www.acha.org					

9A5. Within the last thirty days, how often do you think the typical student at your school used:

Alconol (beer, wine, I	iquor)?								
	Male		Female)	Unkno	wn	Total		
	Freq.	Pct.	Freq.	Pct.	Freq.	Pct.	Freq.	Pct.	
1 Never used	209	6	195	4	9	12	414	4.5	
2 Have used, but not in last 30	96	3	84	2	3	4	184	2.0	
3 1 - 2 days	252	7	320	6	3	4	576	6.2	
4 3 - 5 days	448	12	510	9	8	11	968	10.5	
5 6 - 9 days	857	23	1056	20	13	17	1,931	20.9	
6 10 - 19 days	1090	29	1878	35	22	29	2,996	32.4	
7 20 - 29 days	464	12	829	15	8	11	1,305	14.1	
8 Used daily	319	9	547	10	9	12	879	9.5	
Valid responses =	3735	40	5419	59	75	1	9,253	96.7	
Invalid responses inclu	ido no roch	onco or m	ultiple record	neoe					

Invalid responses include no response or multiple responses.

9A6. Within the last thirty days, how often do you think the typical student at your school used: Marijuana (not weed hashish hash oil)?

manjuana (por, weeu,	1145111511, 1	10011/1							
	Male		Female)	Unkno	wn	Total		
	Freq.	Pct.	Freq.	Pct.	Freq.	Pct.	Freq.	Pct.	
1 Never used	665	18	592	11	15	20	1,273	13.8	
2 Have used, but not in last 30	625	17	750	14	11	15	1,389	15.1	
3 1 - 2 days	711	19	942	17	7	10	1,664	18.0	
4 3 - 5 days	585	16	799	15	10	14	1,396	15.1	
5 6 - 9 days	477	13	932	17	16	22	1,432	15.5	
6 10 - 19 days	417	11	845	16	9	12	1,275	13.8	
7 20 - 29 days	128	3	307	6	4	5	440	4.8	
8 Used daily	116	3	233	4	2	3	353	3.8	
Valid responses =	3724	40	5400	59	74	1	9,222	96.4	
Invalid responses inclu	do no roch	onco or m	ultiple record	0000					

Invalid responses include no response or multiple responses.

9A7. Within the last thirty days, how often do you think the typical student at your school used:

Cocaine (crack, rock,	freebase)	?							
	Male		Female		Unknown		Total		
	Freq.	Pct.	Freq.	Pct.	Freq.	Pct.	Freq.	Pct.	
1 Never used	2099	57	2679	49	38	51	4,829	52.3	
2 Have used, but not in last 30	814	22	1352	25	15	20	2,187	23.7	
3 1 - 2 days	469	13	747	14	10	13	1,230	13.3 💻	
4 3 - 5 days	143	4	324	6	6	8	473	5.1 🗖	
5 6 - 9 days	95	3	159	3	2	3	257	2.8 🗖	
6 10 - 19 days	44	1	95	2	2	3	141	1.5	
7 20 - 29 days	28	1	40	1	1	1	69	0.7	
8 Used daily	22	1	22	0	1	1	45	0.5	
Valid responses =	3714	40	5418	59	75	1	9,231	96.5	

Invalid responses include no response or multiple responses.

9A8. Within the last thirty days, how often do you think the typical student at your school used: Methamphetamine (crystal meth_ice_crank)?

Methamphetamine (cr	ystai metr	i, ice, cra	NK)?						
	Male		Female	•	Unknow	wn	Total		
	Freq.	Pct.	Freq.	Pct.	Freq.	Pct.	Freq.	Pct.	
1 Never used	2466	66	3300	61	47	64	5,826	63.0	
2 Have used, but not in last 30	659	18	1097	20	10	14	1,772	19.2	
3 1 - 2 days	344	9	564	10	9	12	921	10.0	
4 3 - 5 days	129	4	232	4	4	5	365	3.9	
5 6 - 9 days	47	1	115	2	0	0	162	1.8	0
6 10 - 19 days	34	1	61	1	1	1	96	1.0	1
7 20 - 29 days	22	1	34	1	1	1	57	0.6	I
8 Used daily	20	1	20	0	2	3	43	0.5	I
Valid responses =	3721	40	5423	59	74	1	9,242	96.6	

American College Health Association					
1362 Mellon Road, Suite 180	November 7, 2014				
Hanover, MD 21076	FREQUENCY REPORT				
(410) 859-1500	Number of Surveys (n) =	9570	P & W	Surveys	
www.acha.org					

9A9. Within the last thirty days, how often do you think the typical student at your school used: mine (diet nille hen Other amphat

Other amphetamine (aiet pills, t	pennies)?							
	Male		Female)	Unkno	wn	Total		
	Freq.	Pct.	Freq.	Pct.	Freq.	Pct.	Freq.	Pct.	
1 Never used	2071	56	2464	46	32	44	4,578	49.7	
2 Have used, but not in last 30	760	21	1231	23	16	22	2,012	21.9	
3 1 - 2 days	416	11	690	13	11	15	1,124	12.2	
4 3 - 5 days	194	5	363	7	3	4	560	6.1	
5 6 - 9 days	120	3	277	5	5	7	402	4.4	
6 10 - 19 days	76	2	214	4	1	1	292	3.2	1
7 20 - 29 days	35	1	88	2	4	6	127	1.4	
8 Used daily	33	1	79	2	1	1	113	1.2	
Valid responses =	3705	40	5406	59	73	1	9,208	96.2	
Involid responses inclu	da na raan	onoo or m	ultiple reeps						

Invalid responses include no response or multiple responses.

9B1. Within the last thirty days, how often do you think the typical student at your school used:

Sedatives (downers	s, ludes)?
--------------------	------------

	Male		Female		Unknown		Total		
	Freq.	Pct.	Freq.	Pct.	Freq.	Pct.	Freq.	Pct.	
1 Never used	2005	54	2446	45	30	41	4,492	48.7	
2 Have used, but not in last 30	822	22	1269	23	16	22	2,114	22.9	
3 1 - 2 days	471	13	857	16	15	21	1,347	14.6	
4 3 - 5 days	202	5	363	7	4	6	571	6.2	
5 6 - 9 days	112	3	251	5	5	7	368	4.0	
6 10 - 19 days	49	1	136	3	1	1	186	2.0	0
7 20 - 29 days	27	1	70	1	1	1	98	1.1	0
8 Used daily	26	1	30	1	1	1	57	0.6	I
Valid responses =	3714	40	5422	59	73	1	9,233	96.5	
Invalid responses inclue	de no respo	onse or m	ultiple respo	onses.					

9B2. Within the last thirty days, how often do you think the typical student at your school used:

Hallucinogens (LSD, F	PCP)?								
	Male		Female)	Unkno	wn	Total		
	Freq.	Pct.	Freq.	Pct.	Freq.	Pct.	Freq.	Pct.	
1 Never used	2118	57	2780	51	39	53	4,945	53.6	
2 Have used, but not in last 30	877	24	1399	26	17	23	2,303	25.0	
3 1 - 2 days	436	12	734	14	8	11	1,181	12.8	
4 3 - 5 days	141	4	228	4	1	1	372	4.0	
5 6 - 9 days	57	2	156	3	4	6	217	2.4	
6 10 - 19 days	40	1	64	1	1	1	105	1.1	0
7 20 - 29 days	25	1	41	1	2	3	68	0.7	I
8 Used daily	16	0	15	0	1	1	32	0.3	I
Valid responses =	3710	40	5417	59	73	1	9,223	96.4	
بالمعادمة معمولها المالي والمتعادية			ممممه مامانان						

Invalid responses include no response or multiple responses.

9B3. Within the last thirty days, how often do you think the typical student at your school used:

Anabolic steroids (Te	stosterone	e)?					
	Male		Female	•	Unkno	wn	Total
	Freq.	Pct.	Freq.	Pct.	Freq.	Pct.	Freq.
1 Never used	2326	63	3047	56	47	64	5,433
2 Have used, but not in last 30	650	18	1026	19	10	14	1,692
3 1 - 2 days	354	10	638	12	6	8	1,001
4 3 - 5 days	168	5	263	5	2	3	433

Pct.	
59.0	
18.4	
10.9	
4.7	
3.4	
2.0	0
1.0	1
0.6	I
96.2	

Valid responses = Invalid responses include no response or multiple responses.

56-9 days

6 10 - 19 days

7 20 - 29 days

8 Used daily

9,203

American College Health Association					
1362 Mellon Road, Suite 180	November 7, 2014				
Hanover, MD 21076	FREQUENCY REPORT				
(410) 859-1500	Number of Surveys (n) =	9570	P & W	Surveys	
www.acha.org					

9B4. Within the last thirty days, how often do you think the typical student at your school used:

Opiates (heroine, sma	ack)?								
	Male		Female	•	Unkno	wn	Total		
	Freq.	Pct.	Freq.	Pct.	Freq.	Pct.	Freq.	Pct.	
1 Never used	2513	68	3418	63	48	66	5,993	65.1	
2 Have used, but not in last 30	629	17	1018	19	8	11	1,660	18.0	
3 1 - 2 days	329	9	580	11	11	15	922	10.0 🗖	
4 3 - 5 days	117	3	183	3	1	1	304	3.3 🗖	
5 6 - 9 days	47	1	108	2	2	3	157	1.7	
6 10 - 19 days	30	1	49	1	1	1	80	0.9	
7 20 - 29 days	21	1	32	1	1	1	54	0.6	
8 Used daily	16	0	17	0	1	1	34	0.4 I	
Valid responses =	3702	40	5405	59	73	1	9,204	96.2	
			It is the second second						

Invalid responses include no response or multiple responses.

9B5. Within the last thirty days, how often do you think the typical student at your school used:

initialatits (glue, solve	ms, yas):								
	Male		Female)	Unkno	wn	Total		
	Freq.	Pct.	Freq.	Pct.	Freq.	Pct.	Freq.	Pct.	
1 Never used	2474	67	3294	61	49	68	5,833	63.3	
2 Have used, but not in last 30	695	19	1136	21	11	15	1,847	20.1	
3 1 - 2 days	328	9	579	11	8	11	918	10.0	
4 3 - 5 days	101	3	186	3	0	0	287	3.1	
5 6 - 9 days	41	1	111	2	2	3	154	1.7	0
6 10 - 19 days	35	1	46	1	0	0	81	0.9	1
7 20 - 29 days	15	0	38	1	1	1	54	0.6	I
8 Used daily	18	1	17	0	1	1	36	0.4	I
Valid responses =	3707	40	5407	59	72	1	9,210	96.2	
Invalid responses inclu	do no rosni	onco or m	ultiplo rospo	neoe					

Invalid responses include no response or multiple responses.

9B6. Within the last thirty days, how often do you think the typical student at your school used:

MDMA (Ecstasy)?									
	Male	Female		•	Unkno	wn	Total		
	Freq.	Pct.	Freq.	Pct.	Freq.	Pct.	Freq.	Pct.	
1 Never used	1952	53	2459	46	38	53	4,457	48.4	
2 Have used, but not in last 30	885	24	1411	26	12	17	2,313	25.1	
3 1 - 2 days	461	12	829	15	13	18	1,311	14.2	
4 3 - 5 days	206	6	323	6	1	1	531	5.8	
5 6 - 9 days	91	3	223	4	3	4	317	3.4	
6 10 - 19 days	63	2	92	2	2	3	158	1.7	0
7 20 - 29 days	29	1	48	1	1	1	78	0.8	D
8 Used daily	19	1	15	0	2	3	36	0.4	I
Valid responses =	3706	40	5400	59	72	1	9,201	96.1	

Invalid responses include no response or multiple responses.

9B7. Within the last thirty days, how often do you think the typical student at your school used: Other club drugs (GHB, Ketamine, Rohypnol)?

Pct.	Female	•	Unkno	wn	Total		
Pct	_				Total		
1 01.	Freq.	Pct.	Freq.	Pct.	Freq.	Pct.	
61	3032	56	45	63	5,353	58.1	
20	1145	21	9	13	1,903	20.7	
11	661	12	11	15	1,065	11.6	
4	270	5	2	3	420	4.6	
2	172	3	2	3	252	2.7	
1	70	1	1	1	113	1.2	0
1	43	1	1	1	68	0.7	1
1	16	0	1	1	39	0.4	I .
40	5409	59	72	1	9,213	96.3	
	20 11 4 2 1 1 1	20 1145 11 661 4 270 2 172 1 70 1 43 1 16	$\begin{array}{cccccccccccccccccccccccccccccccccccc$	$\begin{array}{cccccccccccccccccccccccccccccccccccc$	$\begin{array}{cccccccccccccccccccccccccccccccccccc$	$\begin{array}{c ccccccccccccccccccccccccccccccccccc$	$\begin{array}{c ccccccccccccccccccccccccccccccccccc$

American College Health Association 1362 Mellon Road, Suite 180	November 7, 2014			
Hanover, MD 21076	FREQUENCY REPORT			
(410) 859-1500	Number of Surveys (n) =	9570	P & W	Surveys
www.acha.org				

9B8. Within the last thirty days, how often do you think the typical student at your school used: Other illegal drugs?

Other megal drugs?								
	Male		Female)	Unkno	wn	Total	
	Freq.	Pct.	Freq.	Pct.	Freq.	Pct.	Freq.	Pct.
1 Never used	2102	57	2759	51	34	50	4,905	53.7
2 Have used, but not in last 30	827	23	1317	25	15	22	2,168	23.7
3 1 - 2 days	394	11	734	14	10	15	1,142	12.5 🔲
4 3 - 5 days	163	4	242	5	2	3	408	4.5 🗖
5 6 - 9 days	80	2	169	3	3	4	252	2.8 🗖
6 10 - 19 days	48	1	80	2	2	3	130	1.4 0
7 20 - 29 days	26	1	48	1	1	2	75	0.8
8 Used daily	32	1	27	1	1	2	60	0.7
Valid responses =	3672	40	5376	59	68	1	9,140	95.5
· · · · · ·								

Invalid responses include no response or multiple responses.

10. The last time you "partied"/socialized, how many alcoholic drinks did you have?

	Male		Female	•	Unkno	wn	Total	
Drinks	Freq.	Pct.	Freq.	Pct.	Freq.	Pct.	Freq.	Pct.
0	882	23	1030	19	26	36	1,942	20.5
1-2	1016	27	2125	38	23	32	3,174	33.5
3-4	918	24	1517	27	14	19	2,455	25.9
5-6	521	14	619	11	4	6	1,145	12.1
7-8	201	5	181	3	1	1	384	4.1 🗖
9-10	161	4	52	1	5	7	218	2.3 🗖
11-12	48	1	18	0	0	0	66	0.7
13-14	18	1	1	0	0	0	19	0.2
15-16	29	1	7	0	0	0	37	0.4
GE 17	23	1	6	0	0	0	30	0.3
Valid responses=	3817	40	5556	59	73	1	9,470	99.0

Invalid responses include no response or multiple responses.

	Mean	Median	Std Dev	Min	Max
Male	3.31	3.00	3.96	0	80
Female	2.55	2.00	2.3	0	48
Overall	2.85	2.00	3.11	0	80

11. The last time you "partied"/socialized, how many hours did you drink alcohol?

	Male		Female		Unkno	wn	Total	
Hours	Freq.	Pct.	Freq.	Pct.	Freq.	Pct.	Freq.	Pct.
0	889	24	1047	19	26	36	1,967	20.9
1-2	766	20	1063	19	16	22	1,846	19.6
3-4	1214	32	1933	35	13	18	3,173	33.7
5-6	738	20	1217	22	15	21	1,975	21.0
7-8	121	3	226	4	3	4	350	3.7 🗖
9-10	31	1	33	1	0	0	64	0.7
11-12	20	1	20	0	0	0	40	0.4
13-14	3	0	0	0	0	0	3	0.0
15-16	0	0	0	0	0	0	0	0.0
GE 17	2	0	2	0	0	0	4	0.0
Valid responses =	3784	40	5541	59	73	1	9,422	98.5

	Mean	Median	Std Dev	Min	Max
Male	2.91	3.00	2.42	0	36
Female	3.15	3.00	2.38	0	48
Overall	3.05	3.00	2.4	0	48

American College Health Association				
1362 Mellon Road, Suite 180	November 7, 2014			
Hanover, MD 21076	FREQUENCY REPORT			
(410) 859-1500	Number of Surveys (n) =	9570	P & W	Surveys
www.acha.org				

12. How many drinks of alcohol do you think the typical student at your school had the last time he/she "partied"/socialized?

	Male		Female)	Unkno	wn	Total		
Drinks	Freq.	Pct.	Freq.	Pct.	Freq.	Pct.	Freq.	Pct.	
0	221	6	195	4	6	8	423	4.5	
1-2	561	15	558	10	5	7	1,126	12.1	
3-4	1257	34	2081	38	29	40	3,375	36.2	
5-6	1112	30	1902	35	20	27	3,045	32.6	
7-8	355	10	461	8	4	6	820	8.8	
9-10	177	5	219	4	8	11	405	4.3 🗖	
11-12	35	1	36	1	0	0	71	0.8 🛛	
13-14	1	0	3	0	0	0	4	0.0	
15-16	17	1	11	0	0	0	28	0.3	
GE 17	16	0	14	0	1	1	32	0.3	
Valid responses=	3752	40	5480	59	73	1	9,329	97.5	
1 12 1			1.1.1						

Invalid responses include no response or multiple responses.

	Mean	Median	Std Dev	Min	Max
Male	4.60	4.00	3.66	0	80
Female	4.65	4.00	3.01	0	96
Overall	4.63	4.00	3.29	0	96

13. Over the last two weeks, how many times have you had five or more drinks of alcohol at a sitting?

	Male		Female	•	Unkno	wn	Total	
	Freq.	Pct.	Freq.	Pct.	Freq.	Pct.	Freq.	Pct.
1 N/A, Don't drink	745	20	786	14	22	29	1,555	16.3 🔲
2 None	1868	49	3641	65	41	53	5,566	58.5
3 1 time	583	15	718	13	8	10	1,312	13.8 🔲
4 2 times	316	8	271	5	3	4	591	6.2 🗖
5 3 times	113	3	85	2	2	3	201	2.1 🛛
6 4 times	92	2	57	1	1	1	150	1.6 🛛
7 5 times	40	1	29	1	0	0	69	0.7
8 6 times	23	1	8	0	0	0	31	0.3
9 7 times	14	0	0	0	0	0	14	0.1 I
10 8 times	6	0	0	0	0	0	6	0.1
11 9 times	3	0	1	0	0	0	4	0.0
12 10 or more times	10	0	6	0	0	0	17	0.2
Valid responses=	3813	40	5602	59	77	1	9,516	99.4

Invalid responses include no response or multiple responses.

14A. Within the last thirty days, did you:		Dr	ive after dri	inking an	y alcohol a			
	Male		Female		Unkno	wn	Total	
	Freq.	Pct.	Freq.	Pct.	Freq.	Pct.	Freq.	Pct.
1 Not applicable/Don't drive	629	17	753	14	13	17	1,396	14.7
2 Not applicable/Don't drink	638	17	686	12	18	23	1,345	14.2
3 No	1486	39	2703	48	32	42	4,231	44.5
4 Yes	1056	28	1450	26	14	18	2,530	26.6
Valid responses =	3809	40	5592	59	77	1	9,502	99.3

Invalid responses include no response or multiple responses.

14B. Within the last thirty days, did you:		Dr	ive after ha	ving 5 or	more drinl			
	Male		Female		Unkno	wn	Total	
	Freq.	Pct.	Freq.	Pct.	Freq.	Pct.	Freq.	Pct.
1 Not applicable/Don't drive	631	17	773	14	14	18	1,419	15.0 💻
2 Not applicable/Don't drink	649	17	701	13	20	26	1,373	14.5 💶
3 No	2441	64	4027	72	41	54	6,528	69.0
4 Yes	80	2	64	1	1	1	146	1.5 🛛
Valid responses =	3801	40	5565	59	76	1	9,466	98.9
المعار ممموهم المالي المراجع المراجع	-		مممعه مامالات					

American College Health Association1362 Mellon Road, Suite 180November 7, 2014Hanover, MD 21076FREQUENCY REPORT(410) 859-1500Number of Surveys (n) = 9570 P & W Surveyswww.acha.orgSurveys

15A. During the last 12 months, when you "partied"/socialized, how often did you:

Alternate non-alcoho	lic with alc	oholic be	verages?					
	Male		Female	•	Unkno	wn	Total	
	Freq.	Pct.	Freq.	Pct.	Freq.	Pct.	Freq.	Pct.
1 Not applicable/Don't drink	807	21	837	15	25	33	1,673	17.7
2 Never	584	15	547	10	9	12	1,144	12.1
3 Rarely	563	15	618	11	5	7	1,191	12.6
4 Sometimes	936	25	1417	25	13	17	2,371	25.0
5 Most of the time	650	17	1395	25	10	13	2,057	21.7
6 Always	255	7	770	14	13	17	1,042	11.0
Valid responses=	3795	40	5584	59	75	1	9,478	99.0
Invalid responses inclu	ido no roch	onco or m	ultiple record	neoe				

Invalid responses include no response or multiple responses.

15B. During the last 12 months, when you "partied"/socialized, how often did you:

Avoid drinking game	s?	•		•				
	Male		Female)	Unkno	wn	Total	
	Freq.	Pct.	Freq.	Pct.	Freq.	Pct.	Freq.	Pct.
1 Not applicable/Don't drink	815	22	853	15	23	32	1,695	17.9
2 Never	445	12	425	8	8	11	881	9.3
3 Rarely	414	11	560	10	3	4	980	10.4
4 Sometimes	528	14	901	16	10	14	1,444	15.3
5 Most of the time	677	18	1124	20	14	19	1,815	19.2
6 Always	910	24	1712	31	15	21	2,646	28.0
Valid responses=	3789	40	5575	59	73	1	9,461	98.9

Invalid responses include no response or multiple responses.

15C. During the last 12 months, when you "partied"/socialized, how often did you:

Choose not to drink	alcohol?							
	Male		Female	•	Unkno	wn	Total	
	Freq.	Pct.	Freq.	Pct.	Freq.	Pct.	Freq.	Pct.
1 Not applicable/Don't drink	746	20	734	13	23	31	1,507	15.9
2 Never	446	12	338	6	8	11	798	8.4
3 Rarely	854	23	1081	19	5	7	1,944	20.6
4 Sometimes	1214	32	2322	42	28	38	3,569	37.7
5 Most of the time	415	11	878	16	6	8	1,303	13.8
6 Always	108	3	221	4	4	5	334	3.5 🗖
Valid responses=	3783	40	5574	59	74	1	9,455	98.8

Invalid responses include no response or multiple responses.

15D. During the last 12 months, when you "partied"/socialized, how often did you: Determine, in advance, not to exceed a set number of drinks?

Determine, in davan	o_{c} , not to c_{c}		ct number v	or arming	•			
	Male		Female	Female		Unknown		
	Freq.	Pct.	Freq.	Pct.	Freq.	Pct.	Freq.	Pct.
1 Not applicable/Don't drink	802	21	841	15	25	33	1,672	17.7
2 Never	701	19	760	14	11	15	1,476	15.6
3 Rarely	470	12	640	12	10	13	1,123	11.9
4 Sometimes	682	18	1196	21	8	11	1,889	20.0
5 Most of the time	617	16	1097	20	8	11	1,728	18.3
6 Always	508	13	1043	19	13	17	1,568	16.6
Valid responses=	3780	40	5577	59	75	1	9,456	98.8
· · · · · · · · · · · · · · · · · · ·								

American College Health Association					
1362 Mellon Road, Suite 180	November 7, 2014				
Hanover, MD 21076	FREQUENCY REPORT				
(410) 859-1500	Number of Surveys (n) =	9570	P & W	Surveys	
www.acha.org					

15E. During the last 12 months, when you "partied"/socialized, how often did you:

Eat before and/or du	ring drinkir	ng?						
	Male		Female		Unknown		Total	
	Freq.	Pct.	Freq.	Pct.	Freq.	Pct.	Freq.	Pct.
1 Not applicable/Don't drink	787	21	813	15	24	32	1,628	17.2
2 Never	75	2	47	1	0	0	123	1.3 🛛
3 Rarely	55	2	64	1	1	1	121	1.3 🛛
4 Sometimes	482	13	496	9	3	4	983	10.4
5 Most of the time	1482	39	2211	40	19	26	3,722	39.3
6 Always	910	24	1943	35	27	37	2,886	30.5
Valid responses=	3791	40	5574	59	74	1	9,463	98.9
Invalid recogness incl	udo no roch	onco or m	ultiple record	0000				

Invalid responses include no response or multiple responses.

15F. During the last 12 months, when you "partied"/socialized, how often did you:

Have a friend let you know when you've had enough?

-	Male	-	Female		Unknown		Total	
	Freq.	Pct.	Freq.	Pct.	Freq.	Pct.	Freq.	Pct.
1 Not applicable/Don't drink	852	23	901	16	23	32	1,780	18.8
2 Never	1340	35	1722	31	22	30	3,091	32.7
3 Rarely	571	15	797	14	5	7	1,377	14.6
4 Sometimes	394	10	685	12	5	7	1,089	11.5
5 Most of the time	313	8	600	11	5	7	920	9.7
6 Always	316	8	868	16	13	18	1,199	12.7
Valid responses=	3786	40	5573	59	73	1	9,456	98.8

Invalid responses include no response or multiple responses.

15G. During the last 12 months, when you "partied"/socialized, how often did you:

Keep track of how many drinks you were having?

	Male		Female	•	Unkno	wn	Total	
	Freq.	Pct.	Freq.	Pct.	Freq.	Pct.	Freq.	Pct.
1 Not applicable/Don't drink	796	21	833	15	25	33	1,658	17.5
2 Never	312	8	234	4	5	7	553	5.8 📼
3 Rarely	284	8	262	5	5	7	551	5.8 🗖
4 Sometimes	435	12	547	10	8	11	993	10.5 🔲
5 Most of the time	762	20	1245	22	6	8	2,019	21.4
6 Always	1200	32	2448	44	26	35	3,682	38.9
Valid responses=	3789	40	5569	59	75	1	9,456	98.8

Invalid responses include no response or multiple responses.

15H. During the last 12 months, when you "partied"/socialized, how often did you:

Pace your drinks to 1 or fewer per hour?

-	Male		Female	Female		Unknown		
	Freq.	Pct.	Freq.	Pct.	Freq.	Pct.	Freq.	Pct.
1 Not applicable/Don't drink	808	21	847	15	25	33	1,684	17.8
2 Never	581	15	475	9	11	15	1,071	11.3
3 Rarely	568	15	565	10	5	7	1,140	12.1
4 Sometimes	849	22	1195	21	8	11	2,059	21.8
5 Most of the time	637	17	1381	25	10	13	2,032	21.5
6 Always	345	9	1110	20	16	21	1,474	15.6
Valid responses=	3788	40	5573	59	75	1	9,460	98.9

American College Health Association					
1362 Mellon Road, Suite 180	November 7, 2014				
Hanover, MD 21076	FREQUENCY REPORT				
(410) 859-1500	Number of Surveys (n) =	9570	P & W	Surveys	
www.acha.org					

15I. During the last 12 months, when you "partied"/socialized, how often did you:

Stay with the same group of friends the entire time you were drinking?

Male		Female		Unknown		Total	
Freq.	Pct.	Freq.	Pct.	Freq.	Pct.	Freq.	Pct.
797	21	826	15	25	33	1,652	17.5
106	3	53	1	1	1	161	1.7 🛛
81	2	30	1	0	0	111	1.2
302	8	245	4	5	7	554	5.9 💻
1331	35	1596	29	13	17	2,948	31.2
1167	31	2825	51	32	42	4,033	42.6
3784	40	5575	59	76	1	9,459	98.8
	Freq. 797 106 81 302 1331 1167	Freq. Pct. 797 21 106 3 81 2 302 8 1331 35 1167 31	Freq. Pct. Freq. 797 21 826 106 3 53 81 2 30 302 8 245 1331 35 1596 1167 31 2825	Freq.Pct.Freq.Pct.7972182615106353181230130282454133135159629116731282551	Freq.Pct.Freq.Pct.Freq.7972182615251063531181230103028245451331351596291311673128255132	Freq.Pct.Freq.Pct.Freq.Pct.7972182615253310635311181230100302824545713313515962913171167312825513242	Freq.Pct.Freq.Pct.Freq.Pct.Freq.797218261525331,65210635311116181230100111302824545755413313515962913172,94811673128255132424,033

Invalid responses include no response or multiple responses.

15J. During the last 12 months, when you "partied"/socialized, how often did you:

Stick with only one kind of alcohol when drinking? Male Female Unknown Total Freq. Pct. Freq. Pct. Freq. Pct. Freq. Pct. 1 Not applicable/Don't drink 802 21 828 15 25 33 1,659 175 2 Never 163 100 2 2.8 🗖 4 2 3 266 3 Rarely 8 325 6 5 316 4 647 6.8 🗖 4 Sometimes 958 1393 25 16 25 12 2,366 25.0 🗖 5 Most of the time 1192 31 2011 36 16 21 3,231 34.1 🗖 6 Always 360 10 918 17 17 22 1.297 13.7 🗖 Valid responses= 3791 40 5575 59 76 9,466 1 98.9

Invalid responses include no response or multiple responses.

15K. During the last 12 months, when you "partied"/socialized, how often did you:

Ū	Male		Female	Female		Unknown		
	Freq.	Pct.	Freq.	Pct.	Freq.	Pct.	Freq.	Pct.
1 Not applicable/Don't drink	883	23	920	17	29	39	1,837	19.5
2 Never	291	8	181	3	2	3	476	5.0 🗖
3 Rarely	187	5	159	3	2	3	348	3.7 🗖
4 Sometimes	411	11	435	8	1	1	849	9.0 🔲
5 Most of the time	617	16	948	17	11	15	1,579	16.7
6 Always	1386	37	2910	52	30	40	4,338	46.0
Valid responses=	3775	40	5553	59	75	1	9,427	98.5
1 12 1 1			112 1					

Invalid responses include no response or multiple responses.

16A. Within the last 12 months, have you experienced any of the following when drinking alcohol:

Did something y	ou later regretted?

3,	Male	Male		Female		Unknown		
	Freq.	Pct.	Freq.	Pct.	Freq.	Pct.	Freq.	Pct.
1 N/A, Don't drink	796	21	822	15	25	33	1,647	17.3 💶
2 No	2201	58	3522	63	41	55	5,778	60.8
3 Yes	812	21	1245	22	9	12	2,072	21.8
Valid responses =	3809	40	5589	59	75	1	9,497	99.2
Invalid responses includ	e no resp	onse or m	ultiple respo	onses.				

16B. Within the last 12 months, have you experienced any of the following when drinking alcohol:

Forgot where yo	u were or what	you did?						
	Male	Male		Female		Unknown		
	Freq.	Pct.	Freq.	Pct.	Freq.	Pct.	Freq.	Pct.
1 N/A, Don't drink	792	21	816	15	24	33	1,636	17.3
2 No	2416	64	3898	70	44	60	6,374	67.3
3 Yes	590	16	860	15	5	7	1,459	15.4
Valid responses =	3798	40	5574	59	73	1	9,469	98.9
Invalid recoonces	includo no roco	onco or m	ultiple reco	20000				

American College Health Association					
1362 Mellon Road, Suite 180	November 7, 2014				
Hanover, MD 21076	FREQUENCY REPORT				
(410) 859-1500	Number of Surveys (n) =	9570	P & W	Surveys	
www.acha.org					

16C. Within the last 12 months, have you experienced any of the following when drinking alcohol: Got in trouble with the police?

Got in trouble wit	in the police?							
	Male		Female	•	Unkno	wn	Total	
	Freq.	Pct.	Freq.	Pct.	Freq.	Pct.	Freq.	Pct.
1 N/A, Don't drink	793	21	820	15	24	33	1,641	17.3 💻
2 No	2971	78	4723	85	49	67	7,762	82.0
3 Yes	35	1	24	0	0	0	60	0.6
Valid responses =	3799	40	5567	59	73	1	9,463	98.9
Invalid responses	includo no rosp	onco or m	ultipla rospo	neoe				

Invalid responses include no response or multiple responses.

16D. Within the last 12 months, have you experienced any of the following when drinking alcohol:

Someone had sex v	with me witho	out my co	insent?					
	Male		Female	•	Unkno	wn	Total	
	Freq.	Pct.	Freq.	Pct.	Freq.	Pct.	Freq.	Pct.
1 N/A, Don't drink	793	21	821	15	24	32	1,642	17.3
2 No	2996	79	4718	85	50	68	7,783	82.1
3 Yes	16	0	38	1	0	0	55	0.6
Valid responses =	3805	40	5577	59	74	1	9,480	99.1
Invalid responses in	clude no resp	onse or m	ultiple respo	onses.				

16E. Within the last 12 months, have you experienced any of the following when drinking alcohol: Had sex with someone without their consent?

Thus Sex with Some	one without		Joint .					
	Male		Female	•	Unkno	wn	Total	
	Freq.	Pct.	Freq.	Pct.	Freq.	Pct.	Freq.	Pct.
1 N/A, Don't drink	792	21	822	15	25	34	1,643	17.3 💻
2 No	3003	79	4750	85	48	65	7,820	82.4
3 Yes	11	0	13	0	1	1	26	0.3
Valid responses =	3806	40	5585	59	74	1	9,489	99.2
Invalid responses in	clude no resp	onse or m	ultiple respo	onses.				

Pct. 17.3 70.8 11.9 99.2

16F. Within the last 12 months, have you experienced any of the following when drinking alcohol:

Had unprotected sex?

	•							
-	Male		Female	•	Unkno	wn	Total	
	Freq.	Pct.	Freq.	Pct.	Freq.	Pct.	Freq.	1
1 N/A, Don't drink	793	21	818	15	25	34	1,640	
2 No	2469	65	4194	75	41	56	6,717	
3 Yes	545	14	573	10	7	10	1,132	
Valid responses =	3807	40	5585	59	73	1	9,489	1
· · · · · · · · · · · · · · · · · · ·								

Invalid responses include no response or multiple responses.

16G. Within the last 12 months, have you experienced any of the following when drinking alcohol: Physically injured yourself?

Physically injured	a yoursell?							
	Male		Female)	Unkno	wn	Total	
	Freq.	Pct.	Freq.	Pct.	Freq.	Pct.	Freq.	Pct.
1 N/A, Don't drink	792	21	819	15	25	34	1,640	17.3 💻
2 No	2796	74	4468	80	47	64	7,329	77.3
3 Yes	218	6	292	5	2	3	514	5.4
Valid responses =	3806	40	5579	59	74	1	9,483	99.1 —
			1.1.1					

Invalid responses include no response or multiple responses.

16H. Within the last 12 months, have you experienced any of the following when drinking alcohol:

Physically injured a	another perso	on?						
	Male		Female	•	Unkno	wn	Total	
	Freq.	Pct.	Freq.	Pct.	Freq.	Pct.	Freq.	Pct.
1 N/A, Don't drink	794	21	816	15	25	33	1,639	17.3 💻
2 No	2977	78	4742	85	50	67	7,787	82.2
3 Yes	28	1	13	0	0	0	43	0.5
Valid responses =	3799	40	5571	59	75	1	9,469	98.9
Invalid responses in	aluda na raan	onoo or m	ultiple reeps					

American College Health Association					
1362 Mellon Road, Suite 180	November 7, 2014				
Hanover, MD 21076	FREQUENCY REPORT				
(410) 859-1500	Number of Surveys (n) =	9570	P & W	Surveys	
www.acha.org					

16I. Within the last 12 months, have you experienced any of the following when drinking alcohol: Seriously considered suicide?

Seriously consid	ered suicide?							
-	Male		Female)	Unkno	wn	Total	
	Freq.	Pct.	Freq.	Pct.	Freq.	Pct.	Freq.	Pct.
1 N/A, Don't drink	786	21	807	15	25	33	1,623	17.3 💻
2 No	2941	78	4675	85	48	64	7,682	81.7
3 Yes	49	1	44	1	2	3	96	1.0
Valid responses =	3776	40	5526	59	75	1	9,401	98.2
Invalid responses	include no resp	onco or m	ultiple record	neoe				

Invalid responses include no response or multiple responses.

17A. Within the last 30 days, what percent of students at your school used cigarettes? State your best estimate.

	Male		Female	•	Unkno	wn	Total	
Percent	Freq.	Pct.	Freq.	Pct.	Freq.	Pct.	Freq.	Pct.
0	101	3	107	2	2	3	210	2.3 🗖
1-10	1405	38	1449	27	21	30	2,880	31.0
11-20	975	26	1342	25	20	29	2,345	25.2
21-30	623	17	1150	21	12	17	1,790	19.3
31-40	292	8	535	10	4	6	833	9.0
41-50	192	5	473	9	5	7	670	7.2
51-60	67	2	167	3	1	1	236	2.5 🗖
61-70	51	1	102	2	2	3	156	1.7 🗖
71-80	28	1	100	2	3	4	133	1.4 🛛
81-90	7	0	25	1	0	0	32	0.3
91-99	2	0	6	0	0	0	8	0.1
Valid responses =	3743	40	5456	59	70	1	9,293	97.1
			1.1.1					

Invalid responses include no response or multiple responses.

	Mean	Median	Std Dev	Min	Max
Male	20.07	15.00	15.99	0	99
Female	25.26	20.00	18.07	0	99
Overall	23.16	20.00	17.47	0	99

17B. Within the last 30 days, what percent of students at your school used alcohol? State your best estimate.

	Male		Female	•	Unkno	wn	Total	
Percent	Freq.	Pct.	Freq.	Pct.	Freq.	Pct.	Freq.	Pct.
0	77	2	78	1	3	4	158	1.7 🗖
1-10	95	3	65	1	3	4	164	1.8 🗖
11-20	98	3	59	1	1	1	158	1.7 🗖
21-30	163	4	133	2	4	6	301	3.2 🗖
31-40	163	4	158	3	2	3	324	3.5 🗖
41-50	376	10	453	8	6	9	838	9.0
51-60	334	9	494	9	7	10	836	9.0
61-70	511	14	708	13	5	7	1,227	13.2
71-80	996	27	1667	31	19	27	2,686	28.9
81-90	699	19	1236	23	16	23	1,958	21.1
91-99	230	6	413	8	5	7	651	7.0
alid responses =	3742	40	5464	59	71	1	9,301	97.2
Invalid rosponso	e includo no roco	onco or m	ultiple record	neoe				

Invalid responses include no response or multiple responses.

Va

	Mean	Median	Std Dev	Min	Max
Male	66.50	75.00	23.58	0	99
Female	71.61	75.00	20.28	0	99
Overall	69.51	75.00	21.89	0	99

American College Health Association					
1362 Mellon Road, Suite 180	November 7, 2014				
Hanover, MD 21076	FREQUENCY REPORT				
(410) 859-1500	Number of Surveys (n) =	9570	P & W	Surveys	
www.acha.org					

17C. Within the last 30 days, what percent of students at your school used marijuana? State your best estimate.

	Male		Female	•	Unkno	wn	Total	
Percent	Freq.	Pct.	Freq.	Pct.	Freq.	Pct.	Freq.	Pct.
0	326	9	255	5	7	10	588	6.4
1-10	988	27	1076	20	17	24	2,085	22.5
11-20	672	18	829	15	11	16	1,518	16.4
21-30	573	15	908	17	12	17	1,496	16.2
31-40	401	11	695	13	3	4	1,103	11.9
41-50	353	10	790	15	13	18	1,158	12.5
51-60	152	4	322	6	3	4	477	5.2
61-70	112	3	209	4	3	4	326	3.5 🗖
71-80	103	3	251	5	1	1	358	3.9 🗖
81-90	22	1	84	2	0	0	106	1.1 🛛
91-99	14	0	17	0	1	1	32	0.3
Valid responses =	3716	40	5436	59	71	1	9,247	96.6
Invalid res	ponses include no resp	onse or m	nultiple respo	onses.				
	Mean	Median	S	td Dev		Min		Мах
Male	25.35	20.00		21.48		0		99

18A. Within the last 12 months, have you taken any of the following prescription drugs that were not prescribed to you: Antidepressants (e.g., Celexa, Lexapro, Prozac, Wellbutrin, Zoloft)?

	Male	Male		Female		Unknown			
	Freq.	Pct.	Freq.	Pct.	Freq.	Pct.	Freq.	Pct.	
1 No	3737	98	5366	96	72	97	9,197	96.9 🗖	
2 Yes	70	2	216	4	2	3	290	3.1 🛽	
Valid responses =	3807	40	5582	59	74	1	9,487	99.1	
	3807	-	5582	59	2 74	3 1			

22.62

22.42

0

0

99

99

Invalid responses include no response or multiple responses.

30.00

25.00

Female

Overall

32.18

29.40

18B. Within the last 12 months, have you taken any of the following prescription drugs that were not prescribed to you: Erectile dysfunction drugs (e.g., Viagra, Cialis, Levitra)?

Electric dystation	i ai ago (c.g.	, viugiu,						
	Male	Male		Female		Unknown		
	Freq.	Pct.	Freq.	Pct.	Freq.	Pct.	Freq.	Pct.
1 No	3761	99	5534	99	75	99	9,393	99.1
2 Yes	44	1	44	1	1	1	90	0.9
Valid responses =	3805	40	5578	59	76	1	9,483	99.1
Invalid recogness ina	ludo no roco	onco or m	ultiple reco	20000				

Invalid responses include no response or multiple responses.

18C. Within the last 12 months, have you taken any of the following prescription drugs that were not prescribed to you: Pain killers (e.g., OxyContin, Vicodin, Codeine)?

	Male	,	Female)	Unkno	wn	Total	
	Freq.	Pct.	Freq.	Pct.	Freq.	Pct.	Freq.	Pct.
1 No	3635	96	5294	95	73	97	9,025	95.2
2 Yes	168	4	281	5	2	3	452	4.8
Valid responses =	3803	40	5575	59	75	1	9,477	99.0
·								

Invalid responses include no response or multiple responses.

18D. Within the last 12 months, have you taken any of the following prescription drugs that were not prescribed to you: Sedatives (e.g., Xanax, Valium)?

ocuatives (e.g.,	ranar, vanumj							
	Male	Male		Female		Unknown		
	Freq.	Pct.	Freq.	Pct.	Freq.	Pct.	Freq.	Pct.
1 No	3714	98	5364	96	72	97	9,173	96.9
2 Yes	85	2	202	4	2	3	290	3.1 🛽
Valid responses =	3799	40	5566	59	74	1	9,463	98.9
Invalid responses	includo no roco	onco or m	ultiple record	20000				

American College Health Association				
1362 Mellon Road, Suite 180	November 7, 2014			
Hanover, MD 21076	FREQUENCY REPORT			
(410) 859-1500	Number of Surveys (n) =	9570	P & W	Surveys
<u>www.acha.org</u>				

18E. Within the last 12 months, have you taken any of the following prescription drugs that were not prescribed to you: Stimulants (e.g., Bitalin, Adderall)?

Stimulants (e.g.,	Ritalin, Addera	II)?							
	Male		Female	•	Unkno	wn	Total		
	Freq.	Pct.	Freq.	Pct.	Freq.	Pct.	Freq.	Pct.	
1 No	3626	96	5321	96	71	96	9,038	95.7	
2 Yes	162	4	236	4	3	4	405	4.3	
Valid responses =	3788	40	5557	59	74	1	9,443	98.7	
in the set of the set	the effected as the second								

Invalid responses include no response or multiple responses.

19. Within the last 12 months, with how many partners have you had oral sex, vaginal intercourse or anal intercourse?

	Male Female		•	Unkno	wn	Total		
Partners	Freq.	Pct.	Freq.	Pct.	Freq.	Pct.	Freq.	Pct.
0	938	25	1190	21	21	29	2,154	22.8
1	2168	57	3472	63	42	58	5,687	60.2
2	250	7	433	8	3	4	689	7.3 🗖
3	152	4	230	4	3	4	387	4.1 🗖
4	75	2	87	2	0	0	165	1.7 🛛
5	70	2	67	1	2	3	140	1.5 🛛
6	35	1	32	1	0	0	67	0.7
7	10	0	13	0	1	1	25	0.3
8	10	0	10	0	0	0	20	0.2
GE 9	82	2	24	0	0	0	109	1.2 🛛
Valid responses =	3790	40	5558	59	72	1	9,443	98.7

Invalid responses include no response or multiple responses.

	Mean	Median	Std Dev	Min
Male	1.44	1.00	2.90	0
Female	1.14	1.00	1.28	0
Overall	1.28	1.00	2.31	0

20A. Within the last 12 months, did you have sexual partner(s) who were: Female?

	Male	Male		Female		Unknown		
	Freq.	Pct.	Freq.	Pct.	Freq.	Pct.	Freq.	Pct.
1 No	1108	30	4975	94	51	75	6,142	67.4
2 Yes	2650	71	293	6	17	25	2,975	32.6
Valid responses =	3758	41	5268	58	68	1	9,117	95.3
·								

Invalid responses include no response or multiple responses.

20B. Within the last 12 months, did you have sexual partner(s) who were: Male?

	Male		Female)	Unkno	wn	Total	
	Freq.	Pct.	Freq.	Pct.	Freq.	Pct.	Freq.	Pct.
1 No	3292	93	1359	25	32	48	4,695	51.4
2 Yes	259	7	4136	75	35	52	4,438	48.6
Valid responses =	3551	39	5495	60	67	1	9,133	95.4
·								

Invalid responses include no response or multiple responses.

20C. Within the last 12 months, did you have sexual partner(s) who were: Transgender?

	Male	Male		Female		wn	Total		
	Freq.	Pct.	Freq.	Pct.	Freq.	Pct.	Freq.	Pct.	
1 No	3480	99	5138	100	64	100	8,696	99.5	
2 Yes	21	1	17	0	0	0	44	0.5	
Valid responses =	3501	40	5155	59	64	1	8,740	91.3 '	

Invalid responses include no response or multiple responses.

21A. Within the last 30 days, did	you have:		Oral sex?					
	Male		Female		Unkno	wn	Total	
	Freq.	Pct.	Freq.	Pct.	Freq.	Pct.	Freq.	Pct.
1 No, Never done this sexual act	851	23	993	18	17	24	1,863	19.9
2 No, Have, but not last 30 days	1115	30	1796	33	27	38	2,945	31.4
3 Yes	1817	48	2718	49	28	39	4,577	48.8
Valid responses =	3783	40	5507	59	72	1	9,385	98.1

American College Health Association					
1362 Mellon Road, Suite 180	November 7, 2014				
Hanover, MD 21076	FREQUENCY REPORT				
(410) 859-1500	Number of Surveys (n) =	9570	P & W	Surveys	
www.acha.org					

21B. Within the last 30 days, did	21B. Within the last 30 days, did you have: Male		Vaginal Interc Female	Unkno	wn	Total		
	Freq.	Pct.	Freq.	Pct.	Freq.	Pct.	Freq.	Pct.
1 No, Never done this sexual act	922	25	927	17	17	23	1,868	19.9
2 No, Have, but not last 30 days	819	22	1190	22	16	22	2,030	21.7
3 Yes	2029	54	3392	62	40	55	5,477	58.4
Valid responses =	3770	40	5509	59	73	1	9,375	98.0
Invalid responses includ	e no resp	nse o	r multinle respo	nses				

Invalid responses include no response or multiple responses.

21C. Within the last 30 days, did you have:			Anal Intercou	rse?				
	Male		Female		Unknown		Total	
	Freq.	Pct.	Freq.	Pct.	Freq.	Pct.	Freq.	Pct.
1 No, Never done this sexual act	2571	69	3835	70	50	69	6,463	69.2
2 No, Have, but not last 30 days	916	24	1443	26	21	29	2,389	25.6
3 Yes	266	7	211	4	1	1	484	5.2 🗖
Valid responses =	3753	40	5489	59	72	1	9,336	97.6

Invalid responses include no response or multiple responses.

22A. Within the last 30 days, how often did you or your partner(s) use a condom or other protective barrier (e.g., male condom, female condom, dam, glove) during: Oral sex?

	Male		Female	Female		Unknown		Total	
	Freq.	Pct.	Freq.	Pct.	Freq.	Pct.	Freq.	Pct.	
1 N/A, Never did this sexual activ	854	23	1005	18	15	22	1,876	20.2	
2 Have not during last 30 days	865	23	1417	26	12	18	2,299	24.7	
3 Never	1804	48	2796	51	37	54	4,652	50.0	
4 Rarely	94	3	91	2	2	3	187	2.0	
5 Sometimes	50	1	38	1	0	0	89	1.0	
6 Most of the time	19	1	21	0	0	0	40	0.4	
7 Always	69	2	92	2	2	3	163	1.8	
Valid responses =	3755	40	5460	59	68	1	9,306	97.2	

Invalid responses include no response or multiple responses.

22B. Within the last 30 days, how often did you or your partner(s) use a condom or other protective barrier (e.g., male condom, female condom, dam, glove) during: Vaginal Intercourse?

	Male	o ,	Female		Unknown		Total	
	Freq.	Pct.	Freq.	Pct.	Freq.	Pct.	Freq.	Pct.
1 N/A, Never did this sexual activ	911	24	914	17	15	22	1,842	19.8
2 Have not during last 30 days	697	19	1039	19	10	15	1,750	18.8
3 Never	835	22	1698	31	22	32	2,562	27.5
4 Rarely	179	5	232	4	3	4	415	4.5 📩
5 Sometimes	201	5	271	5	2	3	476	5.1
6 Most of the time	293	8	351	6	5	7	650	7.0
7 Always	642	17	950	17	12	17	1,610	17.3
Valid responses =	3758	40	5455	59	69	1	9,305	97.2
			102.0					

Invalid responses include no response or multiple responses.

22C. Within the last 30 days, how often did you or your partner(s) use a condom or other protective barrier (e.g., male condom, female condom, dam, glove) during: Anal Intercourse?

	Male	Male		•	Unkno	wn	Total	
	Freq.	Pct.	Freq.	Pct.	Freq.	Pct.	Freq.	Pct.
1 N/A, Never did this sexual activ	2441	66	3595	66	40	59	6,084	65.7
2 Have not during last 30 days	770	21	1190	22	16	24	1,983	21.4
3 Never	291	8	514	9	9	13	818	8.8 📩
4 Rarely	33	1	22	0	1	2	56	0.6
5 Sometimes	33	1	27	1	0	0	61	0.7
6 Most of the time	51	1	22	0	0	0	73	0.8
7 Always	108	3	75	1	2	3	188	2.0
Valid responses =	3727	40	5445	59	68	1	9,263	96.8

American College Health Association				
1362 Mellon Road, Suite 180	November 7, 2014			
Hanover, MD 21076	FREQUENCY REPORT			
(410) 859-1500	Number of Surveys (n) = 9	9570	P & W	Surveys
www.acha.org				

23A. Did you or your partner(s) use a method to prevent pregnancy the last time you had vaginal intercourse?

	Male		Female		Unknown		Total	
	Freq.	Pct.	Freq.	Pct.	Freq.	Pct.	Freq.	Pct.
1 Yes	2249	60	3806	69	39	54	6,100	64.8
2 Not had vaginal intercourse	822	22	886	16	12	17	1,722	18.3 💻
3 No intercourse resulting pregna	126	3	248	5	2	3	388	4.1 🗖
4 Not want to prevent pregnancy	187	5	208	4	3	4	398	4.2 🗖
5 Not use any birth control	275	7	348	6	14	19	640	6.8 🗖
6 Don't know	119	3	40	1	2	3	162	1.7 🛛
Valid responses=	3778	40	5536	59	72	1	9,410	98.3

23B1. What method of birth control did you or your partner use to prevent pregnancy the last time you had vaginal intercourse: Birth control pills (monthly or extended cycle)?

	Male	Male		Female		Unknown		
	Freq.	Pct.	Freq.	Pct.	Freq.	Pct.	Freq.	Pct
1 No	1104	50	1804	48	21	57	2,935	49.2
2 Yes	1094	50	1921	52	16	43	3,031	50.8
Valid responses=	2198	37	3725	62	37	1	5,966	62.3

23B2. What method of birth control did you or your partner use to prevent pregnancy the last time you had vaginal intercourse: Birth control shots?

	Male		Female		Unknown		Total	
	Freq.	Pct.	Freq.	Pct.	Freq.	Pct.	Freq.	Pct.
1 No	2118	98	3618	99	36	97	5,778	98.5
2 Yes	40	2	48	1	1	3	89	1.5
Valid responses=	2158	37	3666	62	37	1	5,867	61.3

23B3. What method of birth control did you or your partner use to prevent pregnancy the last time you had vaginal intercourse: Birth control implants?

•	Male Fen		Female	emale Unknown			Total	
	Freq.	Pct.	Freq.	Pct.	Freq.	Pct.	Freq.	Pct.
1 No	2108	98	3602	99	34	94	5,749	98.2
2 Yes	49	2	54	2	2	6	106	1.8 n
Valid responses=	2157	37	3656	62	36	1	5,855	61.2

23B4. What method of birth control did you or your partner use to prevent pregnancy the last time you had vaginal intercourse: Birth control patch?

·	Male		Female		Unknown		Total	
	Freq.	Pct.	Freq.	Pct.	Freq.	Pct.	Freq.	Pct.
1 No	2142	99	3636	99	36	97	5,820	99.4
2 Yes	13	1	21	1	1	3	35	0.6
Valid responses=	2155	37	3657	62	37	1	5,855	61.2

23B5. What method of birth control did you or your partner use to prevent pregnancy the last time you had vaginal intercourse: Cervical ring?

	Male	Male		Female		Unknown		
	Freq.	Pct.	Freq.	Pct.	Freq.	Pct.	Freq.	Pct.
1 No	2055	96	3462	95	35	95	5,558	95.0
2 Yes	96	5	195	5	2	5	293	5.0
Valid responses=	2151	37	3657	63	37	1	5,851	61.1

23B6. What method of birth control did you or your partner use to prevent pregnancy the last time you had vaginal intercourse: Intrauterine device (IUD)?

	Male		Female		Unknown		Total	
	Freq.	Pct.	Freq.	Pct.	Freq.	Pct.	Freq.	Pct.
1 No	1948	90	3195	87	34	90	5,183	88.1
2 Yes	215	10	478	13	4	11	697	11.9
Valid responses=	2163	37	3673	62	38	1	5,880	61.4

American College Health Association					
1362 Mellon Road, Suite 180	November 7, 2014				
Hanover, MD 21076	FREQUENCY REPORT				
(410) 859-1500	Number of Surveys (n) =	9570	P & W	Surveys	
www.acha.org					

23B7. What method of birth control did you or your partner use to prevent pregnancy the last time you had vaginal intercourse:

wale condonn?								
	Male		Female		Unknown		Total	
	Freq.	Pct.	Freq.	Pct.	Freq.	Pct.	Freq.	Pct.
1 No	939	43	1957	53	16	42	2,913	48.9
2 Yes	1260	57	1759	47	22	58	3,046	51.1
Valid responses=	2199	37	3716	62	38	1	5,959	62.3

23B8. What method of birth control did you or your partner use to prevent pregnancy the last time you had vaginal intercourse: Female condom?

	Male		Female		Unknown		Total		
	Freq.	Pct.	Freq.	Pct.	Freq.	Pct.	Freq.	Pct.	
1 No	2145	100	3648	100	34	94	5,833	99.6	
2 Yes	7	0	13	0	2	6	22	0.4	
Valid responses=	2152	37	3661	63	36	1	5,855	61.2 I	

23B9. What method of birth control did you or your partner use to prevent pregnancy the last time you had vaginal intercourse: Diaphragm or cervical cap?

1 0	Male		Female		Unknown		Total	
	Freq.	Pct.	Freq.	Pct.	Freq.	Pct.	Freq.	Pct.
1 No	2144	100	3646	100	35	95	5,830	99.7
2 Yes	6	0	10	0	2	5	19	0.3
Valid responses=	2150	37	3656	63	37	1	5,849	61.1

23B10. What method of birth control did you or your partner use to prevent pregnancy the last time you had vaginal intercourse: Contraceptive sponge?

	Male	le Female		•	Unknown		Total		
	Freq.	Pct.	Freq.	Pct.	Freq.	Pct.	Freq.	Pct.	
1 No	2145	100	3651	100	36	97	5,838	99.8	
2 Yes	3	0	5	0	1	3	9	0.2	
Valid responses=	2148	37	3656	63	37	1	5,847	61.1	

23B11. What method of birth control did you or your partner use to prevent pregnancy the last time you had vaginal intercourse: Spermicide (e.g., foam, jelly, cream)?

	Male	Female		Unknown		Total		
	Freq.	Pct.	Freq.	Pct.	Freq.	Pct.	Freq.	Pct.
1 No	2078	97	3581	98	35	95	5,699	97.5
2 Yes	70	3	75	2	2	5	148	2.5
Valid responses=	2148	37	3656	63	37	1	5,847	61.1

23B12. What method of birth control did you or your partner use to prevent pregnancy the last time you had vaginal intercourse: Fertility awareness (e.g., calendar, mucous, basal body temperature)?

	Male	Male Female		•	Unknown		Total	
	Freq.	Pct.	Freq.	Pct.	Freq.	Pct.	Freq.	Pct.
1 No	2029	94	3415	93	33	89	5,482	93.7
2 Yes	121	6	245	7	4	11	371	6.3
Valid responses=	2150	37	3660	63	37	1	5,853	61.2

23B13. What method of birth control did you or your partner use to prevent pregnancy the last time you had vaginal intercourse: Withdrawal?

	Male		Female		Unknown		Total	
	Freq.	Pct.	Freq.	Pct.	Freq.	Pct.	Freq.	Pct.
1 No	1723	80	2893	79	30	83	4,650	79.2
2 Yes	438	20	773	21	6	17	1,218	20.8
Valid responses=	2161	37	3666	62	36	1	5,868	61.3

23B14. What method of birth control did you or your partner use to prevent pregnancy the last time you had vaginal intercourse: Sterilization (e.g., hysterectomy, tubes tied, or vasectomy)?

(g-,	Male	,	Female		Unkno	wn	Total	
	Freq.	Pct.	Freq.	Pct.	Freq.	Pct.	Freq.	Pct.
1 No	2068	96	3489	95	36	97	5,599	95.5
2 Yes	83	4	177	5	1	3	261	4.5
Valid responses=	2151	37	3666	63	37	1	5,860	61.2

American College Health Association1362 Mellon Road, Suite 180November 7, 2014Hanover, MD 21076FREQUENCY REPORT(410) 859-1500Number of Surveys (n) = 9570 P & W Surveyswww.acha.orgSurveys (n) = 9570 P & W Surveys

23B15. What method of birth control did you or your partner use to prevent pregnancy the last time you had vaginal intercourse:

Other method?									
	Male		Female	•	Unkno	wn	Total		
	Freq.	Pct.	Freq.	Pct.	Freq.	Pct.	Freq.	Pct.	
1 No	2104	99	3565	99	33	92	5,708	98.4	
2 Yes	31	2	56	2	3	8	90	1.6	
Valid responses=	2135	37	3621	62	36	1	5,798	60.6	

24. Within the last 12 months, have you or your partner(s) used emergency contraception ("morning after pill")?

	Male		lale Female Unknown		wn	Total	tal		
	Freq.	Pct.	Freq.	Pct.	Freq.	Pct.	Freq.	Pct.	
1 N/A N vaginal intercourse 12 m	1044	28	1182	21	15	22	2,247	23.8 🗖	
2 No	2471	65	3972	71	53	77	6,511	68.9	
3 Yes	192	5	395	7	1	1	589	6.2 🗖	
4 Don't know	90	2	15	0	0	0	107	1.1 🛛	
Valid responses =	3797	40	5564	59	69	1	9,454	98.8	

Invalid responses include no response or multiple responses.

25. Within the last 12 months, have you or your partner become pregnant?

	Male		Female		Unkno	wn	Total	
	Freq.	Pct.	Freq.	Pct.	Freq.	Pct.	Freq.	Pct.
1 N/A, No vaginal intercourse 12	1041	28	1177	21	16	23	2,240	23.7
2 No	2491	66	4208	76	54	76	6,769	71.6
3 Yes, unintentionally	32	1	48	1	0	0	80	0.8
4 Yes, intentionally	178	5	124	2	1	1	305	3.2 🗖
5 Don't know	44	1	15	0	0	0	59	0.6
Valid responses =	3786	40	5572	59	71	1	9,453	98.8
- P.			1.1.1					

Invalid responses include no response or multiple responses.

26. How would you describe y	our weight?							
	Male		Female	1	Unkno	wn	Total	
	Freq.	Pct.	Freq.	Pct.	Freq.	Pct.	Freq.	Pct.
1 Very underweight	36	1	27	1	0	0	64	0.7
2 Slightly underweight	379	10	347	6	5	7	734	7.7
3 About the right weight	1934	50	3019	54	38	49	4,999	52.4
4 Slightly overweight	1289	34	1866	33	28	36	3,193	33.4
5 Very overweight	196	5	353	6	6	8	557	5.8 💻
Valid responses =	3834	40	5612	59	77	1	9,547	99.8
Invalid responses inc	lude no resp	onse or m	ultiple respo	nses.				

Pct.

16.9

27.2

50.6

99.7

5.3 📩

invalid responses include no response of multiple response.

27. Are you trying to do any of the following about your weight?

	Male	-	Female	•	Unkno	wn	Total
	Freq.	Pct.	Freq.	Pct.	Freq.	Pct.	Freq.
1 I am not trying to do anything	744	19	856	15	10	13	1,613
2 Stay the same weight	1092	29	1485	26	16	21	2,598
3 Lose weight	1592	42	3171	57	48	62	4,825
4 Gain weight	401	11	103	2	3	4	509
Valid responses =	3829	40	5615	59	77	1	9,545
			and the later of the second				

Invalid responses include no response or multiple responses.

28. How many servings of fruits and vegetables do you usually have per day?

, ,	Male		Female		Únkno	wn	Total	
	Freq.	Pct.	Freq.	Pct.	Freq.	Pct.	Freq.	Pct.
1 0 servings per day	197	5	165	3	3	4	365	3.8 🗖
2 1-2 servings per day	2169	57	2583	46	41	53	4,802	50.3
3 3-4 servings per day	1177	31	2208	39	24	31	3,421	35.8
4 5 or more servings per day	288	8	654	12	10	13	955	10.0
Valid responses =	3831	40	5610	59	78	1	9,543	99.7

American College Health Association					
1362 Mellon Road, Suite 180	November 7, 2014				
Hanover, MD 21076	FREQUENCY REPORT				
(410) 859-1500	Number of Surveys (n) =	9570	P & W	Surveys	
www.acha.org					

29A. On how many of the past 7 days did you:

Do moderate intensity cardio or aerobic exercise for at least 30 minutes?

	Male		Female	•	Unkno	wn	Total	
	Freq.	Pct.	Freq.	Pct.	Freq.	Pct.	Freq.	Pct.
1 0 days	965	26	1280	23	16	21	2,264	24.0
2 1 day	604	16	870	16	17	22	1,494	15.9
3 2 days	671	18	1090	20	13	17	1,779	18.9
4 3 days	576	15	890	16	9	12	1,482	15.7
5 4 days	312	8	532	10	11	15	856	9.1
6 5 days	321	9	455	8	6	8	786	8.3
7 6 days	144	4	215	4	1	1	360	3.8
8 7 days	180	5	218	4	3	4	402	4.3
Valid responses =	3773	40	5550	59	76	1	9,423	98.5
·								

Invalid responses include no response or multiple responses.

29B. On how many of the past 7 days did you:

Do vigorous intensity cardio or aerobic exercise for at least 20 minutes?

	Male		Female)	Unkno	wn	Total	
	Freq.	Pct.	Freq.	Pct.	Freq.	Pct.	Freq.	Pct.
1 0 days	1519	40	2371	43	33	46	3,929	41.8
2 1 day	662	18	885	16	7	10	1,558	16.6
3 2 days	533	14	764	14	10	14	1,312	14.0
4 3 days	442	12	672	12	8	11	1,127	12.0
5 4 days	260	7	370	7	9	13	640	6.8
6 5 days	197	5	286	5	4	6	489	5.2 🗖
7 6 days	84	2	133	2	0	0	217	2.3 🗖
8 7 days	69	2	57	1	1	1	128	1.4 🗖
Valid responses =	3766	40	5538	59	72	1	9,400	98.2
Invalid response	s includo no rosp	onco or m	ultiple record	neoe				

Invalid responses include no response or multiple responses.

29C. On how many of the past 7 days did you:

Do 8-10 strength training exercises for 8-12 repetitions each?

	Male		Female	•	Unkno	wn	Total	
	Freq.	Pct.	Freq.	Pct.	Freq.	Pct.	Freq.	Pct.
0 days	1926	51	3047	55	38	51	5,020	53.5
1 day	435	12	758	14	10	14	1,205	12.8 💻
2 days	462	12	690	13	9	12	1,163	12.4
3 days	414	11	501	9	8	11	927	9.9 💻
1 days	233	6	248	5	4	5	489	5.2 💻
days	180	5	174	3	3	4	358	3.8 🗖
6 days	67	2	63	1	2	3	132	1.4 🛛
7 days	54	1	41	1	0	0	97	1.0 🛛
id responses =	3771	40	5522	59	74	1	9,391	98.1

Invalid responses include no response or multiple responses.

30A. Have you ever felt things were hopeless?

	Ň	Male		Female		Unkno	wn	Total	
	F	req.	Pct.	Freq.	Pct.	Freq.	Pct.	Freq.	Pct.
1 Never	1	623	43	1933	35	26	36	3,586	37.9
2 Not in last 12 months		864	23	1469	26	17	23	2,358	24.9
3 In the last 2 weeks		445	12	671	12	13	18	1,131	11.9
4 In the last 30 days		269	7	395	7	5	7	672	7.1
5 In the last 12 months		602	16	1105	20	12	16	1,726	18.2
Valid responses =	3	3803	40	5573	59	73	1	9,473	99.0

American College Health Association					
1362 Mellon Road, Suite 180	November 7, 2014				
Hanover, MD 21076	FREQUENCY REPORT				
(410) 859-1500	Number of Surveys (n) =	9570	P & W	Surveys	
www.acha.org				-	

30B. Have you ever felt overwhelmed by all you had to do?

	Male		Female)	Unkno	wn	Total	
	Freq.	Pct.	Freq.	Pct.	Freq.	Pct.	Freq.	Pct.
1 Never	660	17	374	7	9	12	1,043	11.0
2 Not in last 12 months	346	9	248	4	1	1	597	6.3
3 In the last 2 weeks	1376	36	2901	52	29	39	4,319	45.4
4 In the last 30 days	568	15	914	16	17	23	1,503	15.8
5 In the last 12 months	870	23	1154	21	18	24	2,047	21.5
Valid responses =	3820	40	5591	59	74	1	9,509	99.4
			1.1.1					

Invalid responses include no response or multiple responses.

30C. Have you ever felt exhausted (not from physical activity)?

-	Male		Female)	Unkno	wn	Total	
	Freq.	Pct.	Freq.	Pct.	Freq.	Pct.	Freq.	Pct.
1 Never	687	18	493	9	10	14	1,190	12.5
2 Not in last 12 months	354	9	327	6	4	5	687	7.2
3 In the last 2 weeks	1527	40	2807	50	28	38	4,375	46.0
4 In the last 30 days	572	15	948	17	18	24	1,542	16.2
5 In the last 12 months	678	18	1020	18	14	19	1,717	18.1
Valid responses =	3818	40	5595	59	74	1	9,511	99.4
·								

Invalid responses include no response or multiple responses.

30D. Have you ever felt very lonely?

	Male		Female Unknown		wn	Total			
	Freq.	Pct.	Freq.	Pct.	Freq.	Pct.	Freq.	Pct.	
1 Never	1086	28	1175	21	18	25	2,281	24.0	
2 Not in last 12 months	952	25	1433	26	19	26	2,407	25.3	
3 In the last 2 weeks	649	17	1022	18	12	16	1,688	17.7	
4 In the last 30 days	413	11	686	12	10	14	1,112	11.7	
5 In the last 12 months	721	19	1281	23	14	19	2,027	21.3	
Valid responses =	3821	40	5597	59	73	1	9,515	99.4	

Invalid responses include no response or multiple responses.

30E. Have you ever felt very sad?

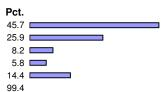
	Male		Female Unknown			Unknown		
	Freq.	Pct.	Freq.	Pct.	Freq.	Pct.	Freq.	Pct.
1 Never	1074	28	1029	19	19	26	2,124	22.4
2 Not in last 12 months	917	24	1202	22	15	20	2,140	22.6
3 In the last 2 weeks	599	16	1124	20	17	23	1,744	18.4
4 In the last 30 days	400	11	764	14	9	12	1,177	12.4
5 In the last 12 months	828	22	1455	26	14	19	2,304	24.3
Valid responses =	3818	40	5574	59	74	1	9,489	99.2

Invalid responses include no response or multiple responses.

30F. Have you ever felt so depressed that it was difficult to function?

	Male		Unkno		
	Freq.	Pct.	Freq.	Pct.	Freq.
1 Never	1912	50	2390	43	37
2 Not in last 12 months	915	24	1516	27	19
3 In the last 2 weeks	299	8	476	9	8
4 In the last 30 days	207	5	340	6	7
5 In the last 12 months	492	13	864	16	4
Valid responses =	3825	40	5586	59	75

Unknow	wn	Total
Freq.	Pct.	Freq.
37	49	4,344
19	25	2,460
8	11	784
7	9	555
4	5	1,366
75	1	9,509



American College Health Association			
1362 Mellon Road, Suite 180	November 7, 2014		
Hanover, MD 21076	FREQUENCY REPORT		
(410) 859-1500	Number of Surveys (n) =	9570 P&W	Surveys
www.acha.org			

Pct. 33.3 [17.5 [17.5 [10.7 [21.1] 99.3

Pct.

44.6

25.8

8.0

6.5

15.1

99.0

30G. Have you ever felt overwhelming anxiety?

	Male		Female	•	Unkno	wn	Total
	Freq.	Pct.	Freq.	Pct.	Freq.	Pct.	Freq.
1 Never	1560	41	1574	28	25	34	3,162
2 Not in last 12 months	743	20	899	16	11	15	1,659
3 In the last 2 weeks	508	13	1132	20	15	20	1,662
4 In the last 30 days	334	9	675	12	7	10	1,018
5 In the last 12 months	675	18	1309	23	16	22	2,006
Valid responses =	3820	40	5589	59	74	1	9,507
· · · · ·							

Invalid responses include no response or multiple responses.

30H. Have you ever felt overwhelming anger?

	Male		Female	•	Unkno	Total	
	Freq.	Pct.	Freq.	Pct.	Freq.	Pct.	Freq.
1 Never	1790	47	2399	43	30	41	4222
2 Not in last 12 months	971	26	1449	26	16	22	2,444
3 In the last 2 weeks	304	8	439	8	9	12	756
4 In the last 30 days	209	6	401	7	6	8	619
5 In the last 12 months	532	14	879	16	13	18	1,430
Valid responses =	3806	40	5567	59	74	1	9,471

Invalid responses include no response or multiple responses.

30I. Have you ever intentionally cut, burned, bruised, or otherwise injured yourself?

	Male		Female		Unknown		Total	
	Freq.	Pct.	Freq.	Pct.	Freq.	Pct.	Freq.	Pct.
1 Never	3353	88	4606	82	64	85	8033	84.5
2 Not in last 12 months	369	10	808	15	7	9	1,194	12.6
3 In the last 2 weeks	38	1	49	1	2	3	89	0.9
4 In the last 30 days	13	0	22	0	0	0	36	0.4
5 In the last 12 months	47	1	103	2	2	3	155	1.6 D
Valid responses =	3820	40	5588	59	75	1	9,507	99.3

Invalid responses include no response or multiple responses.

30J. Have you ever seriously considered suicide?

· · · · · · · · · · · · · · · · · · ·	.,							
	Male	Male		•	Unkno	wn	Total	
	Freq.	Pct.	Freq.	Pct.	Freq.	Pct.	Freq.	Pct.
1 Never	3173	83	4517	81	60	80	7,758	81.5
2 Not in last 12 months	474	12	835	15	11	15	1,332	14.0 💻
3 In the last 2 weeks	40	1	37	1	1	1	78	0.8
4 In the last 30 days	30	1	48	1	0	0	78	0.8
5 In the last 12 months	104	3	158	3	3	4	268	2.8 🗖
Valid responses =	3821	40	5595	59	75	1	9,514	99.4
			1.1 1					

Invalid responses include no response or multiple responses.

30K. Have you ever attempted suicide?								
	Male	Male		Female		Unknown		
	Freq.	Pct.	Freq.	Pct.	Freq.	Pct.	Freq.	Pct.
1 Never	3577	94	5176	93	66	88	8832	93
2 Not in last 12 months	212	6	383	7	8	11	614	6.5 🗖
3 In the last 2 weeks	10	0	10	0	1	1	21	0.2
4 In the last 30 days	2	0	2	0	0	0	4	0.0
5 In the last 12 months	9	0	15	0	0	0	24	0.3
Valid responses =	3810	40	5586	59	75	1	9,495	99.2

American College Health Association					
1362 Mellon Road, Suite 180	November 7, 2014				
Hanover, MD 21076	FREQUENCY REPORT				
(410) 859-1500	Number of Surveys (n) =	9570	P & W	Surveys	
www.acha.org					

31A1. Within the last 12 months, have you been diagnosed or treated by a professional for any of the following:

Anorexia?									
	Male		Female)	Unkno	wn	Total		
	Freq.	Pct.	Freq.	Pct.	Freq.	Pct.	Freq.	Pct.	
1 No	3796	100	5535	99	75	100	9427	99.3 💻	
2 Yes, diagnosed not treated	8	0	10	0	0	0	20	0.2	
3 Yes, treated with medication	3	0	3	0	0	0	6	0.1	
4 Yes, treated with psychotherap	2	0	21	0	0	0	23	0.2 I	
5 Yes, treated meds + psychothe	0	0	15	0	0	0	15	0.2	
6 Yes, other treatment	1	0	3	0	0	0	5	0.1	
Valid responses =	3810	40	5587	59	75	1	9,496	99.2	
Invalid responses includ	la na raan	onco or m	ultiple record	0000					

Invalid responses include no response or multiple responses.

31A2. Within the last 12 months, have you been diagnosed or treated by a professional for any of the following: Anxiety?

AllAlety								
	Male		Female	•	Unkno	wn	Total	
	Freq.	Pct.	Freq.	Pct.	Freq.	Pct.	Freq.	Pct.
1 No	3486	91	4594	82	64	84	8,155	85.9
2 Yes, diagnosed not treated	51	1	106	2	1	1	159	1.7 🛛
3 Yes, treated with medication	98	3	314	6	7	9	421	4.4 🗖
4 Yes, treated with psychotherap	84	2	239	4	1	1	330	3.5 🗖
5 Yes, treated meds + psychothe	80	2	297	5	3	4	383	4.0 🗖
6 Yes, other treatment	13	0	35	1	0	0	49	0.5
Valid responses =	3812	40	5585	59	76	1	9,497	99.2

Invalid responses include no response or multiple responses.

31A3. Within the last 12 months, have you been diagnosed or treated by a professional for any of the following: Attention Deficit and Hyperactivity Disorder (ADHD)?

	,,,,,,,,,,,,,,,,,,,,,,,,,,,,,,,,,,,,,,,			-				
	Male		Female)	Unkno	wn	Total	
	Freq.	Pct.	Freq.	Pct.	Freq.	Pct.	Freq.	Pct.
1 No	3654	96	5363	96	71	96	9,109	96.0
2 Yes, diagnosed not treated	31	1	42	1	1	1	75	0.8
3 Yes, treated with medication	87	2	118	2	2	3	208	2.2
4 Yes, treated with psychotherap	4	0	6	0	0	0	10	0.1
5 Yes, treated meds + psychothe	30	1	45	1	0	0	75	0.8
6 Yes, other treatment	3	0	3	0	0	0	7	0.1
Valid responses =	3809	40	5577	59	74	1	9,484	99.1
المرباء متراجع والمرجع والمراجع المراجع والمراجع المراجع والمراجع والمراجع والمراجع والمراجع والمراجع والمراجع			ultiple in a second					

Invalid responses include no response or multiple responses.

31A4. Within the last 12 months, have you been diagnosed or treated by a professional for any of the following: Binolar Disorder?

	Male		Female)	Unkno	wn	Total		
	Freq.	Pct.	Freq.	Pct.	Freq.	Pct.	Freq.	Pct.	
1 No	3772	99	5513	99	73	99	9,381	98.9	
2 Yes, diagnosed not treated	7	0	9	0	1	1	17	0.2	
3 Yes, treated with medication	13	0	27	1	0	0	40	0.4	
4 Yes, treated with psychotherap	3	0	5	0	0	0	8	0.1	
5 Yes, treated meds + psychothe	13	0	28	1	0	0	41	0.4	
6 Yes, other treatment	1	0	0	0	0	0	2	0.0	
Valid responses =	3809	40	5582	59	74	1	9,489	99.2	
Invalid recognose includ	o no roch	onco or m	ultiple record	0000					

American College Health Association					
1362 Mellon Road, Suite 180	November 7, 2014				
Hanover, MD 21076	FREQUENCY REPORT				
(410) 859-1500	Number of Surveys (n) =	9570	P & W	Surveys	
www.acha.org					

31A5. Within the last 12 months, have you been diagnosed or treated by a professional for any of the following:

Bulimia?			0					0	
	Male		Female	•	Unkno	wn	Total		
	Freq.	Pct.	Freq.	Pct.	Freq.	Pct.	Freq.	Pct.	
1 No	3790	100	5517	99	76	100	9,405	99.2	
2 Yes, diagnosed not treated	8	0	14	0	0	0	22	0.2	
3 Yes, treated with medication	3	0	3	0	0	0	7	0.1	
4 Yes, treated with psychotherap	3	0	24	0	0	0	27	0.3	
5 Yes, treated meds + psychothe	3	0	14	0	0	0	17	0.2	
6 Yes, other treatment	0	0	3	0	0	0	4	0.0	
Valid responses =	3807	40	5575	59	76	1	9,482	99.1	
Invalid responses includ	la no rasn	oneo or m	ultinla respo	neae					

Invalid responses include no response or multiple responses.

31A6. Within the last 12 months, have you been diagnosed or treated by a professional for any of the following: Depression?

Depression:									
	Male		Female	•	Unkno	wn	Total		
	Freq.	Pct.	Freq.	Pct.	Freq.	Pct.	Freq.	Pct.	
1 No	3515	92	4800	86	68	91	8,396	88.6	
2 Yes, diagnosed not treated	36	1	60	1	1	1	97	1.0	
3 Yes, treated with medication	85	2	250	5	4	5	340	3.6 🗖	
4 Yes, treated with psychotherap	67	2	159	3	2	3	233	2.5 🗖	
5 Yes, treated meds + psychothe	91	2	292	5	0	0	387	4.1 🗖	
6 Yes, other treatment	9	0	16	0	0	0	26	0.3 I	
Valid responses =	3803	40	5577	59	75	1	9,479	99.0	

Invalid responses include no response or multiple responses.

31A7. Within the last 12 months, have you been diagnosed or treated by a professional for any of the following: Insomnia?

	Male		Female	•	Unkno	wn	Total	
	Freq.	Pct.	Freq.	Pct.	Freq.	Pct.	Freq.	Pct.
1 No	3696	97	5279	95	73	97	9,070	95.7
2 Yes, diagnosed not treated	31	1	60	1	1	1	92	1.0
3 Yes, treated with medication	45	1	119	2	1	1	165	1.7
4 Yes, treated with psychotherap	12	0	31	1	0	0	43	0.5
5 Yes, treated meds + psychothe	17	0	65	1	0	0	83	0.9
6 Yes, other treatment	4	0	23	0	0	0	28	0.3
Valid responses =	3805	40	5577	59	75	1	9,481	99.1

Invalid responses include no response or multiple responses.

31A8. Within the last 12 months, have you been diagnosed or treated by a professional for any of the following: Other sleep disorder?

	Male		Female)	Unkno	wn	Total	
	Freq.	Pct.	Freq.	Pct.	Freq.	Pct.	Freq.	Pct.
1 No	3703	98	5411	97	74	100	9,209	97.5
2 Yes, diagnosed not treated	32	1	35	1	0	0	67	0.7
3 Yes, treated with medication	21	1	52	1	0	0	75	0.8
4 Yes, treated with psychotherap	3	0	9	0	0	0	12	0.1
5 Yes, treated meds + psychothe	6	0	15	0	0	0	21	0.2
6 Yes, other treatment	29	1	31	1	0	0	61	0.6
Valid responses =	3794	40	5553	59	74	1	9,445	98.7
Invalid reconnece includ	o no roon	onco or m	ultiple record					

American College Health Association					
1362 Mellon Road, Suite 180	November 7, 2014				
Hanover, MD 21076	FREQUENCY REPORT				
(410) 859-1500	Number of Surveys (n) =	9570	P & W	Surveys	
www.acha.org					

31B1. Within the last 12 months, have you been diagnosed or treated by a professional for any of the following:

Obsessive Compulsive	e Disorde	r (OCD)?							
-	Male		Female)	Unkno	wn	Total		
	Freq.	Pct.	Freq.	Pct.	Freq.	Pct.	Freq.	Pct.	
1 No	3772	99	5511	99	73	99	9,377	98.6	
2 Yes, diagnosed not treated	18	1	24	0	1	1	44	0.5	
3 Yes, treated with medication	9	0	18	0	0	0	28	0.3 1	
4 Yes, treated with psychotherap	2	0	20	0	0	0	22	0.2	
5 Yes, treated meds + psychothe	14	0	19	0	0	0	33	0.3	
6 Yes, other treatment	3	0	2	0	0	0	6	0.1	
Valid responses =	3818	40	5594	59	74	1	9,510	99.4	
Invalid responses includ	o no roch	onco or m	ultiplo rospo	neoe					

Invalid responses include no response or multiple responses.

31B2. Within the last 12 months, have you been diagnosed or treated by a professional for any of the following: Panic Attacks?

Tunio Attuono.									
	Male	Female		Female U		wn	Total		
	Freq.	Pct.	Freq.	Pct.	Freq.	Pct.	Freq.	Pct.	
1 No	3720	97	5217	93	68	92	9,022	94.9	
2 Yes, diagnosed not treated	18	1	53	1	1	1	75	0.8	
3 Yes, treated with medication	35	1	135	2	4	5	174	1.8 🛛	
4 Yes, treated with psychotherap	21	1	64	1	0	0	87	0.9 🛛	
5 Yes, treated meds + psychothe	24	1	105	2	1	1	131	1.4 🛛	
6 Yes, other treatment	3	0	14	0	0	0	18	0.2	
Valid responses =	3821	40	5588	59	74	1	9,507	99.3	

Invalid responses include no response or multiple responses.

31B3. Within the last 12 months, have you been diagnosed or treated by a professional for any of the following: Phobia?

	Male		Female)	Unkno	wn	Total	
	Freq.	Pct.	Freq.	Pct.	Freq.	Pct.	Freq.	Pct.
1 No	3799	100	5535	99	73	99	9,428	99.2 🗖
2 Yes, diagnosed not treated	4	0	11	0	0	0	15	0.2 I
3 Yes, treated with medication	1	0	7	0	0	0	9	0.1
4 Yes, treated with psychotherap	8	0	18	0	0	0	27	0.3
5 Yes, treated meds + psychothe	4	0	16	0	1	1	21	0.2
6 Yes, other treatment	1	0	0	0	0	0	2	0.0
Valid responses =	3817	40	5587	59	74	1	9,502	99.3
			112 1					

Invalid responses include no response or multiple responses.

31B4. Within the last 12 months, have you been diagnosed or treated by a professional for any of the following: Schizophrenia?

Schizophiena									
-	Male		le Female Unknown		Total				
	Freq.	Pct.	Freq.	Pct.	Freq.	Pct.	Freq.	Pct.	
1 No	3799	100	5570	100	75	100	9,465	99.9	
2 Yes, diagnosed not treated	3	0	1	0	0	0	4	0.0	
3 Yes, treated with medication	2	0	2	0	0	0	4	0.0	
4 Yes, treated with psychotherap	0	0	0	0	0	0	0	0.0	
5 Yes, treated meds + psychothe	1	0	0	0	0	0	1	0.0	
6 Yes, other treatment	0	0	0	0	0	0	2	0.0	
Valid responses =	3805	40	5573	59	75	1	9,476	99.0	
استامها ممصمصه المالميتين			مممعه ماملال						

American College Health Association					
1362 Mellon Road, Suite 180	November 7, 2014				
Hanover, MD 21076	FREQUENCY REPORT				
(410) 859-1500	Number of Surveys (n) =	9570	P & W	Surveys	
www.acha.org					

31B5. Within the last 12 months, have you been diagnosed or treated by a professional for any of the following:

Substance abuse or ac	diction (a	alcohol o	r other drug	ls)?					
	Male		Female	•	Unkno	wn	Total		
	Freq.	Pct.	Freq.	Pct.	Freq.	Pct.	Freq.	Pct.	
1 No	3783	99	5541	99	75	100	9,422	99.2 🗖	_
2 Yes, diagnosed not treated	11	0	11	0	0	0	22	0.2	
3 Yes, treated with medication	0	0	3	0	0	0	3	0.0	
4 Yes, treated with psychotherap	11	0	20	0	0	0	31	0.3	
5 Yes, treated meds + psychothe	3	0	3	0	0	0	6	0.1	
6 Yes, other treatment	9	0	6	0	0	0	16	0.2	
Valid responses =	3817	40	5584	59	75	1	9,500	99.3	
Invalid responses includ	lo no roch	oneo or m	ultiple record	neoe					

Invalid responses include no response or multiple responses.

31B6. Within the last 12 months, have you been diagnosed or treated by a professional for any of the following: Other addiction (e.g., gambling, internet, sexual)?

ether daarenen (eigi, g	annonng,		ooxaai, i					
	Male		Male Female Unknown		wn	Total		
	Freq.	Pct.	Freq.	Pct.	Freq.	Pct.	Freq.	Pct.
1 No	3772	99	5557	100	75	100	9,427	99.6 🗖
2 Yes, diagnosed not treated	12	0	4	0	0	0	16	0.2
3 Yes, treated with medication	1	0	0	0	0	0	1	0.0
4 Yes, treated with psychotherap	8	0	6	0	0	0	14	0.1
5 Yes, treated meds + psychothe	2	0	1	0	0	0	3	0.0
6 Yes, other treatment	4	0	0	0	0	0	5	0.1
Valid responses =	3799	40	5568	59	75	1	9,466	98.9

Invalid responses include no response or multiple responses.

31B7. Within the last 12 months, have you been diagnosed or treated by a professional for any of the following: Other mental health condition?

Other mental health co	maillion?							
	Male		Female	•	Unkno	nknown T		
	Freq.	Pct.	Freq.	Pct.	Freq.	Pct.	Freq.	Pct.
1 No	3725	98	5396	97	73	99	9,215	97.5
2 Yes, diagnosed not treated	10	0	10	0	0	0	20	0.2
3 Yes, treated with medication	13	0	26	1	1	1	40	0.4
4 Yes, treated with psychotherap	22	1	73	1	0	0	95	1.0
5 Yes, treated meds + psychothe	20	1	44	1	0	0	65	0.7
6 Yes, other treatment	5	0	6	0	0	0	13	0.1
Valid responses =	3795	40	5555	59	74	1	9,448	98.7
Invalid responses includ	la na rach	anco or m	ultiple record					

Invalid responses include no response or multiple responses.

32. Have you ever been diagnosed with depression?

· · · · , · · · · · · · · ·	Male		Female	Female Unknown		wn	Total			
	Freq.	Pct.	Freq.	Pct.	Freq.	Pct.	Freq.	Pct.		
1 No	3187	86	4114	75	61	82	7,375	79.1		
2 Yes	542	15	1382	25	13	18	1,948	20.9		
Valid responses =	3729	40	5496	59	74	1	9,323	97.4		
·										

Invalid responses include no response or multiple responses.

33A. Within the last 12 months, has any of the following been traumatic or very difficult for you to handle: Academics?

	Male		Female		Unknown		Total	
	Freq.	Pct.	Freq.	Pct.	Freq.	Pct.	Freq.	Pct.
1 No	2448	64	3203	57	45	62	5,710	60.0
2 Yes	1375	36	2395	43	28	38	3,808	40.0
Valid responses =	3823	40	5598	59	73	1	9,518	99.5
Invested researches	مممير ممرما مامر		معمعه ماملال					

American College Health Association 1362 Mellon Road, Suite 180 Hanover, MD 21076 (410) 859-1500 www.acha.org

November 7, 2014 FREQUENCY REPORT Number of Surveys (n) =

9570 P & W Surveys

33B. Within the last 12 months, has any of the following been traumatic or very difficult for you to handle: Career related issue?

Ourcer related 1990e .								
	Male	Male F		Female Unknown		Total		
	Freq.	Pct.	Freq.	Pct.	Freq.	Pct.	Freq.	Pct.
1 No	2614	68	3670	66	47	64	6,344	66.7
2 Yes	1210	32	1923	34	26	36	3,170	33.3
Valid responses =	3824	40	5593	59	73	1	9,514	99.4
Invalid responses includ	de no resp	onse or m	ultiple respo	onses.				

33C. Within the last 12 months, has any of the following been traumatic or very difficult for you to handle: Death of a family member or friend?

	Male	Male		Female		Unknown					
	Freq.	Pct.	Freq.	Pct.	Freq.	Pct.	Freq.	Pct.			
1 No	3480	91	4815	86	64	88	8,380	88.1			
2 Yes	340	9	775	14	9	12	1,127	11.9 🗖			
Valid responses =	3820	40	5590	59	73	1	9,507	99.3			
			1.1.1								

Invalid responses include no response or multiple responses.

33D. Within the last 12 months, has any of the following been traumatic or very difficult for you to handle: Family problems?

r anny problems.								
	Male		Female		Unknown		Total	
	Freq.	Pct.	Freq.	Pct.	Freq.	Pct.	Freq.	Pct.
1 No	3212	84	4275	77	57	78	7,560	79.6
2 Yes	606	16	1312	24	16	22	1,942	20.4
Valid responses =	3818	40	5587	59	73	1	9,502	99.3
Invalid responses inclu	da na raan	onoo or m	ultiple reeps					

Invalid responses include no response or multiple responses.

33E. Within the last 12 months, has any of the following been traumatic or very difficult for you to handle: Intimate relationships?

intimate relationship	15 f							
-	Male		Female	•	Unkno	wn	Total	
	Freq.	Pct.	Freq.	Pct.	Freq.	Pct.	Freq.	Pct.
1 No	2922	77	4042	72	54	74	7,032	74.0
2 Yes	898	24	1544	28	19	26	2,471	26.0
Valid responses =	3820	40	5586	59	73	1	9,503	99.3

Invalid responses include no response or multiple responses.

33F. Within the last 12 months, has any of the following been traumatic or very difficult for you to handle: Other relationships?

•								
	Male		Female	•	Unkno	wn	Total	
	Freq.	Pct.	Freq.	Pct.	Freq.	Pct.	Freq.	Pct.
1 No	3296	86	4663	83	62	85	8,036	84.6
2 Yes	518	14	926	17	11	15	1,464	15.4
Valid responses =	3814	40	5589	59	73	1	9,500	99.3
Invalid responses includ	le no resp	onse or m	ultiple respo	onses.				

33G. Within the last 12 months, has any of the following been traumatic or very difficult for you to handle:

Fillances								
	Male		Female	•	Unkno	wn	Total	
	Freq.	Pct.	Freq.	Pct.	Freq.	Pct.	Freq.	Pct.
1 No	2907	76	3996	72	55	75	6,975	73.5
2 Yes	910	24	1580	28	18	25	2,515	26.5
Valid responses =	3817	40	5576	59	73	1	9,490	99.2

Invalid responses include no response or multiple responses.

33H. Within the last 12 months, has any of the following been traumatic or very difficult for you to handle: Health problem of a family member or partner?

neurin problem e	/i a lanning mem							
	Male		Female	•	Unkno	wn	Total	
	Freq.	Pct.	Freq.	Pct.	Freq.	Pct.	Freq.	Pct.
1 No	3383	89	4665	84	62	86	8,128	85.5
2 Yes	433	11	924	17	10	14	1,373	14.5 📩
Valid responses =	3816	40	5589	59	72	1	9,501	99.3
in the second seco	the effected as the second		ultiple is a second					

American College Health Association 1362 Mellon Road, Suite 180 Hanover, MD 21076 (410) 859-1500 www.acha.org

November 7, 2014 FREQUENCY REPORT Number of Surveys (n) =

9570 P & W Surveys

33I. Within the last 12 months, has any of the following been traumatic or very difficult for you to handle:

Personal appearance?								
	Male		Female	e	Unkno	wn	Total	
	Freq.	Pct.	Freq.	Pct.	Freq.	Pct.	Freq.	Pct.
1 No	3478	91	4653	83	59	81	8,207	86.4
2 Yes	340	9	927	17	14	19	1,288	13.6 📩
Valid responses =	3818	40	5580	59	73	1	9,495	99.2
Invalid responses includ	e no resp	onse or m	ultiple respo	onses.				

33J. Within the last 12 months, has any of the following been traumatic or very difficult for you to handle: Personal health issue?

	Male	Male)	Unkno	wn	Total	
	Freq.	Pct.	Freq.	Pct.	Freq.	Pct.	Freq.	Pct.
1 No	3383	89	4626	83	58	81	8,081	85.2
2 Yes	430	11	953	17	14	19	1,407	14.8
Valid responses =	3813	40	5579	59	72	1	9,488	99.1
1 12 1			102.0					

Invalid responses include no response or multiple responses.

33K. Within the last 12 months, has any of the following been traumatic or very difficult for you to handle: Sleep difficulties?

Sleep uniculies:								
	Male		Female	•	Unkno	wn	Total	
	Freq.	Pct.	Freq.	Pct.	Freq.	Pct.	Freq.	Pct.
1 No	3088	81	4340	78	61	82	7,506	79.0
2 Yes	731	19	1246	22	13	18	1,997	21.0
Valid responses =	3819	40	5586	59	74	1	9,503	99.3
. Invester recences in all			مصمعت مامانات					

Invalid responses include no response or multiple responses.

33L. Within the last 12 months, has any of the following been traumatic or very difficult for you to handle: Other?

Outor 1								
	Male		Female)	Unkno	wn	Total	
	Freq.	Pct.	Freq.	Pct.	Freq.	Pct.	Freq.	Pct.
1 No	3564	95	5133	94	63	89	8,778	94.1
2 Yes	198	5	334	6	8	11	546	5.9 🗖
Valid responses =	3762	40	5467	59	71	1	9,324	97.4
·								

Invalid responses include no response or multiple responses.

34A. Have you ever received psychological or mental health services from any of the following: Counselor/Therapist/Psychologist?

oounseion/ merap	ist/i sycholog	1311						
	Male		Female	•	Unkno	wn	Total	
	Freq.	Pct.	Freq.	Pct.	Freq.	Pct.	Freq.	Pct.
1 No	2626	69	2750	49	43	58	5,422	57.1
2 Yes	1188	31	2833	51	31	42	4,073	42.9
Valid responses =	3814	40	5583	59	74	1	9,495	99.2
Invalid responses i	nclude no resp	onse or m	ultiple respo	onses.				

34B. Have you ever received psychological or mental health services from any of the following:

Psychiatrist?	., .						0	
-	Male		Female)	Unkno	wn	Total	
	Freq.	Pct.	Freq.	Pct.	Freq.	Pct.	Freq.	Pct.
1 No	3315	87	4538	82	66	89	7,928	83.8
2 Yes	486	13	1021	18	8	11	1,530	16.2
Valid responses =	3801	40	5559	59	74	1	9,458	98.8
have a ball of the second second second	ورواري والمراجع والمراجع		a definition and a second					

Invalid responses include no response or multiple responses.

34C. Have you ever received psychological or mental health services from any of the following:

Other medical pro	oviaer (e.g., pri	iysician, r	iurse pract	itioner)?				
	Male		Female)	Unkno	wn	Total	
	Freq.	Pct.	Freq.	Pct.	Freq.	Pct.	Freq.	Pct.
1 No	3409	90	4433	80	66	88	7,922	83.7
2 Yes	396	10	1127	20	9	12	1,541	16.3
Valid responses =	3805	40	5560	59	75	1	9,463	98.9
in the set of the second se	and the set of the second		ultiple is a second					

American College Health Association1362 Mellon Road, Suite 180November 7, 2014Hanover, MD 21076FREQUENCY REPORT(410) 859-1500Number of Surveys (n) = 9570 P & W Surveyswww.acha.orgSurveys (n) = 9570 P & W Surveys

34D. Have you ever received psychological or mental health services from any of the following: Minister/Priest/Babbi/Other clergy?

Minister/Priest/F	Raddi/Other cler	gy:						
	Male		Female	•	Unkno	wn	Total	
	Freq.	Pct.	Freq.	Pct.	Freq.	Pct.	Freq.	Pct.
1 No	3514	93	5094	92	64	89	8,691	92.5
2 Yes	258	7	429	8	8	11	700	7.5 🗖
Valid responses =	3772	40	5523	59	72	1	9,391	98.1
Invalid responses	s include no resp	onse or m	ultiple respo	onses.				

35. Have you ever received psychological or mental health services from your current college/university's Counseling or Health Service?

C C	Male		Female		Unknown		Total			
	Freq.	Pct.	Freq.	Pct.	Freq.	Pct.	Freq.	Pct.		
1 No	3269	86	4363	78	61	84	7,707	81.2		
2 Yes	541	14	1223	22	12	16	1,786	18.8		
Valid responses =	3810	40	5586	59	73	1	9,493	99.2		
1 11	· · ·		1.1.1							

Invalid responses include no response or multiple responses.

36. If in the future you were having a personal problem that was really bothering you, would you consider seeking help from a mental health professional?

-	Male	Female)	Unknown		Total		
	Freq.	Pct.	Freq.	Pct.	Freq.	Pct.	Freq.	Pct.	
1 No	966	25	739	13	21	28	1,726	18.2	
2 Yes	2840	75	4831	87	53	72	7,747	81.8	
Valid responses =	3806	40	5570	59	74	1	9,473	99.0	
1 1 1	· · ·		102.0						

Pct. 1.7 7.0 30.2 47.4 13.8 99.5

Invalid responses include no response or multiple responses.

37. Within the last 12 months, how would you rate the overall level of stress you have experienced?

	Male		Female)	Unkno	wn	Total	
	Freq.	Pct.	Freq.	Pct.	Freq.	Pct.	Freq.	I
1 No stress	119	3	42	1	1	1	162	
2 Less than average stress	422	11	236	4	5	7	663	
3 Average stress	1233	32	1606	29	27	36	2,874	
4 More than average stress	1611	42	2855	51	32	42	4,510	
5 Tremendous stress	438	12	862	15	11	15	1,315	
Valid responses =	3823	40	5601	59	76	1	9,524	
The set of the second second second second								

Invalid responses include no response or multiple responses.

38A. Within the last 30 days, did you do any of the following:

Exercise to lose weight?

	Male		Female)	Unkno	wn	Total	
	Freq.	Pct.	Freq.	Pct.	Freq.	Pct.	Freq.	Pct.
1 No	2021	53	2328	42	23	31	4,379	46.0
2 Yes	1800	47	3273	58	52	69	5,142	54.0
Valid responses =	3821	40	5601	59	75	1	9,521	99.5
·								

Invalid responses include no response or multiple responses.

38B. Within the last 30 days, did you do any of the following:

Diet to lose weight?

-	Male		Female		Unknown		Total	
	Freq.	Pct.	Freq.	Pct.	Freq.	Pct.	Freq.	Pct.
1 No	2580	68	3149	56	41	55	5,781	60.9
2 Yes	1225	32	2433	44	33	45	3,704	39.1
Valid responses =	3805	40	5582	59	74	1	9,485	99.1
Invalid responses incl	ude no resp	onse or m	ultiple respo	onses.				

- American Colleg	ge Health Ass	ociation	-National C	olleae H	lealth Ass	essment (ACHA-NC	HA-II)		
Reference Grou	p Data Report	t - Sprir		•	iraduates			,		
American College		ion			aver-b =	0014				
1362 Mellon Road	,				ovember 7,					
Hanover, MD 2107	76				REQUENC					-
(410) 859-1500				N	umber of S	Surveys (n)	=	9570	P & W	Surveys
<u>www.acha.org</u>										
C. Within the last 30 days Vomit or take laxa		-	ollowing:							
VOITIL OF LAKE TAXE	Male	vergnt?	Female		Unkno	wn	Total			
	Freq.	Pct.	Freq.	Pct.	Freq.	Pct.	Freg.	Pct.		
No	3778	99	5432	97	73	99	9,304	98.1		
les	23	1	157	37	1	1	9,304 184	1.9		
	3801	40	5589	59	74	1				
id responses =					74	I	9,488	99.1		
Invalid responses i	include no respo	Juse of III	ultiple respon	ises.						
D. Within the last 30 days	did vou do an	w of the f	ollowing							
Take diet pills to		., or the l	showing.							
rane alet pille to	Male		Female		Unkno	wn	Total			
	Freq.	Pct.	Freg.	Pct.	Freq.	Pct.	Freg.	Pct.		
0	3730	99	5377	97	72	97	9,202	97.4		
es	52	99 1	189	3	2	3	9,202 244	97.4 2.6		
	52 3782	40	5566	3 59	2 74	3 1	244 9,446	2.6 98.7		
id responses = Invalid responses i					/4	I	9,440	90./		
invaliu responses	include no resp		ampie respor							
A. Have you had a dental	exam and clea	nina in th	ne last 12 mo	nths?						
a navo you nau a aomai	Male	g	Female		Unkno	wn	Total			
	Freq.	Pct.	Freq.	Pct.	Freq.	Pct.	Freq.	Pct.		
lo	1437	38	1677	30	22	29	3,147	33.0		_
es	2357	62	3886	69	51	68	6,306	66.2		
es on't know		-			-					
	25	1	42 5605	1	2	3	70	0.7		
lid responses =	3819	40	5605	59	2 75	3	9,523	0.7 99.5		
lid responses = Invalid responses i	3819	40	5605	59						
lid responses = Invalid responses i	3819 include no respo	40 onse or m	5605 ultiple respor	59 Ises.	75					
lid responses =	3819 include no respo	40 onse or m	5605 ultiple respor im in the las	59 Ises.	75 s?	1	9,523			
lid responses = Invalid responses i	3819 include no respo ormed testicula Male	40 onse or m i r self exa	5605 ultiple respor im in the las Female	59 nses. t 30 day s	75 s? Unkno	1 wn	9,523 Total	99.5	i	
lid responses = Invalid responses B. Have you (Males) perfo	3819 include no respo ormed testicula Male Freq.	40 onse or m r self exa Pct.	5605 ultiple respor im in the las Female Freq.	59 nses. t 30 day: Pct.	75 s? Unkno Freq.	1 wn Pct.	9,523 Total Freq.	99.5 Pct.	;	
lid responses = Invalid responses i B. Have you (Males) perfo	3819 include no respo ormed testicula Male Freq. 2579	40 onse or m r self exa Pct. 68	5605 ultiple respor im in the las Female Freq. 0	59 ises. t 30 day : Pct. 0	75 s? Unkno Freq. 45	1 wn Pct. 82	9,523 Total Freq. 2,639	99.5 Pct. 68.0		
id responses = Invalid responses i B. Have you (Males) perfo lo 'es	3819 include no respo ormed testicula Male Freq. 2579 1161	40 onse or m r self exa Pct. 68 31	5605 ultiple respor im in the las: Female Freq. 0 0	59 Ises. t 30 day Pct. 0 0	75 s? Unkno Freq. 45 7	1 wn Pct. 82 13	9,523 Total Freq. 2,639 1,171	99.5 Pct. 68.0 30.2		
id responses = Invalid responses i 3. Have you (Males) perfo lo ies ion't know	3819 include no respo ormed testicula Male Freq. 2579 1161 68	40 onse or m r self exa Pct. 68 31 2	5605 ultiple respor im in the las Female Freq. 0 0 0	59 nses. t 30 day: Pct. 0 0 0	75 s? Unkno Freq. 45 7 3	1 wn Pct. 82 13 6	9,523 Total Freq. 2,639 1,171 72	99.5 Pct. 68.0 30.2 1.9		
id responses = Invalid responses i 3. Have you (Males) perfo lo es ion't know id responses =	3819 include no respo ormed testicula Male Freq. 2579 1161 68 3808	40 onse or m r self exa Pct. 68 31 2 98	5605 ultiple respor im in the las Female Freq. 0 0 0 0 0	59 nses. t 30 day Pct. 0 0 0 0	75 s? Unkno Freq. 45 7	1 wn Pct. 82 13	9,523 Total Freq. 2,639 1,171	99.5 Pct. 68.0 30.2		
id responses = Invalid responses i 3. Have you (Males) perfo o es on't know	3819 include no respo ormed testicula Male Freq. 2579 1161 68 3808	40 onse or m r self exa Pct. 68 31 2 98	5605 ultiple respor im in the las Female Freq. 0 0 0 0 0	59 nses. t 30 day Pct. 0 0 0 0	75 s? Unkno Freq. 45 7 3	1 wn Pct. 82 13 6	9,523 Total Freq. 2,639 1,171 72	99.5 Pct. 68.0 30.2 1.9		
id responses = Invalid responses i 3. Have you (Males) perfo o es on't know id responses = Invalid responses i	3819 include no respo ormed testicula Male Freq. 2579 1161 68 3808 include no respo	40 onse or m r self exa Pct. 68 31 2 98 onse or m	5605 ultiple respor im in the las Female Freq. 0 0 0 0 0 ultiple respor	59 nses. t 30 day: Pct. 0 0 0 0 0 0 0 0 0	75 Unkno Freq. 45 7 3 55	1 wn Pct. 82 13 6	9,523 Total Freq. 2,639 1,171 72	99.5 Pct. 68.0 30.2 1.9		
lid responses = Invalid responses i B. Have you (Males) perfo lo Yes Don't know lid responses =	3819 include no respo ormed testicula Male Freq. 2579 1161 68 3808 include no respo erformed breas	40 onse or m r self exa Pct. 68 31 2 98 onse or m	5605 ultiple respor im in the las Female Freq. 0 0 0 ultiple respor m In the last	59 nses. t 30 day: Pct. 0 0 0 0 0 0 0 0 0	75 Unknov Freq. 45 7 3 55	1 wn Pct. 82 13 6 1	9,523 Total Freq. 2,639 1,171 72 3,882	99.5 Pct. 68.0 30.2 1.9		
id responses = Invalid responses i 3. Have you (Males) perfo o es on't know id responses = Invalid responses i	3819 include no response ormed testicula Male Freq. 2579 1161 68 3808 include no response formed breasi Male	40 onse or m r self exa Pct. 68 31 2 98 onse or m t self exa	5605 ultiple respor im in the las Female Freq. 0 0 0 ultiple respor m In the last Female	59 Ises. t 30 day: Pct. 0 0 0 ises. 30 days	75 9 9 9 9 9 9 9 9 9 9 9 9 9 9 9 9 9 9 9	1 wn Pct. 82 13 6 1 1 wn	9,523 Total Freq. 2,639 1,171 72 3,882 Total	99.5 Pct. 68.0 30.2 1.9 40.6		
id responses = Invalid responses i 3. Have you (Males) perfo es on't know id responses = Invalid responses i 2. Have you (Females) pe	3819 include no response ormed testicula Male Freq. 2579 1161 68 3808 include no response formed breas Male Freq.	40 onse or m r self exa Pct. 68 31 2 98 onse or m t self exa Pct.	5605 ultiple respor im in the las Female Freq. 0 0 0 ultiple respor m In the last Female Freq.	59 Ises. t 30 day: Pct. 0 0 0 0 ses. 30 days Pct.	75 9 9 9 9 9 9 9 9 9 9 9 9 9 9 9 9 9 9 9	1 wn Pct. 82 13 6 1 1 wn Pct.	9,523 Total Freq. 2,639 1,171 72 3,882 Total Freq.	99.5 Pct. 68.0 30.2 1.9 40.6 Pct.		
id responses = Invalid responses i 3. Have you (Males) perfo es on't know id responses = Invalid responses i 2. Have you (Females) pe o	3819 include no response ormed testicula Male Freq. 2579 1161 68 3808 include no response erformed breas Male Freq. 0	40 onse or m r self exa Pct. 68 31 2 98 onse or m t self exa Pct. 0	5605 ultiple respon in in the las Female Freq. 0 0 0 ultiple respon m In the last Female Freq. 3269	59 Ises. t 30 day: Pct. 0 0 0 0 0 0 0 0 0 0 0 0 0 0 0 0 0 0 0	75 Unknor Freq. 45 7 3 55 55 Vnknor Freq. 34	1 wn Pct. 82 13 6 1 1 wn Pct. 53	9,523 Total Freq. 2,639 1,171 72 3,882 Total Freq. 3,315	99.5 Pct. 68.0 30.2 1.9 40.6 Pct. 58.4		
id responses = Invalid responses i 3. Have you (Males) perfo es on't know id responses = Invalid responses i 2. Have you (Females) pe o es	3819 include no response ormed testicula Male Freq. 2579 1161 68 3808 include no response orformed breast Male Freq. 0 0	40 onse or m r self exa Pct. 68 31 2 98 onse or m t self exa Pct. 0 0	5605 ultiple respon in in the las Female Freq. 0 0 0 ultiple respon m In the last Female Freq. 3269 2290	59 nses. t 30 day: Pct. 0 0 0 0 ses. 30 days Pct. 59 41	75 Unknor Freq. 45 7 3 55 57 Unknor Freq. 34 26	1 wn Pct. 82 13 6 1 1 wn Pct. 53 41	9,523 Total Freq. 2,639 1,171 72 3,882 Total Freq. 3,315 2,324	99.5 Pct. 68.0 30.2 1.9 40.6 Pct. 58.4 40.9		
id responses = Invalid responses i 3. Have you (Males) perfo io es ion't know id responses = Invalid responses i 2. Have you (Females) pe io es ion't know	3819 include no response ormed testicula Male Freq. 2579 1161 68 3808 include no response formed breast Male Freq. 0 0 0	40 onse or m r self exa 98 onse or m t self exa 98 onse or m t self exa 0 0 0	5605 ultiple respon in in the lass Female Freq. 0 0 0 ultiple respon m In the last Female Freq. 3269 2290 32	59 ises. t 30 day: Pct. 0 0 0 ises. 30 days Pct. 59 41 1	75 Unknor Freq. 45 7 3 55 55 57 Unknor Freq. 34 26 4	1 wn Pct. 82 13 6 1 1 wn Pct. 53 41 6	9,523 Total Freq. 2,639 1,171 72 3,882 Total Freq. 3,315 2,324 37	99.5 Pct. 68.0 30.2 1.9 40.6 Pct. 58.4 40.9 0.7		
id responses = Invalid responses i 3. Have you (Males) perfo io ies bon't know id responses = Invalid responses i 2. Have you (Females) pe io ies bon't know id responses =	3819 include no response ormed testicula Male Freq. 2579 1161 68 3808 include no response formed breast Male Freq. 0 0 0 0	40 onse or m r self exa 98 onse or m t self exa Pct. 0 0 0 0	5605 ultiple respon in in the lass Female Freq. 0 0 0 ultiple respon m In the last Female Freq. 3269 2290 32 5591	59 nses. t 30 day: Pct. 0 0 0 nses. 30 days Pct. 59 41 1 99	75 Unknor Freq. 45 7 3 55 57 Unknor Freq. 34 26	1 wn Pct. 82 13 6 1 1 wn Pct. 53 41	9,523 Total Freq. 2,639 1,171 72 3,882 Total Freq. 3,315 2,324	99.5 Pct. 68.0 30.2 1.9 40.6 Pct. 58.4 40.9		
id responses = Invalid responses i 3. Have you (Males) perfo io 'es bon't know id responses = Invalid responses i C. Have you (Females) pe lo 'es bon't know	3819 include no response ormed testicula Male Freq. 2579 1161 68 3808 include no response formed breast Male Freq. 0 0 0 0	40 onse or m r self exa 98 onse or m t self exa Pct. 0 0 0 0	5605 ultiple respon in in the lass Female Freq. 0 0 0 ultiple respon m In the last Female Freq. 3269 2290 32 5591	59 nses. t 30 day: Pct. 0 0 0 nses. 30 days Pct. 59 41 1 99	75 Unknor Freq. 45 7 3 55 55 57 Unknor Freq. 34 26 4	1 wn Pct. 82 13 6 1 1 wn Pct. 53 41 6	9,523 Total Freq. 2,639 1,171 72 3,882 Total Freq. 3,315 2,324 37	99.5 Pct. 68.0 30.2 1.9 40.6 Pct. 58.4 40.9 0.7		
id responses = Invalid responses i 3. Have you (Males) perfo io ies ion't know id responses = Invalid responses i C. Have you (Females) per io ies ion't know id responses = Invalid responses i	3819 include no response formed testicula Male Freq. 2579 1161 68 3808 include no response Fromed breast Male Freq. 0 0 0 0 0 0 0	40 onse or m r self exa 98 onse or m t self exa Pct. 0 0 0 0 0 0 0	5605 ultiple respon in in the lass Female Freq. 0 0 0 ultiple respon m In the last Female Freq. 3269 2290 32 5591 ultiple respon	59 ases. t 30 day: Pct. 0 0 0 ases. 30 days Pct. 59 41 1 99 ases.	75 Unknov Freq. 45 7 3 55 55 57 Unknov Freq. 34 26 4 64	1 wn Pct. 82 13 6 1 1 wn Pct. 53 41 6 1	9,523 Total Freq. 2,639 1,171 72 3,882 Total Freq. 3,315 2,324 37	99.5 Pct. 68.0 30.2 1.9 40.6 Pct. 58.4 40.9 0.7		
id responses = Invalid responses i 3. Have you (Males) perfo io ies ion't know id responses = Invalid responses i C. Have you (Females) per io ies ion't know id responses = Invalid responses i	3819 include no response formed testicula Male Freq. 2579 1161 68 3808 include no response Fromed breast Male Freq. 0 0 0 0 0 0 0 0 0 0 0 0 0 0 0 0 0 0 0	40 onse or m r self exa 98 onse or m t self exa Pct. 0 0 0 0 0 0 0	5605 ultiple respon in in the lass Female Freq. 0 0 0 ultiple respon m In the last Female Freq. 3269 2290 32 5591 ultiple respon al exam in the	59 ases. t 30 day: Pct. 0 0 0 ases. 30 days Pct. 59 41 1 99 ases.	75 Unknor Freq. 45 7 3 55 S? Unknor Freq. 34 26 4 64 2 months?	1 wn Pct. 82 13 6 1 1 wn Pct. 53 41 6 1	9,523 Total Freq. 2,639 1,171 72 3,882 Total Freq. 3,315 2,324 37 5,676	99.5 Pct. 68.0 30.2 1.9 40.6 Pct. 58.4 40.9 0.7		
id responses = Invalid responses i B. Have you (Males) perfo io fes Jon't know iid responses = Invalid responses i C. Have you (Females) pe io fes Don't know iid responses = Invalid responses i	3819 include no response formed testicula Male Freq. 2579 1161 68 3808 include no response formed breast Male Freq. 0 0 0 0 0 0 0 0 0 0 0 0 0 0 0 0 0 0 0	40 onse or m r self exa Pct. 68 31 2 98 onse or m t self exa Pct. 0 0 0 0 0 0 0 0	5605 ultiple respon in in the lass Female Freq. 0 0 0 ultiple respon m In the last Female Freq. 3269 2290 32 5591 ultiple respon sal exam in the Female	59 ases. t 30 day: Pct. 0 0 0 ases. 30 days Pct. 59 41 1 99 ases. he last 1	75 Unknov Freq. 45 7 3 55 5? Unknov Freq. 34 26 4 64 2 months? Unknov	1 wn Pct. 82 13 6 1 wn Pct. 53 41 6 1 wn	9,523 Total Freq. 2,639 1,171 72 3,882 Total Freq. 3,315 2,324 37 5,676 Total	99.5 Pct. 68.0 30.2 1.9 40.6 Pct. 58.4 40.9 0.7 59.3		
id responses = Invalid responses i 3. Have you (Males) perfo es ion't know id responses = Invalid responses i C. Have you (Females) pe ion't know id responses = Invalid responses i O. Have you (Females) ha	3819 include no response ormed testicula Male Freq. 2579 1161 68 3808 include no response formed breas Male Freq. 0 0 0 0 include no response include no response include no response formed breas Male Freq. 0 0 0 0 0 0 0 0 0 0 0 0 0 0 0 0 0 0 0	40 onse or m r self exa Pct. 68 31 2 98 onse or m t self exa Pct. 0 0 0 0 0 0 0 0 0 0 0 0 0	5605 ultiple respon in in the last Female Freq. 0 0 0 ultiple respon m In the last Female Freq. 3269 2290 32 5591 ultiple respon al exam in th Female Freq.	59 ises. 1 30 day: Pct. 0 0 0 0 0 0 0 0 0 0 0 0 0	75 Vinknor Freq. 45 7 3 55 S? Unknor Freq. 34 26 4 64 2 months? Unknor Freq. 7 1 1 1 1 1 1 1 1	1 wn Pct. 82 13 6 1 wn Pct. 53 41 6 1 wn Pct. 53 41 6 1 Wn Pct.	9,523 Total Freq. 2,639 1,171 72 3,882 Total Freq. 3,315 2,324 37 5,676 Total Freq.	99.5 Pct. 68.0 30.2 1.9 40.6 Pct. 58.4 40.9 0.7 59.3 Pct.		
id responses = Invalid responses i 3. Have you (Males) perfo ies Joon't know id responses = Invalid responses i C. Have you (Females) pe io ies Joon't know id responses = Invalid responses i D. Have you (Females) ha	3819 include no response ormed testicula Male Freq. 2579 1161 68 3808 include no response formed breas Male Freq. 0 0 0 0 include no response include no response da a routine gyr Male Freq. 0 0 0 0 0 0 0 0 0 0 0 0 0 0 0 0 0 0 0	40 onse or m r self exa 98 onse or m t self exa Pct. 0 0 0 onse or m hecologic Pct. 0	5605 ultiple respon in in the lass Female Freq. 0 0 0 ultiple respon m In the last Female Freq. 3269 2290 32 5591 ultiple respon al exam in th Female Freq. 1913	59 ises. 1 30 day: Pct. 0 0 0 0 0 0 0 0 0 0 0 0 0	75 Vinknor Freq. 45 7 3 55 S? Unknor Freq. 34 26 4 64 2 months? Unknor Freq. 32 27	1 wn Pct. 82 13 6 1 wn Pct. 53 41 6 1 wn Pct. 42	9,523 Total Freq. 2,639 1,171 72 3,882 Total Freq. 3,315 2,324 37 5,676 Total Freq. 1,952	99.5 Pct. 68.0 30.2 1.9 40.6 Pct. 58.4 40.9 0.7 59.3 Pct. 34.5		
d responses = Invalid responses i 3. Have you (Males) perfo es on't know id responses = Invalid responses i 2. Have you (Females) pe o es on't know id responses = Invalid responses i 0. Have you (Females) ha 0 es	3819 include no response ormed testicula Male Freq. 2579 1161 68 3808 include no response formed breas Male Freq. 0 0 0 include no response d a routine gyr Male Freq. 0 0 0 0 0 0 0 0 0 0 0 0 0 0 0 0 0 0 0	40 onse or m r self exa 98 onse or m t self exa Pct. 0 0 0 onse or m hecologic Pct. 0 0 0	5605 ultiple respon in in the lass Female Freq. 0 0 0 ultiple respon m In the last Female Freq. 3269 2290 32 5591 ultiple respon al exam in tl Female Freq. 1913 3638	59 ises. 1 30 day: Pct. 0 0 0 0 0 0 0 0 0 0 0 0 0	75 Unknor Freq. 45 7 3 55 S? Unknor Freq. 34 26 4 64 2 months? Unknor Freq. 34 26 4 64 2 months? 1 2 months? 1 2 months? 1 3 3 3 5 5 5 5 5 5 5 5	1 wn Pct. 82 13 6 1 wn Pct. 53 41 6 1 wn Pct. 42 55	9,523 Total Freq. 2,639 1,171 72 3,882 Total Freq. 3,315 2,324 37 5,676 Total Freq.	99.5 Pct. 68.0 30.2 1.9 40.6 Pct. 58.4 40.9 0.7 59.3 Pct. 34.5 65.0		
id responses = Invalid responses i 3. Have you (Males) perfo es on't know id responses = Invalid responses i 2. Have you (Females) pe o es on't know id responses = Invalid responses i 0. Have you (Females) ha o es	3819 include no response ormed testicula Male Freq. 2579 1161 68 3808 include no response formed breas Male Freq. 0 0 0 0 include no response include no response da a routine gyr Male Freq. 0 0 0 0 0 0 0 0 0 0 0 0 0 0 0 0 0 0 0	40 onse or m r self exa 98 onse or m t self exa Pct. 0 0 0 onse or m hecologic Pct. 0	5605 ultiple respon in in the lass Female Freq. 0 0 0 ultiple respon m In the last Female Freq. 3269 2290 32 5591 ultiple respon al exam in th Female Freq. 1913	59 ises. 1 30 day: Pct. 0 0 0 0 0 0 0 0 0 0 0 0 0	75 Unknor Freq. 45 7 3 55 S? Unknor Freq. 34 26 4 64 2 months? Unknor Freq. 34 26 4 64 2 months? Unknor Freq. 34 26 4 64 2 months? Unknor Freq. 34 26 4 64 2 months? Unknor Freq. 34 26 4 64 2 months? Unknor Freq. 34 26 4 6 4 5 2 3 5 5 5 5 5 5 5 5	1 wn Pct. 82 13 6 1 wn Pct. 53 41 6 1 wn Pct. 42	9,523 Total Freq. 2,639 1,171 72 3,882 Total Freq. 3,315 2,324 37 5,676 Total Freq. 1,952	99.5 Pct. 68.0 30.2 1.9 40.6 Pct. 58.4 40.9 0.7 59.3 Pct. 34.5		
d responses = Invalid responses i 3. Have you (Males) perfo es on't know id responses = Invalid responses i 2. Have you (Females) pe o es on't know id responses = Invalid responses i 0. Have you (Females) ha o es on't know	3819 include no response ormed testicula Male Freq. 2579 1161 68 3808 include no response formed breas Male Freq. 0 0 0 include no response d a routine gyr Male Freq. 0 0 0 0 0 0 0 0 0 0 0 0 0 0 0 0 0 0 0	40 onse or m r self exa 98 onse or m t self exa Pct. 0 0 0 onse or m hecologic Pct. 0 0 0	5605 ultiple respon in in the lass Female Freq. 0 0 0 ultiple respon m In the last Female Freq. 3269 2290 32 5591 ultiple respon al exam in tl Female Freq. 1913 3638	59 ises. 1 30 day: Pct. 0 0 0 0 0 0 0 0 0 0 0 0 0	75 Unknor Freq. 45 7 3 55 S? Unknor Freq. 34 26 4 64 2 months? Unknor Freq. 34 26 4 64 2 months? 1 2 months? 1 2 months? 1 3 3 3 5 5 5 5 5 5 5 5	1 wn Pct. 82 13 6 1 wn Pct. 53 41 6 1 wn Pct. 42 55	9,523 Total Freq. 2,639 1,171 72 3,882 Total Freq. 3,315 2,324 37 5,676 Total Freq. 1,952 3,682	99.5 Pct. 68.0 30.2 1.9 40.6 Pct. 58.4 40.9 0.7 59.3 Pct. 34.5 65.0		
id responses = Invalid responses i 3. Have you (Males) perfo o es on't know id responses = Invalid responses i 2. Have you (Females) pe o es on't know id responses = Invalid responses i 0. Have you (Females) ha o es on't know	3819 include no response formed testicula Male Freq. 2579 1161 68 3808 include no response formed breast Male Freq. 0 0 0 0 include no response formed breast Male Freq. 0 0 0 0 0 0 0 0 0 0 0 0 0 0 0 0 0 0 0	40 onse or m r self exa 98 onse or m t self exa Pct. 0 0 0 onse or m hecologic Pct. 0 0 0 0 0 0 0 0 0 0 0 0 0 0 0 0 0 0 0	5605 ultiple respon in in the lass Female Freq. 0 0 0 ultiple respon m In the last Female Freq. 3269 2290 32 5591 ultiple respon 32 5591 ultiple respon sal exam in tl Female Freq. 1913 3638 27 5578	59 ises. it 30 day: Pct. 0 0 0 0 ses. 30 days Pct. 59 41 1 99 ises. he last 1 Pct. 34 65 1 98	75 Unknor Freq. 45 7 3 55 S? Unknor Freq. 34 26 4 64 2 months? Unknor Freq. 34 26 4 64 2 months? Unknor Freq. 34 26 4 64 2 months? Unknor Freq. 34 26 4 64 2 months? Unknor Freq. 34 26 4 64 2 months? Unknor Freq. 34 26 4 6 4 5 2 3 5 5 5 5 5 5 5 5	1 wn Pct. 82 13 6 1 wn Pct. 53 41 6 1 wn Pct. 42 55 3	9,523 Total Freq. 2,639 1,171 72 3,882 Total Freq. 3,315 2,324 37 5,676 Total Freq. 1,952 3,682 30	99.5 Pct. 68.0 30.2 1.9 40.6 Pct. 58.4 40.9 0.7 59.3 Pct. 34.5 65.0 0.5		
id responses = Invalid responses i 3. Have you (Males) perfo o es on't know id responses = Invalid responses i 2. Have you (Females) pe o es on't know id responses = Invalid responses i 0. Have you (Females) ha o es on't know id responses = Invalid responses i	3819 include no response formed testicula Male Freq. 2579 1161 68 3808 include no response formed breast Male Freq. 0 0 0 0 include no response Male Freq. 0 0 0 0 0 0 0 0 0 0 0 0 0 0 0 0 0 0 0	40 onse or m r self exa 98 onse or m t self exa Pct. 0 0 0 0 0 0 0 0 0 0 0 0 0	5605 ultiple respon in in the lass Female Freq. 0 0 0 ultiple respon m In the last Female Freq. 3269 2290 32 5591 ultiple respon cal exam in th Female Freq. 1913 3638 27 5578 ultiple respon	59 ises. it 30 day: Pct. 0 0 0 0 ses. 30 days Pct. 59 41 1 99 ises. he last 1 Pct. 34 65 1 98	75 Unknor Freq. 45 7 3 55 S? Unknor Freq. 34 26 4 64 2 months? Unknor Freq. 34 26 4 64 2 months? Unknor Freq. 34 26 4 64 2 months? Unknor Freq. 34 26 4 64 2 months? Unknor Freq. 34 26 4 64 2 months? Unknor Freq. 34 26 4 6 4 5 2 3 5 5 5 5 5 5 5 5	1 wn Pct. 82 13 6 1 wn Pct. 53 41 6 1 wn Pct. 42 55 3	9,523 Total Freq. 2,639 1,171 72 3,882 Total Freq. 3,315 2,324 37 5,676 Total Freq. 1,952 3,682 30	99.5 Pct. 68.0 30.2 1.9 40.6 Pct. 58.4 40.9 0.7 59.3 Pct. 34.5 65.0 0.5		
id responses = Invalid responses i 3. Have you (Males) perfo o es on't know id responses = Invalid responses i 2. Have you (Females) pe o es on't know id responses = Invalid responses i 0. Have you (Females) ha o es on't know id responses = Invalid responses i	3819 include no response formed testicula Male Freq. 2579 1161 68 3808 include no response formed breast Male Freq. 0 0 0 0 include no response Male Freq. 0 0 0 0 0 0 0 0 0 0 0 0 0 0 0 0 0 0 0	40 onse or m r self exa 98 onse or m t self exa Pct. 0 0 0 0 0 0 0 0 0 0 0 0 0	5605 ultiple respon in in the lass Female Freq. 0 0 0 ultiple respon m In the last Female Freq. 3269 2290 32 5591 ultiple respon cal exam in th Female Freq. 1913 3638 27 5578 ultiple respon	59 ises. it 30 day: Pct. 0 0 0 0 ses. 30 days Pct. 59 41 1 99 ises. he last 1 Pct. 34 65 1 98	75 Unknor Freq. 45 7 3 55 S? Unknor Freq. 34 26 4 64 2 months? Unknor Freq. 34 26 4 64 2 months? Unknor Freq. 34 26 4 64 2 months? Unknor Freq. 34 26 4 64 2 months? Unknor Freq. 34 26 4 64 2 months? Unknor Freq. 34 26 4 6 4 5 2 3 5 5 5 5 5 5 5 5	1 wn Pct. 82 13 6 1 wn Pct. 53 41 6 1 wn Pct. 42 55 3	9,523 Total Freq. 2,639 1,171 72 3,882 Total Freq. 3,315 2,324 37 5,676 Total Freq. 1,952 3,682 30	99.5 Pct. 68.0 30.2 1.9 40.6 Pct. 58.4 40.9 0.7 59.3 Pct. 34.5 65.0 0.5		
id responses = Invalid responses i 3. Have you (Males) perfo o es on't know id responses = Invalid responses i 2. Have you (Females) pe o es on't know id responses = Invalid responses i 0. Have you (Females) ha o es on't know id responses = Invalid responses i	3819 include no response formed testicula Male Freq. 2579 1161 68 3808 include no response formed breast Male Freq. 0 0 0 0 include no response Male Freq. 0 0 0 0 0 0 0 0 0 0 0 0 0 0 0 0 0 0 0	40 onse or m r self exa 98 onse or m t self exa Pct. 0 0 0 0 0 0 0 0 0 0 0 0 0	5605 ultiple respon in in the lass Female Freq. 0 0 0 ultiple respon m In the last Female Freq. 3269 2290 32 5591 ultiple respon cal exam in th Female Freq. 1913 3638 27 5578 ultiple respon	59 ises. it 30 day: Pct. 0 0 0 0 ses. 30 days Pct. 59 41 1 99 ises. he last 1 Pct. 34 65 1 98	75 Unknor Freq. 45 7 3 55 S? Unknor Freq. 34 26 4 64 2 months? Unknor Freq. 34 26 4 64 2 months? Unknor Freq. 34 26 4 64 2 months? Unknor Freq. 34 26 4 64 2 months? Unknor Freq. 34 26 4 64 2 months? Unknor Freq. 34 26 4 6 4 5 2 3 5 5 5 5 5 5 5 5	1 wn Pct. 82 13 6 1 wn Pct. 53 41 6 1 wn Pct. 42 55 3 1 wn Wn Wn Wn Wn Wn Wn Wn Wn Wn W	9,523 Total Freq. 2,639 1,171 72 3,882 Total Freq. 3,315 2,324 37 5,676 Total Freq. 1,952 3,682 30	99.5 Pct. 68.0 30.2 1.9 40.6 Pct. 58.4 40.9 0.7 59.3 Pct. 34.5 65.0 0.5		
id responses = Invalid responses i 3. Have you (Males) perfo io fes bon't know id responses = Invalid responses i 2. Have you (Females) pe io fes bon't know id responses = Invalid responses i 2. Have you (Females) ha id responses = Invalid responses i id responses = Invalid responses i	3819 include no response formed testicula Male Freq. 2579 1161 68 3808 include no response formed breast Male Freq. 0 0 0 include no response Male Freq. 0 0 0 0 include no response formed breast Male Freq. 0 0 0 0 0 0 0 0 0 0 0 0 0 0 0 0 0 0 0	40 onse or m r self exa 98 onse or m t self exa Pct. 0 0 0 0 0 0 0 0 0 0 0 0 0	5605 ultiple respon in in the lass Female Freq. 0 0 0 ultiple respon m In the last Female Freq. 3269 2290 32 5591 ultiple respon ral exam in th Female Freq. 1913 3638 27 5578 ultiple respon xposure?	59 ises. it 30 day: Pct. 0 0 0 0 ses. 30 days Pct. 59 41 1 99 ises. he last 1 Pct. 34 65 1 98	75 Unknor Freq. 45 7 3 55 S? Unknor Freq. 34 26 4 64 2 months? Unknor Freq. 34 26 4 64 2 months? 2 months? 2 months? 2 months? 3 months? 3 months? 3 months? 4 months? 5 months? 5 months? 5 months? 6 months? 5 months?	1 wn Pct. 82 13 6 1 wn Pct. 53 41 6 1 wn Pct. 42 55 3 1	9,523 Total Freq. 2,639 1,171 72 3,882 Total Freq. 3,315 2,324 37 5,676 Total Freq. 1,952 3,682 30 5,664	99.5 Pct. 68.0 30.2 1.9 40.6 Pct. 58.4 40.9 0.7 59.3 Pct. 34.5 65.0 0.5		
id responses = Invalid responses i 3. Have you (Males) perfo io ies bon't know id responses = Invalid responses i 2. Have you (Females) pe io id responses = Invalid responses i 3. Have you (Females) ha id responses = Invalid responses i Invalid responses i E. Have you used sunscrete	3819 include no response formed testicula Male Freq. 2579 1161 68 3808 include no response formed breast Male Freq. 0 0 0 include no response Male Freq. 0 0 0 include no response formed breast Male Freq. 0 0 0 0 0 0 0 0 0 0 0 0 0 0 0 0 0 0 0	40 onse or m r self exa 98 onse or m t self exa Pct. 0 0 0 0 0 0 0 0 0 0 0 0 0	5605 ultiple respon in in the lass Female Freq. 0 0 0 ultiple respon m In the last Female Freq. 3269 2290 32 5591 ultiple respon cal exam in th Female Freq. 1913 3638 27 5578 ultiple respon xposure? Female	59 ises. 1 30 day: Pct. 0 0 0 0 0 0 0 0 0 0 0 0 0	75 S? Unknor Freq. 45 7 3 55 S? Unknor Freq. 27 36 2 65 Unknor	1 wn Pct. 82 13 6 1 wn Pct. 53 41 6 1 wn Pct. 42 55 3 1 wn Wn Wn Wn Wn Wn Wn Wn Wn Wn W	9,523 Total Freq. 2,639 1,171 72 3,882 Total Freq. 3,315 2,324 37 5,676 Total Freq. 1,952 3,682 30 5,664 Total	99.5 Pct. 68.0 30.2 1.9 40.6 Pct. 58.4 40.9 0.7 59.3 Pct. 34.5 65.0 0.5 59.2		
lid responses = Invalid responses i B. Have you (Males) perfo No Yes Don't know lid responses = Invalid responses i C. Have you (Females) pe No Yes Don't know lid responses = Invalid responses i D. Have you (Females) ha	3819 include no response formed testicula Male Freq. 2579 1161 68 3808 include no response formed breast Male Freq. 0 0 0 include no response for a routine gyr Male Freq. 0 0 0 include no response formed breast Male Freq. 0 0 0 0 0 0 0 0 0 0 0 0 0 0 0 0 0 0 0	40 onse or m r self exa 98 onse or m t self exa Pct. 0 0 0 0 0 0 0 0 0 0 0 0 0	5605 ultiple respon in in the lass Female Freq. 0 0 0 ultiple respon m In the last Female Freq. 3269 2290 32 5591 ultiple respon cal exam in th Female Freq. 1913 3638 27 5578 ultiple respon xposure? Female Freq.	59 ises. t 30 day: Pct. 0 0 0 0 0 0 0 0 0 0 0 0 0	75 9 9 9 9 9 9 9 9 9 9 9 9 9	1 wn Pct. 82 13 6 1 wn Pct. 53 41 6 1 wn Pct. 42 55 3 1 wn Pct. 42 55 3 1 wn Pct. 42 55 3 1 wn Pct. 42 53 41 6 1 wn Pct. 53 41 6 1 wn Pct. 53 41 6 1 wn Pct. 53 41 6 1 wn Pct. 53 41 6 1 wn Pct. 53 41 6 1 wn Pct. 53 41 6 1 wn Pct. 53 41 6 1 wn Pct. 55 3 1 wn Pct. 55 3 1 wn Pct. 55 3 1 wn Pct. 55 3 1 wn Pct. 55 3 1 1 wn Pct. 55 3 1 1 2 5 3 1 1 2 5 5 3 1 1 wn Pct. 55 3 1 1 wn Pct. 55 3 1 1 wn Pct. 55 3 1 1 wn Pct. 55 3 1 1 wn Pct. 7 7 7 7 7 7 7 7 7 7 7 7 7	9,523 Total Freq. 2,639 1,171 72 3,882 Total Freq. 3,315 2,324 37 5,676 Total Freq. 1,952 3,682 30 5,664 Total Freq. 3,700	99.5 Pct. 68.0 30.2 1.9 40.6 Pct. 58.4 40.9 0.7 59.3 Pct. 34.5 65.0 0.5 59.2 Pct.		
lid responses = Invalid responses i B. Have you (Males) perfo lo ('es Don't know lid responses = Invalid responses i C. Have you (Females) pe lo ('es Don't know lid responses = Invalid responses i D. Have you (Females) ha lo ('es Don't know lid responses = Invalid responses i E. Have you used sunscrea	3819 include no response ormed testicula Male Freq. 2579 1161 68 3808 include no response Fromed breast Male Freq. 0 0 0 0 0 0 0 0 0 0 0 0 0 0 0 0 0 0 0	40 onse or m r self exa Pct. 68 31 2 98 onse or m t self exa Pct. 0 0 0 0 0 0 0 0 0 0 0 0 0	5605 ultiple respon in in the lass Female Freq. 0 0 0 ultiple respon m In the last Female Freq. 3269 2290 32 5591 ultiple respon al exam in th Female Freq. 1913 3638 27 5578 ultiple respon xposure? Female Freq. 1668	59 ises. t 30 day: Pct. 0 0 0 0 0 0 0 0 0 0 0 0 0	75 S? Unknor Freq. 45 7 3 55 S? Unknor Freq. 27 36 2 Unknor Freq. 27 36 2 5 Unknor Freq. 27 36 2 5 Unknor Freq. 27 36 2 5 Unknor Freq. 27 36 2 5 Unknor Freq. 27 36 2 5 Unknor Freq. 27 36 2 5 Unknor Freq. 27 36 2 5 Unknor Freq. 27 36 2 5 Unknor Freq. 27 36 2 5 Unknor Freq. 27 36 2 5 Unknor Freq. 27 36 2 5 5 Unknor Freq. 27 36 2 5 5 Unknor Freq. 27 36 2 5 5 Unknor Freq. 27 36 2 5 5 Unknor Freq. 27 36 2 5 5 Unknor Freq. 27 36 2 5 5 Unknor Freq. 27 36 2 5 5 Unknor Freq. 27 36 2 5 5 Unknor Freq. 27 36 2 5 5 Unknor Freq. 27 36 2 5 5 Unknor Freq. 25 5 Unknor Freq. 25 5 Unknor Freq. 25 5 Unknor Freq. 25 5 Unknor Freq. 25 5 Unknor Freq. 25 5 S 5 Unknor Freq. 25 5 S S 5 S 5 S 5 S 5 S S S 5 S S S S S S S S S S S S S	1 wn Pct. 82 13 6 1 wn Pct. 53 41 6 1 wn Pct. 42 55 3 1 wn Pct. 35 35	9,523 Total Freq. 2,639 1,171 72 3,882 Total Freq. 3,315 2,324 37 5,676 Total Freq. 1,952 3,682 30 5,664 Total Freq. 1,952	99.5 Pct. 68.0 30.2 1.9 40.6 Pct. 58.4 40.9 0.7 59.3 Pct. 34.5 65.0 0.5 59.2 Pct. 39.0		

Valid responses = 3808 40 5583 59 Invalid responses include no response or multiple responses.

American College Health Association					
1362 Mellon Road, Suite 180	November 7, 2014				
Hanover, MD 21076	FREQUENCY REPORT				
(410) 859-1500	Number of Surveys (n) =	9570	P & W	Surveys	
www.acha.org					

39F. Have you ever been tested for Human Immunodeficiency Virus (HIV) infection? Unknown Total Male Female Pct. Pct. Freq. Pct. Freq. Freq. Pct. Freq. 1 No 2532 67 2895 52 46 61 5,483 57.8 27 36 2 Yes 1190 31 2483 45 3,712 39.1 🗖 3 Don't know 83 2 203 4 2 3 290 3.1 🗖 Valid responses = 3805 40 5581 59 75 1 9,485 99.1

Invalid responses include no response or multiple responses.

40A. Have you received the following vaccinations (shots or series of shots):

Hepatitis	B?
-----------	----

•	Male		Female		Unknown		Total			
	Freq.	Pct.	Freq.	Pct.	Freq.	Pct.	Freq.	Pct.		
1 No	517	14	534	10	9	12	1,062	11.2 💻		
2 Yes	2786	73	4372	78	52	71	7,229	76.1		
3 Don't know	506	13	687	12	12	16	1,208	12.7 🗖		
Valid responses =	3809	40	5593	59	73	1	9,499	99.3		

Invalid responses include no response or multiple responses.

40B. Have you received the following vaccinations (shots series of shots)): Human Papillomavirus/HPV (cervical cancer vaccine)?

numan rapi	IIUIIIavii us/IIF v (cei	vical ca	icer vaccine	<i>;</i>):				
	Male		Female	•	Unkno	wn	Total	
	Freq.	Pct.	Freq.	Pct.	Freq.	Pct.	Freq.	Pct.
1 No	2431	66	2760	49	45	63	5,253	56.0
2 Yes	658	18	2530	45	16	22	3,210	34.2
3 Don't know	615	17	298	5	11	15	925	9.9 🔲
Valid responses =	3704	39	5588	60	72	1	9,388	98.1
· · · · · ·								

Invalid responses include no response or multiple responses.

40C. Have you received the following vaccinations (shots series of shots)):

Influenza (the flu) in the last 12	months (s	shot or nas	al mist)?				
	Male	Male		Female		Unknown		
	Freq.	Pct.	Freq.	Pct.	Freq.	Pct.	Freq.	Pct.
1 No	1843	48	2595	47	37	51	4,483	47.3
2 Yes	1823	48	2893	52	33	46	4,763	50.2
3 Don't know	139	4	98	2	2	3	241	2.5 🗖
Valid responses =	3805	40	5586	59	72	1	9,487	99.1
Inveliat recommende	include ne veen		مصمعت مامادات					

Invalid responses include no response or multiple responses.

40D. Have you received the following vaccinations (shots series of shots)): Maaalaa Mumna Ruballa

measies, mumps	, Rubella?							
	Male	Male		Female		Unknown		
	Freq.	Pct.	Freq.	Pct.	Freq.	Pct.	Freq.	Pct.
1 No	466	12	439	8	8	11	914	9.7 🗖
2 Yes	3042	80	4853	87	61	85	7,978	84.3
3 Don't know	292	8	276	5	3	4	572	6.0 🗖
Valid responses =	3800	40	5568	59	72	1	9,464	98.9
Invalid responses	include no resp	onco or m	ultipla rospo	neoe				

Invalid responses include no response or multiple responses.

40E. Have you received the following vaccinations (shots):

Meningococcal o	disease (mening	gococcal	meningitis)	?				
-	Male		Female	•	Unkno	wn	Total	
	Freq.	Pct.	Freq.	Pct.	Freq.	Pct.	Freq.	Pct.
1 No	851	22	1058	19	25	34	1,938	20.5
2 Yes	2235	59	3599	65	37	51	5,889	62.1
3 Don't know	717	19	919	17	11	15	1,649	17.4
Valid responses =	3803	40	5576	59	73	1	9,476	99.0
in the set of the second se	the effected as the second							

American College Health Association			
1362 Mellon Road, Suite 180	November 7, 2014		
Hanover, MD 21076	FREQUENCY REPORT		
(410) 859-1500	Number of Surveys (n) =	9570 P&V	V Surveys
www.acha.org			

40F. Have you received the following vaccinations (shots):

varicella (chicker	1 pox)?							
	Male		Female	•	Unkno	wn	Total	
	Freq.	Pct.	Freq.	Pct.	Freq.	Pct.	Freq.	Pct.
1 No	1583	42	2579	46	32	45	4,207	44.4
2 Yes	1758	46	2510	45	31	44	4,306	45.5
3 Don't know	460	12	483	9	8	11	955	10.1 🔲
Valid responses =	3801	40	5572	59	71	1	9,468	98.9
Involid rooponoo	include no reen	onoo or m	ultiple reeps					

Invalid responses include no response or multiple responses.

41A1. Within the last 12 months, have you been diagnosed or treated by a professional for the following: Allergies?

Male		Female	•	Unkno	wn	Total	
Freq.	Pct.	Freq.	Pct.	Freq.	Pct.	Freq.	Pct.
3337	87	4491	80	58	78	7,903	83.1
483	13	1098	20	16	22	1,604	16.9
3820	40	5589	59	74	1	9,507	99.3
	Freq. 3337 483	Freq. Pct. 3337 87 483 13	Freq.Pct.Freq.3337874491483131098	Freq.Pct.Freq.Pct.33378744918048313109820	Freq.Pct.Freq.Pct.Freq.333787449180584831310982016	Freq.Pct.Freq.Pct.3337874491805878483131098201622	Freq.Pct.Freq.Pct.Freq.33378744918058787,9034831310982016221,604

Invalid responses include no response or multiple responses.

41A2. Within the last 12 months, have you been diagnosed or treated by a professional for the following: Asthma?

	Male	Male		Female		Unknown		
	Freq.	Pct.	Freq.	Pct.	Freq.	Pct.	Freq.	Pct.
1 No	3648	96	5107	92	69	92	8,847	93.2
2 Yes	167	4	471	8	6	8	645	6.8 🗖
Valid responses =	3815	40	5578	59	75	1	9,492	99.2
	in aluala na kaan		ممممه مامانات					

Invalid responses include no response or multiple responses.

41A3. Within the last 12 months, have you been diagnosed or treated by a professional for the following: Back pain?

Dack pain:								
	Male		Female	•	Unkno	wn	Total	
	Freq.	Pct.	Freq.	Pct.	Freq.	Pct.	Freq.	Pct.
1 No	3435	90	4810	86	62	83	8,325	87.7
2 Yes	378	10	769	14	13	17	1,166	12.3 🗖
Valid responses =	3813	40	5579	59	75	1	9,491	99.2
Involid responses i	noludo no roco	onco or m	ultiple record	00000				

Invalid responses include no response or multiple responses.

41A4. Within the last 12 months, have you been diagnosed or treated by a professional for the following: Broken bone/Fracture/Sprain?

	Male		Female	•	Unkno	wn	Total	
	Freq.	Pct.	Freq.	Pct.	Freq.	Pct.	Freq.	Pct.
1 No	3614	95	5242	94	71	96	8,946	94.2
2 Yes	202	5	339	6	3	4	549	5.8 🗖
Valid responses =	3816	40	5581	59	74	1	9,495	99.2
استعاده معمومه	in aluala na kaan		مصمعت مامادات					

Invalid responses include no response or multiple responses.

41A5. Within the last 12 months, have you been diagnosed or treated by a professional for the following: Bronchitis?

Freq.	Pct.	Freq.	Pct.	Freq.	Pct.	Freg.	Pct.
							FUL .
3705	97	5240	94	71	95	9,036	95.1
115	3	344	6	4	5	467	4.9
3820	40	5584	59	75	1	9,503	99.3
	115 3820	115 3 3820 40	11533443820405584	115 3 344 6	115 3 344 6 4 3820 40 5584 59 75	115 3 344 6 4 5 3820 40 5584 59 75 1	115 3 344 6 4 5 467 3820 40 5584 59 75 1 9,503

Invalid responses include no response or multiple responses.

41A6. Within the last 12 months, have you been diagnosed or treated by a professional for the following: Chlamvdia?

, ,	Male		Female	•	Unkno	wn	Total	
	Freq.	Pct.	Freq.	Pct.	Freq.	Pct.	Freq.	Pct.
1 No	3795	99	5537	99	74	100	9,427	99.3
2 Yes	26	1	41	1	0	0	70	0.7
Valid responses =	3821	40	5578	59	74	1	9,497	99.2
·								

American College Health Association 1362 Mellon Road, Suite 180 Hanover, MD 21076 (410) 859-1500 www.acha.org

November 7, 2014 FREQUENCY REPORT Number of Surveys (n) =

9570 P & W Surveys

41A7. Within the last 12 months, have you been diagnosed or treated by a professional for the following:

Diabetes?									
	Male		Female	•	Unkno	wn	Total		
	Freq.	Pct.	Freq.	Pct.	Freq.	Pct.	Freq.	Pct.	
1 No	3755	99	5516	99	75	100	9,366	98.7	
2 Yes	56	2	66	1	0	0	126	1.3	
Valid responses =	3811	40	5582	59	75	1	9,492	99.2	
Invalid responses	include no resp	onse or m	ultiple respo	onses.					

41A8. Within the last 12 months, have you been diagnosed or treated by a professional for the following: Ear infection?

	Male	Male		Female		Unknown		
	Freq.	Pct.	Freq.	Pct.	Freq.	Pct.	Freq.	Pct.
1 No	3698	97	5251	94	68	93	9,037	95.2
2 Yes	115	3	327	6	5	7	451	4.8
Valid responses =	3813	40	5578	59	73	1	9,488	99.1
استعماده معمد م	include ne reen.		مممعه مامانات					

Invalid responses include no response or multiple responses.

41A9. Within the last 12 months, have you been diagnosed or treated by a professional for the following: Endometriosis?

Endomotiou								
	Male		Female	•	Unkno	wn	Total	
	Freq.	Pct.	Freq.	Pct.	Freq.	Pct.	Freq.	Pct.
1 No	3806	100	5485	98	75	100	9,389	99.0
2 Yes	7	0	88	2	0	0	96	1.0
Valid responses =	3813	40	5573	59	75	1	9,485	99.1
Invalid responses incl	udo no rosp	onco or m	ultiplo rospo	neoe				

Invalid responses include no response or multiple responses.

41A10. Within the last 12 months, have you been diagnosed or treated by a professional for the following: Genital Herpes?

	Male		Female)	Unkno	wn	Total	
	Freq.	Pct.	Freq.	Pct.	Freq.	Pct.	Freq.	Pct.
1 No	3802	100	5518	99	74	99	9,416	99.2
2 Yes	15	0	54	1	1	1	72	0.8
Valid responses =	3817	40	5572	59	75	1	9,488	99.1
1 11 11 11 11 11 11			It is the second second					

Invalid responses include no response or multiple responses.

41A11. Within the last 12 months, have you been diagnosed or treated by a professional for the following: Genital warts/Human Papillomavirus (HPV)?

	Male		Female	•	Unkno	wn	Total	
	Freq.	Pct.	Freq.	Pct.	Freq.	Pct.	Freq.	Pct.
1 No	3781	99	5463	98	74	99	9,338	98.3
2 Yes	35	1	119	2	1	1	159	1.7
Valid responses =	3816	40	5582	59	75	1	9,497	99.2
Invalid responses	e include no reen	onso or m	ultiple respo	neae				

Invalid responses include no response or multiple responses.

41A12. Within the last 12 months, have you been diagnosed or treated by a professional for the following: Gonorrhea?

Gununnea:								
	Male		Female	•	Unkno	wn	Total	
	Freq.	Pct.	Freq.	Pct.	Freq.	Pct.	Freq.	Pct.
1 No	3795	100	5565	100	74	100	9,456	99.7
2 Yes	15	0	11	0	0	0	28	0.3
Valid responses =	3810	40	5576	59	74	1	9,484	99.1
			102.0					

Invalid responses include no response or multiple responses.

41A13. Within the last 12 months, have you been diagnosed or treated by a professional for the following: Henatitis B or C2

riepatitis D 01 01									
	Male		Female)	Unkno	wn	Total		
	Freq.	Pct.	Freq.	Pct.	Freq.	Pct.	Freq.	Pct.	
1 No	3785	100	5545	100	74	100	9,427	99.7	I
2 Yes	17	0	11	0	0	0	29	0.3	
Valid responses =	3802	40	5556	59	74	1	9,456	98.8	
المراجع ممموم المالي والمراجع			مصمعة مامانات						

American College Health Association 1362 Mellon Road, Suite 180 Hanover, MD 21076 (410) 859-1500 www.acha.org

November 7, 2014 FREQUENCY REPORT Number of Surveys (n) =

9570 P & W Surveys

41B1. Within the last 12 months, have you been diagnosed or treated by a professional for the following: High blood pressure?

High blood pressure	2								
	Male		Female	•	Unkno	wn	Total		
	Freq.	Pct.	Freq.	Pct.	Freq.	Pct.	Freq.	Pct.	
1 No	3602	94	5379	97	66	88	9,068	95.6	
2 Yes	212	6	196	4	9	12	420	4.4	
Valid responses =	3814	40	5575	59	75	1	9,488	99.1	
Invalid responses incl	ude no resp	onse or m	ultiple respo	onses.					

41B2. Within the last 12 months, have you been diagnosed or treated by a professional for the following: High cholesterol?

C C	Male		Female	•	Unkno	wn	Total	
	Freq.	Pct.	Freq.	Pct.	Freq.	Pct.	Freq.	Pct.
1 No	3637	96	5366	96	68	93	9,092	95.9
2 Yes	173	5	211	4	5	7	392	4.1
Valid responses =	3810	40	5577	59	73	1	9,484	99.1
والمستعدية والمالية والمسترجب أترك	a transformation in a sub-		ultiple is a second					

Invalid responses include no response or multiple responses.

41B3. Within the last 12 months, have you been diagnosed or treated by a professional for the following: Human Immunodeficiency Virus (HIV)?

	Male	Male		Female		Unknown		
	Freq.	Pct.	Freq.	Pct.	Freq.	Pct.	Freq.	Pct.
1 No	3792	100	5552	100	74	100	9,441	99.7 🗖
2 Yes	19	1	11	0	0	0	31	0.3
Valid responses =	3811	40	5563	59	74	1	9,472	99.0
Invalid responses	include no reco	onco or m	ultiple record	0000				

Invalid responses include no response or multiple responses.

41B4. Within the last 12 months, have you been diagnosed or treated by a professional for the following: Irritable Bowel Syndrome?

		Male		Female	•	Unkno	wn	Total	
		Freq.	Pct.	Freq.	Pct.	Freq.	Pct.	Freq.	Pct.
1 No		3737	98	5338	96	72	96	9,168	96.7 🗖
2 Yes		74	2	234	4	3	4	314	3.3
Valid respon	ses =	3811	40	5572	59	75	1	9,482	99.1

Invalid responses include no response or multiple responses.

41B5. Within the last 12 months, have you been diagnosed or treated by a professional for the following: Migraine headache?

_	Male		Female	•	Unkno	wn	Total	
	Freq.	Pct.	Freq.	Pct.	Freq.	Pct.	Freq.	Pct.
1 No	3712	97	5065	91	70	92	8,869	93.5
2 Yes	100	3	511	9	6	8	619	6.5 🗖
Valid responses =	3812	40	5576	59	76	1	9,488	99.1
Invalid responses	include no resp	onse or m	ultiple respo	onses.				

41B6. Within the last 12 months, have you been diagnosed or treated by a professional for the following:

Mononucleosis?								
	Male		Female)	Unkno	wn	Total	
	Freq.	Pct.	Freq.	Pct.	Freq.	Pct.	Freq.	Pct.
1 No	3783	100	5513	99	74	100	9,392	99.3
2 Yes	19	1	46	1	0	0	67	0.7
Valid responses =	3802	40	5559	59	74	1	9,459	98.8
Invalid responses inc	lude no resp	onse or m	ultiple respo	onses.				

41B7. Within the last 12 months, have you been diagnosed or treated by a professional for the following:

Feivic IIIIaiiiiia	IOLA DISEASE (FI	U):						
	Male	Male		•	Unknown		Total	
	Freq.	Pct.	Freq.	Pct.	Freq.	Pct.	Freq.	Pct.
1 No	3796	100	5545	100	75	100	9,439	99.8
2 Yes	6	0	12	0	0	0	19	0.2
Valid responses =	3802	40	5557	59	75	1	9,458	98.8
Invalid responses	includo no rosp	onco or m	ultiple record	neoe				

American College Health Association					
1362 Mellon Road, Suite 180	November 7, 2014				
Hanover, MD 21076	FREQUENCY REPORT				
(410) 859-1500	Number of Surveys (n) =	9570	P & W	Surveys	
www.acha.org					

41B8. Within the last 12 months, have you been diagnosed or treated by a professional for the following: Repetitive stress injury (e.g., carnal tunnel syndrome)?

Repetitive stress	s injury (e.g., ca	rpai tunn	ei synarom	e)?					
	Male		Female	•	Unkno	wn	Total		
	Freq.	Pct.	Freq.	Pct.	Freq.	Pct.	Freq.	Pct.	
1 No	3754	99	5423	97	71	96	9,270	97.8	
2 Yes	55	1	147	3	3	4	207	2.2	
Valid responses =	3809	40	5570	59	74	1	9,477	99.0	
Invalid responses	s include no resp	onse or m	ultiple respo	inses.					

41B9. Within the last 12 months, have you been diagnosed or treated by a professional for the following: Sinus infection?

	Male		Female)	Unkno	wn	Total	
	Freq.	Pct.	Freq.	Pct.	Freq.	Pct.	Freq.	Pct.
1 No	3523	92	4686	84	63	85	8,289	87.4
2 Yes	290	8	888	16	11	15	1,196	12.6 📩
Valid responses =	3813	40	5574	59	74	1	9,485	99.1

Invalid responses include no response or multiple responses.

41B10. Within the last 12 months, have you been diagnosed or treated by a professional for the following: Strep throat?

Suepunoar								
-	Male		Female	•	Unkno	wn	Total	
	Freq.	Pct.	Freq.	Pct.	Freq.	Pct.	Freq.	Pct.
1 No	3666	96	5234	94	72	96	8,993	94.9
2 Yes	143	4	335	6	3	4	484	5.1 🔲
Valid responses =	3809	40	5569	59	75	1	9,477	99.0
Invalid responses inc	ludo no roco	onco or m	ultiple record	neoe				

Invalid responses include no response or multiple responses.

41B11. Within the last 12 months, have you been diagnosed or treated by a professional for the following: Tuberculosis?

	Male		Female)	Unkno	wn	Total		
	Freq.	Pct.	Freq.	Pct.	Freq.	Pct.	Freq.	Pct.	
1 No	3785	100	5545	100	74	100	9,427	99.6	
2 Yes	19	1	17	0	0	0	37	0.4	
Valid responses =	3804	40	5562	59	74	1	9,464	98.9	
1 P.1 P.1			112 1						

Invalid responses include no response or multiple responses.

41B12. Within the last 12 months, have you been diagnosed or treated by a professional for the following: Urinary tract infection?

ormary tract miccu	0111								
	Male		Female	•	Unknow	wn	Total		
	Freq.	Pct.	Freq.	Pct.	Freq.	Pct.	Freq.	Pct.	
1 No	3750	99	4850	88	68	92	8,689	92.4	
2 Yes	29	1	681	12	6	8	719	7.6 🗖	
Valid responses =	3779	40	5531	59	74	1	9,408	98.3	
the set of the second sec	deside and service		ultiple is a second						

Invalid responses include no response or multiple responses.

42. On how many of the past 7 days did you get enough sleep so that you felt rested when you woke up in the morning?

	Male		Female	•	Unkno	wn	Total	
	Freq.	Pct.	Freq.	Pct.	Freq.	Pct.	Freq.	Pct.
1 0 days	263	7	467	8	9	12	739	7.8
2 1 day	341	9	596	11	3	4	942	9.9
3 2 days	567	15	911	16	17	23	1,503	15.8
4 3 days	584	15	886	16	11	15	1,483	15.6
5 4 days	642	17	899	16	15	20	1,561	16.4
6 5 days	683	18	950	17	3	4	1,640	17.2
7 6 days	422	11	519	9	9	12	952	10.0
8 7 days	323	8	364	7	7	10	695	7.3
Valid responses =	3825	40	5592	59	74	1	9,515	99.4

American College Health Association					
1362 Mellon Road, Suite 180	November 7, 2014				
Hanover, MD 21076	FREQUENCY REPORT				
(410) 859-1500	Number of Surveys (n) =	9570	P & W	Surveys	
www.acha.org					

43. In the past 7 days, how much of a problem have you had with sleepiness during your daytime activities?

	Male		Female	•	Unkno	wn	Total	
	Freq.	Pct.	Freq.	Pct.	Freq.	Pct.	Freq.	Pct.
1 No problem at all	691	18	709	13	9	12	1,410	14.8
2 A little problem	1987	52	2958	53	43	57	5,001	52.5
3 More than a little problem	736	19	1208	22	15	20	1,964	20.6
4 A big problem	319	8	509	9	5	7	836	8.8
5 A very big problem	91	2	216	4	3	4	312	3.3
Valid responses =	3824	40	5600	59	75	1	9,523	99.5
Invalid responses inc	luda na rasa	onso or m	ultinla respo	neae				

Invalid responses include no response or multiple responses.

44A. In the past 7 days, how often have you awaken too early in the morning and couldn't get back to sleep?

• • •	Male		Female	9	Unkno	wn	Total	•
	Freq.	Pct.	Freq.	Pct.	Freq.	Pct.	Freq.	Pct.
1 0 days	2181	57	2981	54	31	43	5,202	54.9
2 1 day	709	19	1043	19	13	18	1,771	18.7
3 2 days	441	12	697	13	17	24	1,158	12.2
4 3 days	201	5	339	6	6	8	547	5.8 💻
5 4 days	99	3	195	4	2	3	297	3.1 🗖
6 5 days	86	2	146	3	1	1	235	2.5 🗖
7 6 days	31	1	73	1	0	0	105	1.1 g
8 7 days	62	2	96	2	2	3	161	1.7
Valid responses =	3810	40	5570	59	72	1	9,476	99.0
	a includa na raca	onco or m	ultiple record	20000				

Invalid responses include no response or multiple responses.

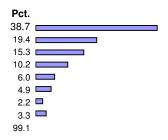
44B. In the past 7 days, how often have you felt tired, dragged out, or sleepy during the day?

• • •	Male		Female	•	Unkno	wn	Total
	Freq.	Pct.	Freq.	Pct.	Freq.	Pct.	Freq.
1 0 days	581	15	521	9	10	14	1,112
2 1 day	733	19	905	16	14	19	1,656
3 2 days	792	21	1053	19	11	15	1,856
4 3 days	608	16	931	17	17	23	1,565
5 4 days	410	11	713	13	6	8	1,133
6 5 days	354	9	634	11	4	5	995
7 6 days	133	4	317	6	6	8	458
8 7 days	205	5	504	9	6	8	717
Valid responses =	3816	40	5578	59	74	1	9,492

Invalid responses include no response or multiple responses.

44C. In the past 7 days, how often have you gone to bed because you could not stay awake any longer?

	Male		Female	•	Unkno	wn	Total
	Freq.	Pct.	Freq.	Pct.	Freq.	Pct.	Freq.
1 0 days	1724	45	1916	34	25	35	3673
2 1 day	738	19	1087	20	10	14	1,837
3 2 days	543	14	889	16	13	18	1,450
4 3 days	338	9	612	11	13	18	967
5 4 days	185	5	384	7	3	4	572
6 5 days	136	4	324	6	2	3	464
7 6 days	53	1	156	3	1	1	212
8 7 days	92	2	215	4	5	7	313
Valid responses =	3809	40	5583	59	72	1	9,488



Pct. 11.7 (17.4 (1

American College Health Association					
1362 Mellon Road, Suite 180	November 7, 2014				
Hanover, MD 21076	FREQUENCY REPORT				
(410) 859-1500	Number of Surveys (n) =	9570	P & W	Surveys	
www.acha.org					

44D. In the past 7 days, how often have you had an extremely hard time falling asleep?

	Male	Male		Female		Unknown				
	Freq.	Pct.	Freq.	Pct.	Freq.	Pct.	Freq.	Pct.		
1 0 days	2144	56	2819	50	38	52	5,011	52.7		
2 1 day	676	18	1040	19	8	11	1,728	18.2		
3 2 days	373	10	613	11	13	18	1,002	10.5		
4 3 days	230	6	390	7	4	6	627	6.6 🗖		
5 4 days	126	3	253	5	2	3	382	4.0 🗖		
6 5 days	105	3	191	3	4	6	302	3.2 🗖		
7 6 days	56	2	109	2	3	4	168	1.8 🗖		
8 7 days	105	3	178	3	1	1	285	3.0 🗖		
Valid responses =	3815	40	5593	59	73	1	9,505	99.3		

Invalid responses include no response or multiple responses.

45A1. Within the last 12 months, have any of the following affected your academic performance:

Alconol use?									
	Male		Female)	Unkno	wn	Total		
	Freq.	Pct.	Freq.	Pct.	Freq.	Pct.	Freq.	Pct.	
1 This did not happen to me, N/A	2413	63	3784	68	55	76	6,265	65.9	
2 Exprd, academics not affected	1335	35	1749	31	15	21	3,108	32.7	
3 Received lower grade exam	32	1	36	1	1	1	70	0.7 🛚	
4 Received lower grade course	23	1	10	0	1	1	35	0.4	
5 Received incomplete/dropped	1	0	2	0	0	0	3	0.0	
6 Significant disruption thesis	18	1	8	0	0	0	26	0.3 I	
Valid responses =	3822	40	5589	59	72	1	9,507	99.3	
استامها ممصمصها الماليين ا			مممعه مامانات						

Invalid responses include no response or multiple responses.

45A2. Within the last 12 months, have any of the following affected your academic performance:

Allergies?	-		-	-		•			
-	Male		Female	•	Unkno	wn	Total		
	Freq.	Pct.	Freq.	Pct.	Freq.	Pct.	Freq.	Pct.	
1 This did not happen to me, N/A	3081	81	4177	75	55	76	7,330	77.2	
2 Exprd, academics not affected	683	18	1314	24	15	21	2,016	21.2	
3 Received lower grade exam	27	1	50	1	0	0	78	0.8	
4 Received lower grade course	10	0	10	0	0	0	21	0.2	
5 Received incomplete/dropped	1	0	2	0	1	1	4	0.0	
6 Significant disruption thesis	15	0	25	0	1	1	42	0.4	
Valid responses =	3817	40	5578	59	72	1	9,491	99.2	
			102 1						

Invalid responses include no response or multiple responses.

45A3. Within the last 12 months, have any of the following affected your academic performance: Anxiety?

Analety								
	Male		Female	9	Unkno	wn	Total	
	Freq.	Pct.	Freq.	Pct.	Freq.	Pct.	Freq.	Pct.
1 This did not happen to me, N/A	2427	64	2719	49	42	58	5,196	54.8
2 Exprd, academics not affected	918	24	1929	35	16	22	2,872	30.3
3 Received lower grade exam	213	6	486	9	4	6	705	7.4 🛄
4 Received lower grade course	90	2	136	2	4	6	231	2.4 🗖
5 Received incomplete/dropped	30	1	58	1	2	3	91	1.0
6 Significant disruption thesis	136	4	247	4	4	6	390	4.1 🗖
Valid responses =	3814	40	5575	59	72	1	9,485	99.1
Invalid responses includ	o no roon	onco or m	ultiple record	00000				

American College Health Association					
1362 Mellon Road, Suite 180	November 7, 2014				
Hanover, MD 21076	FREQUENCY REPORT				
(410) 859-1500	Number of Surveys (n) =	9570	P & W	Surveys	
www.acha.org					

45A4. Within the last 12 months, have any of the following affected your academic performance: Assault (physical)?

Assault (physical)?									
	Male		Female	•	Unkno	wn	Total		
	Freq.	Pct.	Freq.	Pct.	Freq.	Pct.	Freq.	Pct.	
1 This did not happen to me, N/A	3729	98	5490	99	67	94	9,304	98.3	
2 Exprd, academics not affected	68	2	61	1	3	4	136	1.4	
3 Received lower grade exam	6	0	5	0	0	0	12	0.1 I	
4 Received lower grade course	2	0	2	0	1	1	6	0.1	
5 Received incomplete/dropped	1	0	0	0	0	0	1	0.0	
6 Significant disruption thesis	4	0	4	0	0	0	8	0.1	
Valid responses =	3810	40	5562	59	71	1	9,467	98.9	
Invalid recogness includ	la na rach	onco or m	ultiple record	0000					

Invalid responses include no response or multiple responses.

45A5. Within the last 12 months, have any of the following affected your academic performance:

Assault (sexual)?			· ·			•		
	Male		Female	•	Unkno	wn	Total	
	Freq.	Pct.	Freq.	Pct.	Freq.	Pct.	Freq.	Pct.
1 This did not happen to me, N/A	3746	99	5452	98	68	94	9,285	98.3 🗖
2 Exprd, academics not affected	45	1	85	2	2	3	134	1.4
3 Received lower grade exam	5	0	5	0	1	1	13	0.1
4 Received lower grade course	1	0	5	0	1	1	7	0.1
5 Received incomplete/dropped	1	0	2	0	0	0	4	0.0
6 Significant disruption thesis	2	0	5	0	0	0	7	0.1
Valid responses =	3800	40	5554	59	72	1	9,450	98.7

Invalid responses include no response or multiple responses.

45A6. Within the last 12 months, have any of the following affected your academic performance:

Attention Deficit and Hyperactivity Disorder (ADHD)?

	Male			•	Unknown		Total	
	Freq.	Pct.	Freq.	Pct.	Freq.	Pct.	Freq.	Pct.
1 This did not happen to me, N/A	3483	91	5166	93	61	86	8,728	92.2 💻
2 Exprd, academics not affected	167	4	203	4	6	9	378	4.0 🗖
3 Received lower grade exam	66	2	88	2	1	1	158	1.7 🛛
4 Received lower grade course	41	1	51	1	1	1	93	1.0
5 Received incomplete/dropped	8	0	6	0	0	0	14	0.1
6 Significant disruption thesis	44	1	50	1	2	3	97	1.0
Valid responses =	3809	40	5564	59	71	1	9,468	98.9
بالمعا ممممم المالية المالية المالية			مممعه مامالات					

Invalid responses include no response or multiple responses.

45A7. Within the last 12 months, have any of the following affected your academic performance:

Cold/Flu/Sore throat?			0			•			
	Male		Female)	Unkno	wn	Total		
	Freq.	Pct.	Freq.	Pct.	Freq.	Pct.	Freq.	Pct.	
1 This did not happen to me, N/A	2340	61	2737	49	44	62	5,130	54.1	
2 Exprd, academics not affected	1253	33	2385	43	20	28	3,667	38.7	J
3 Received lower grade exam	139	4	313	6	5	7	461	4.9 🗖	
4 Received lower grade course	31	1	46	1	2	3	80	0.8 🛛	
5 Received incomplete/dropped	0	0	10	0	0	0	10	0.1	
6 Significant disruption thesis	52	1	80	1	0	0	133	1.4	
Valid responses =	3815	40	5571	59	71	1	9,481	99.1	
Invalid responses includ	o no roco	onco or m	ultiple record	neoe					

American College Health Association1362 Mellon Road, Suite 180November 7, 2014Hanover, MD 21076FREQUENCY REPORT(410) 859-1500Number of Surveys (n) = 9570 P & W Surveyswww.acha.orgSurveys (n) = 9570 P & W Surveys

45A8. Within the last 12 months, have any of the following affected your academic performance:

Concern for a troubled	friend or	' family m	ember?					
	Male	-	Female	•	Unkno	wn	Total	
	Freq.	Pct.	Freq.	Pct.	Freq.	Pct.	Freq.	Pct.
1 This did not happen to me, N/A	2822	74	3407	61	48	68	6,286	66.4
2 Exprd, academics not affected	756	20	1702	31	21	30	2,490	26.3
3 Received lower grade exam	115	3	251	5	1	1	370	3.9 🗖
4 Received lower grade course	42	1	81	2	1	1	124	1.3 🛛
5 Received incomplete/dropped	11	0	14	0	0	0	26	0.3
6 Significant disruption thesis	58	2	113	2	0	0	171	1.8 🔲
Valid responses =	3804	40	5568	59	71	1	9,467	98.9
Invalid responses includ	a na raan	onoo or m	ultiple reeps					

Invalid responses include no response or multiple responses.

45B1. Within the last 12 months, have any of the following affected your academic performance:

Chronic health problem	n or serio	us illnes	s (e.g. diabe	etes, asth	ma, cance	r)?			
	Male		Female)	Unkno	wn	Total		
	Freq.	Pct.	Freq.	Pct.	Freq.	Pct.	Freq.	Pct.	
1 This did not happen to me, N/A	3532	93	4835	87	64	90	8,448	89.2	
2 Exprd, academics not affected	201	5	487	9	4	6	698	7.4 📩	
3 Received lower grade exam	22	1	79	1	2	3	104	1.1 🛛	
4 Received lower grade course	17	0	53	1	1	1	71	0.7	
5 Received incomplete/dropped	4	0	26	1	0	0	30	0.3	
6 Significant disruption thesis	33	1	91	2	0	0	124	1.3 🛯	
Valid responses =	3809	40	5571	59	71	1	9,475	99.0	
امتيا مممم ممر المالمين المالية المتعادية			ممممه مامانات						

Invalid responses include no response or multiple responses.

45B2. Within the last 12 months, have any of the following affected your academic performance: Chronic pain?

-	Male		Female	•	Unkno	wn	Total	
	Freq.	Pct.	Freq.	Pct.	Freq.	Pct.	Freq.	Pct.
1 This did not happen to me, N/A	3496	92	4910	88	63	89	8,486	89.5
2 Exprd, academics not affected	245	6	489	9	4	6	742	7.8 🗖
3 Received lower grade exam	28	1	73	1	2	3	105	1.1 🛛
4 Received lower grade course	12	0	35	1	1	1	49	0.5
5 Received incomplete/dropped	2	0	5	0	0	0	7	0.1
6 Significant disruption thesis	30	1	57	1	1	1	88	0.9
Valid responses =	3813	40	5569	59	71	1	9,477	99.0
أمريا مممم معرفا المالين ألار المراجع			ممممه مامانات					

Invalid responses include no response or multiple responses.

45B3. Within the last 12 months, have any of the following affected your academic performance:

Death of a friend or far	nily mem	ber?	-	-					
	Male		Female	•	Unkno	wn	Total		
	Freq.	Pct.	Freq.	Pct.	Freq.	Pct.	Freq.	Pct.	
1 This did not happen to me, N/A	3303	87	4549	82	64	91	7,934	83.9	
2 Exprd, academics not affected	393	10	765	14	3	4	1,164	12.3 📩	
3 Received lower grade exam	49	1	118	2	0	0	170	1.8 🛛	
4 Received lower grade course	21	1	48	1	1	1	70	0.7	
5 Received incomplete/dropped	7	0	19	0	0	0	26	0.3	
6 Significant disruption thesis	30	1	56	1	2	3	88	0.9	
Valid responses =	3803	40	5555	59	70	1	9,452	98.8	

American College Health Association1362 Mellon Road, Suite 180November 7, 2014Hanover, MD 21076FREQUENCY REPORT(410) 859-1500Number of Surveys (n) = 9570 P & W Surveyswww.acha.orgSurveys (n) = 9570 P & W Surveys

45B4. Within the last 12 months, have any of the following affected your academic performance:

Depression?								
	Male		Female)	Unkno	wn	Total	
	Freq.	Pct.	Freq.	Pct.	Freq.	Pct.	Freq.	Pct.
1 This did not happen to me, N/A	2975	78	4075	73	59	83	7,120	75.3
2 Exprd, academics not affected	508	13	928	17	7	10	1,448	15.3 💶 🗖
3 Received lower grade exam	122	3	216	4	2	3	345	3.7 🗖
4 Received lower grade course	74	2	119	2	1	1	194	2.1 🗖
5 Received incomplete/dropped	12	0	34	1	1	1	47	0.5
6 Significant disruption thesis	112	3	182	3	1	1	298	3.2 🗖
Valid responses =	3803	40	5554	59	71	1	9,452	98.8
Invalid responses includ	o no roon	onco or m	ultiple record					

Invalid responses include no response or multiple responses.

45B5. Within the last 12 months, have any of the following affected your academic performance:

Discrimination (e.g., homophobia, racism, sexism)? Unknown Total Male Female Freq. Pct. Freq. Pct. Freq. Pct. Freq. Pct. 1 This did not happen to me, N/A 3588 94 5165 93 62 89 8,825 93.3 2 Exprd, academics not affected 5 5 5.6 🗖 186 331 6 7 532 3 Received lower grade exam 0 2 15 22 0 3 40 0.4 I 4 Received lower grade course 0 0 0 8 16 0 26 0.3 I 5 Received incomplete/dropped 1 0 6 0 0 0 8 0.1 6 Significant disruption thesis 12 0 18 0 31 0.3 | 1 1 Valid responses = 3810 40 5558 59 70 1 9,462 98.9

Invalid responses include no response or multiple responses.

45B6. Within the last 12 months, have any of the following affected your academic performance: Drug use?

Diug use:								
-	Male	Female		•	Unkno	wn	Total	
	Freq.	Pct.	Freq.	Pct.	Freq.	Pct.	Freq.	Pct.
1 This did not happen to me, N/A	3591	94	5382	97	69	99	9,058	95.7
2 Exprd, academics not affected	191	5	164	3	1	1	362	3.8 🗖
3 Received lower grade exam	14	0	7	0	0	0	22	0.2
4 Received lower grade course	10	0	1	0	0	0	11	0.1 I
5 Received incomplete/dropped	0	0	2	0	0	0	2	0.0
6 Significant disruption thesis	4	0	5	0	0	0	9	0.1 I
Valid responses =	3810	40	5561	59	70	1	9,464	98.9
			102.0					

Invalid responses include no response or multiple responses.

45B7. Within the last 12 months, have any of the following affected your academic performance:

Eating disorder/proble	m? .		· ·			•		
	Male		Female	•	Unkno	wn	Total	
	Freq.	Pct.	Freq.	Pct.	Freq.	Pct.	Freq.	Pct.
1 This did not happen to me, N/A	3685	97	5273	95	65	93	9,040	95.6
2 Exprd, academics not affected	104	3	249	5	3	4	360	3.8 🗖
3 Received lower grade exam	12	0	14	0	1	1	29	0.3 I
4 Received lower grade course	5	0	4	0	1	1	10	0.1
5 Received incomplete/dropped	0	0	0	0	0	0	0	0.0
6 Significant disruption thesis	3	0	14	0	0	0	18	0.2
Valid responses =	3809	40	5554	59	70	1	9,457	98.8
Involid roopopoo includ	a na raan	onoo or m	ultiple reeps					

American College Health Association					
1362 Mellon Road, Suite 180	November 7, 2014				
Hanover, MD 21076	FREQUENCY REPORT				
(410) 859-1500	Number of Surveys (n) =	9570	P & W	Surveys	
<u>www.acha.org</u>					

45B8. Within the last 12 months, have any of the following affected your academic performance:

Finances?									
	Male	Male		•	Unkno	wn	Total		
	Freq.	Pct.	Freq.	Pct.	Freq.	Pct.	Freq.	Pct.	
1 This did not happen to me, N/A	2805	74	3801	68	51	72	6,670	70.5	
2 Exprd, academics not affected	844	22	1547	28	17	24	2,417	25.6	
3 Received lower grade exam	66	2	96	2	0	0	164	1.7 🛛	
4 Received lower grade course	34	1	32	1	2	3	68	0.7	
5 Received incomplete/dropped	8	0	8	0	1	1	17	0.2	
6 Significant disruption thesis	47	1	75	1	0	0	122	1.3 🛛	
Valid responses =	3804	40	5559	59	71	1	9,458	98.8	
Invalid responses includ	o no roon	onco or m	ultiple record	0000					

Invalid responses include no response or multiple responses.

45C1. Within the last 12 months, have any of the following affected your academic performance: Gambling?

Gambing								
-	Male		Female	•	Unknown		Total	
	Freq.	Pct.	Freq.	Pct.	Freq.	Pct.	Freq.	Pct.
1 This did not happen to me, N/A	3658	96	5522	99	68	96	9,270	97.7
2 Exprd, academics not affected	145	4	51	1	3	4	200	2.1 🛛
3 Received lower grade exam	9	0	3	0	0	0	13	0.1
4 Received lower grade course	4	0	1	0	0	0	5	0.1 I
5 Received incomplete/dropped	0	0	0	0	0	0	0	0.0
6 Significant disruption thesis	1	0	0	0	0	0	1	0.0
Valid responses =	3817	40	5577	59	71	1	9,489	99.2

Invalid responses include no response or multiple responses.

45C2. Within the last 12 months, have any of the following affected your academic performance: Homesickness?

I IUIIICSICKIICSS:								
	Male		Female	•	Unkno	wn	Total	
	Freq.	Pct.	Freq.	Pct.	Freq.	Pct.	Freq.	Pct.
1 This did not happen to me, N/A	3135	82	4349	78	56	79	7,557	79.7
2 Exprd, academics not affected	594	16	1095	20	12	17	1,706	18.0
3 Received lower grade exam	40	1	76	1	2	3	120	1.3 🛛
4 Received lower grade course	18	1	26	1	1	1	45	0.5
5 Received incomplete/dropped	3	0	1	0	0	0	4	0.0
6 Significant disruption thesis	22	1	22	0	0	0	44	0.5
Valid responses =	3812	40	5569	59	71	1	9,476	99.0
Invalid responses includ	o no roch	onco or m	ultiple record	0000				

Invalid responses include no response or multiple responses.

45C3. Within the last 12 months, have any of the following affected your academic performance:

Injury (e.g., fracture, sprain, strain, cut)?

		,,						
	Male		Female	Female		wn	Total	
	Freq.	Pct.	Freq.	Pct.	Freq.	Pct.	Freq.	Pct.
1 This did not happen to me, N/A	3350	88	4995	90	62	89	8,422	89.0
2 Exprd, academics not affected	382	10	469	8	5	7	862	9.1 📩
3 Received lower grade exam	32	1	35	1	2	3	72	0.8
4 Received lower grade course	12	0	14	0	1	1	27	0.3
5 Received incomplete/dropped	5	0	11	0	0	0	16	0.2
6 Significant disruption thesis	29	1	36	1	0	0	65	0.7
Valid responses =	3810	40	5560	59	70	1	9,464	98.9
Involid roononooo includ	la na raan	onoo or m	ultiple reeps					

American College Health Association November 7, 2014 1362 Mellon Road, Suite 180 Hanover, MD 21076 FREQUENCY REPORT (410) 859-1500 Number of Surveys (n) = P & W Surveys 9570 www.acha.org

45C4. Within the last 12 months, have any of the following affected your academic performance:

Internet use/computer	games?								
	Male		Female	•	Unkno	wn	Total		
	Freq.	Pct.	Freq.	Pct.	Freq.	Pct.	Freq.	Pct.	
1 This did not happen to me, N/A	2356	62	4153	75	58	82	6,581	69.5	
2 Exprd, academics not affected	1105	29	1146	21	11	16	2,269	24.0	
3 Received lower grade exam	191	5	165	3	1	1	359	3.8 🗖	
4 Received lower grade course	63	2	44	1	0	0	108	1.1 🛛	
5 Received incomplete/dropped	6	0	1	0	0	0	7	0.1	
6 Significant disruption thesis	85	2	58	1	1	1	144	1.5 🗖	
Valid responses =	3806	40	5567	59	71	1	9,468	98.9	
Invalid responses includ	a no rasn	oneo or m	ultiple respo	neae					

Invalid responses include no response or multiple responses.

45C5. Within the last 12 months, have any of the following affected your academic performance: Learning disability?

Learning usability?								
	Male		Female		Unkno	Unknown		
	Freq.	Pct.	Freq.	Pct.	Freq.	Pct.	Freq.	Pct.
1 This did not happen to me, N/A	3635	96	5328	96	69	97	9,049	96.0
2 Exprd, academics not affected	92	2	118	2	0	0	212	2.2 🛛
3 Received lower grade exam	35	1	47	1	2	3	86	0.9
4 Received lower grade course	21	1	29	1	0	0	52	0.6
5 Received incomplete/dropped	2	0	4	0	0	0	6	0.1 I
6 Significant disruption thesis	5	0	15	0	0	0	20	0.2
Valid responses =	3790	40	5541	59	71	1	9,425	98.5

Invalid responses include no response or multiple responses.

45C6. Within the last 12 months, have any of the following affected your academic performance:

Participation in extracurricular activities (e.g., campus clubs, organizations, athletics)?

	Male		Female	•	Unkno	wn	Total	
	Freq.	Pct.	Freq.	Pct.	Freq.	Pct.	Freq.	Pct.
1 This did not happen to me, N/A	2742	72	3999	72	58	83	6,813	72.1 💻
2 Exprd, academics not affected	909	24	1396	25	9	13	2,320	24.5 💻
3 Received lower grade exam	94	3	96	2	2	3	196	2.1 🗖
4 Received lower grade course	35	1	36	1	1	1	72	0.8
5 Received incomplete/dropped	1	0	4	0	0	0	5	0.1
6 Significant disruption thesis	23	1	25	0	0	0	48	0.5
Valid responses =	3804	40	5556	59	70	1	9,454	98.8
In the second			and the second second					

Invalid responses include no response or multiple responses.

45C7. Within the last 12 months, have any of the following affected your academic performance:

Pregnancy (yours or your partner's)?	Pregnancy	(vours or	vour partner	s)?
--------------------------------------	-----------	-----------	--------------	-----

	p							
	Male		Female	•	Unkno	wn	Total	
	Freq.	Pct.	Freq.	Pct.	Freq.	Pct.	Freq.	Pct.
1 This did not happen to me, N/A	3611	95	5391	97	69	96	9,092	95.9 🗖
2 Exprd, academics not affected	139	4	115	2	3	4	258	2.7 🛯
3 Received lower grade exam	28	1	25	0	0	0	55	0.6
4 Received lower grade course	9	0	8	0	0	0	17	0.2
5 Received incomplete/dropped	4	0	9	0	0	0	13	0.1
6 Significant disruption thesis	19	1	27	1	0	0	46	0.5
Valid responses =	3810	40	5575	59	72	1	9,481	99.1
Invalid responses includ	la na rach	onco or m	ultiple record					

American College Health Association1362 Mellon Road, Suite 180November 7, 2014Hanover, MD 21076FREQUENCY REPORT(410) 859-1500Number of Surveys (n) = 9570 P & W Surveyswww.acha.orgSurveys (n) = 9570 P & W Surveys

45C8. Within the last 12 months, have any of the following affected your academic performance: Relationship difficulties?

Relationship difficultie	s?							
	Male		Female)	Unkno	wn	Total	
	Freq.	Pct.	Freq.	Pct.	Freq.	Pct.	Freq.	Pct.
1 This did not happen to me, N/A	2758	73	3877	70	50	70	6,699	70.8
2 Exprd, academics not affected	809	21	1332	24	16	23	2,163	22.9
3 Received lower grade exam	113	3	195	4	2	3	313	3.3 🗖
4 Received lower grade course	45	1	64	1	1	1	111	1.2 🛛
5 Received incomplete/dropped	9	0	16	0	1	1	26	0.3
6 Significant disruption thesis	69	2	84	2	1	1	154	1.6
Valid responses =	3803	40	5568	59	71	1	9,466	98.9
Invalid responses includ	a no raso	onso or m	ultinla rasno	neee				

Invalid responses include no response or multiple responses.

45D1. Within the last 12 months, have any of the following affected your academic performance: Boommate difficulties?

nooninale unincullies								
	Male		Female)	Unkno	wn	Total	
	Freq.	Pct.	Freq.	Pct.	Freq.	Pct.	Freq.	Pct.
1 This did not happen to me, N/A	3204	84	4649	84	58	82	7,929	83.7
2 Exprd, academics not affected	518	14	801	14	10	14	1,333	14.1 💶
3 Received lower grade exam	47	1	73	1	2	3	124	1.3 🛛
4 Received lower grade course	16	0	17	0	1	1	34	0.4
5 Received incomplete/dropped	2	0	2	0	0	0	4	0.0
6 Significant disruption thesis	24	1	25	0	0	0	49	0.5
Valid responses =	3811	40	5567	59	71	1	9,473	99.0

Invalid responses include no response or multiple responses.

45D2. Within the last 12 months, have any of the following affected your academic performance:

Sexually transmitted disease/infection (STD/I)?

	Male		Female	•	Unkno	wn	Total	
	Freq.	Pct.	Freq.	Pct.	Freq.	Pct.	Freq.	Pct.
1 This did not happen to me, N/A	3738	98	5447	98	68	97	9,273	98.1
2 Exprd, academics not affected	63	2	88	2	1	1	154	1.6 🛽
3 Received lower grade exam	4	0	7	0	1	1	13	0.1
4 Received lower grade course	3	0	4	0	0	0	7	0.1 j
5 Received incomplete/dropped	0	0	0	0	0	0	1	0.0
6 Significant disruption thesis	1	0	2	0	0	0	3	0.0
Valid responses =	3809	40	5548	59	70	1	9,451	98.8

Invalid responses include no response or multiple responses.

45D3. Within the last 12 months, have any of the following affected your academic performance:

Sinus infection/Ear infection/Bronchitis/Strep throat?

	Male		Female		Unkno	wn	Total	
	Freq.	Pct.	Freq.	Pct.	Freq.	Pct.	Freq.	Pct.
1 This did not happen to me, N/A	3391	89	4506	81	62	87	7978	84.3 🗖
2 Exprd, academics not affected	355	9	891	16	8	11	1,255	13.3 📩
3 Received lower grade exam	38	1	98	2	0	0	140	1.5
4 Received lower grade course	10	0	19	0	0	0	29	0.3
5 Received incomplete/dropped	0	0	6	0	0	0	6	0.1
6 Significant disruption thesis	19	1	40	1	1	1	60	0.6
Valid responses =	3813	40	5560	59	71	1	9,468	98.9
أمريا مممم معرفا المالين والمتراجع			مممعه مامالات					

American College Health Association1362 Mellon Road, Suite 180November 7, 2014Hanover, MD 21076FREQUENCY REPORT(410) 859-1500Number of Surveys (n) = 9570 P & W Surveyswww.acha.orgSurveys (n) = 9570 P & W Surveys

45D4. Within the last 12 months, have any of the following affected your academic performance:

Sleep difficulties?								
	Male		Female)	Unkno	wn	Total	
	Freq.	Pct.	Freq.	Pct.	Freq.	Pct.	Freq.	Pct.
1 This did not happen to me, N/A	2255	59	2764	50	45	63	5,073	53.5
2 Exprd, academics not affected	1158	30	2144	39	21	30	3,336	35.2
3 Received lower grade exam	210	6	409	7	2	3	623	6.6 🗖
4 Received lower grade course	91	2	91	2	1	1	183	1.9 🗖
5 Received incomplete/dropped	7	0	13	0	1	1	21	0.2
6 Significant disruption thesis	95	3	147	3	1	1	243	2.6
Valid responses =	3816	40	5568	59	71	1	9,479	99.0
Invalid responses includ	la na rach	onco or m	ultiple record	0000				

Invalid responses include no response or multiple responses.

45D5. Within the last 12 months, have any of the following affected your academic performance:

011033:								
	Male		Female	•	Unkno	wn	Total	
	Freq.	Pct.	Freq.	Pct.	Freq.	Pct.	Freq.	Pct.
1 This did not happen to me, N/A	1411	37	1158	21	22	31	2,596	27.4
2 Exprd, academics not affected	1771	47	3234	58	36	51	5,053	53.4
3 Received lower grade exam	306	8	646	12	3	4	960	10.1
4 Received lower grade course	138	4	191	3	2	3	333	3.5 🗖
5 Received incomplete/dropped	24	1	34	1	3	4	61	0.6
6 Significant disruption thesis	160	4	302	5	5	7	467	4.9 🗖
Valid responses =	3810	40	5565	59	71	1	9,470	99.0
· · · · · · · · · · · · · · · · · · ·								

Invalid responses include no response or multiple responses.

45D6. Within the last 12 months, have any of the following affected your academic performance: Work?

WOIK:									
	Male		Female	•	Unkno	wn	Total		
	Freq.	Pct.	Freq.	Pct.	Freq.	Pct.	Freq.	Pct.	
1 This did not happen to me, N/A	2254	59	2681	48	34	49	4,981	52.8	
2 Exprd, academics not affected	1155	31	2263	41	23	33	3,447	36.6	
3 Received lower grade exam	200	5	335	6	5	7	545	5.8 💻	
4 Received lower grade course	90	2	117	2	5	7	213	2.3 🗖	
5 Received incomplete/dropped	14	0	18	0	0	0	32	0.3	
6 Significant disruption thesis	79	2	130	2	3	4	212	2.2 🗖	
Valid responses =	3792	40	5544	59	70	1	9,430	98.5	
Invalid reenance includ	a na raan	anaa ar m	ultiple reeps						

Invalid responses include no response or multiple responses.

45D7. Within the last 12 months, have any of the following affected your academic performance: Other?

Other:								
	Male		Female	•	Unkno	wn	Total	
	Freq.	Pct.	Freq.	Pct.	Freq.	Pct.	Freq.	Pct.
1 This did not happen to me, N/A	3478	97	4948	96	59	97	8,505	96.6
2 Exprd, academics not affected	50	1	86	2	1	2	138	1.6
3 Received lower grade exam	17	1	33	1	0	0	51	0.6
4 Received lower grade course	16	0	18	0	0	0	34	0.4
5 Received incomplete/dropped	3	0	14	0	1	2	18	0.2
6 Significant disruption thesis	14	0	45	1	0	0	60	0.7
Valid responses =	3578	41	5144	58	61	1	8,806	92.0
Invalid responses includ	o no roon	onco or m	ultiple record	0000				

American College Health Association-National College Health Assessment (ACHA-NCHA-II) Reference Group Data Report - Spring 2014 American College Health Association Graduates

American College Health Association					
1362 Mellon Road, Suite 180	November 7, 2014				
Hanover, MD 21076	FREQUENCY REPORT				
(410) 859-1500	Number of Surveys (n) =	9570	P & W	Surveys	
www.acha.org				-	

46. How old are you?

	Male		Female	1	Unknov	wn	Total		
Age (Years)	Freq.	Pct.	Freq.	Pct.	Freq.	Pct.	Freq.	Pct.	
18	3	0	0	0	0	0	3	0.0	
19	0	0	3	0	0	0	3	0.0	
20	1	0	8	0	0	0	9	0.1 I	
21	28	1	42	1	0	0	70	0.7 🛛	
22	200	5	361	7	2	3	564	5.9	
23	432	11	730	13	6	9	1,171	12.3	
24	475	13	745	13	6	9	1,229	12.9	
25	452	12	630	11	5	8	1,087	11.5	
26	353	9	503	9	5	8	866	9.1	
27	341	9	470	8	3	5	816	8.6	
28	266	7	378	7	5	8	651	6.9	
29	227	6	247	4	4	6	479	5.0	
30	186	5	213	4	1	2	401	4.2	
31	127	3	171	3	5	8	304	3.2	
GE 32	722	19	1092	20	22	34	1,840	19.4	
Valid responses =	3813	40	5593	59	64	1	9,493	99.2	
Invalid responses in	nclude no resp	onse or m	ultiple respo	nses.					

	Mean	Median	Std Dev	Min	Max
Male	28.15	26.00	6.37	18.00	73.00
Female	28.35	26.00	7.17	19.00	74.00
Overall	28.30	26.00	6.89	18.00	74.00

47. What is your gender?

	Male		Female		Unkno	wn	Total		
	Freq.	Pct.	Freq.	Pct.	Freq.	Pct.	Freq.	Pct.	
1 Female	0	0	5622	100	0	0	5,622	58.7	
2 Male	3841	100	0	0	0	0	3,841	40.1	
3 Transgender	0	0	0	0	0	0	24	0.3	
Valid responses =	3841	40	5622	59	83	1	9,570	100.0	
المعمممية المالية المتعادية			معممهم واحتلاب						

Invalid responses include no response or multiple responses.

48. What is your sexual orientation?

-	Male		Female		Unknown		Total	
	Freq.	Pct.	Freq.	Pct.	Freq.	Pct.	Freq.	Pct.
1 Heterosexual	3462	91	5097	91	55	97	8,620	91.0 🗖
2 Gay/Lesbian	219	6	148	3	0	0	373	3.9 🗖
3 Bisexual	83	2	258	5	2	4	350	3.7 🗖
4 Unsure	46	1	83	2	0	0	134	1.4 🛛
Valid responses =	3810	40	5586	59	57	1	9,477	100.0

Invalid responses include no response or multiple responses.

49. Height in inches?

	Male		Female	•	Unkno	wn	Total	
Inches	Freq.	Pct.	Freq.	Pct.	Freq.	Pct.	Freq.	Pct.
low-36	0	0	0	0	0	0	0	0.0
37-48	0	0	1	0	0	0	1	0.0
49-60	4	0	196	4	2	3	202	2.1 🛛
61-72	2891	76	5302	96	66	93	8,281	87.9
73-84	880	23	38	1	3	4	922	9.8 📩
GE 85	9	0	5	0	0	0	14	0.1
Valid responses =	3784	40	5542	59	71	1	9,420	98.4
Invalid responses	include no resp	onse or m	ultiple respo	nses				

	Mean	Median	Std Dev	Min	Max
Male	70.48	70.00	3.19	57.00	99.00
Female	65.17	65.00	2.99	48.00	102.00
Overall	67.32	67.00	4.02	48.00	102.00

American College Health Association					
1362 Mellon Road, Suite 180	November 7, 2014				
Hanover, MD 21076	FREQUENCY REPORT				
(410) 859-1500	Number of Surveys (n) =	9570	P & W	Surveys	
www.acha.org					

50. What is your weight in p	ounds?							
	Male		Female	•	Unkno	wn	Total	
Pounds	Freq.	Pct.	Freq.	Pct.	Freq.	Pct.	Freq.	Pct.
0-50	0	0	0	0	0	0	0	0.0
51-100	11	0	133	2	1	1	146	1.5 🛛
101-150	870	23	3618	65	30	42	4,528	47.9
151-200	2180	57	1435	26	32	45	3,657	38.7
201-250	591	16	269	5	7	10	868	9.2
251-300	120	3	73	1	1	1	195	2.1 🗖
301-350	23	1	19	0	0	0	42	0.4
351-400	7	0	4	0	0	0	11	0.1 I
401-450	1	0	2	0	0	0	3	0.0
GE 451	0	0	0	0	0	0	0	0.0
Valid responses =	3803	40	5553	59	71	1	9,450	98.7

Valid responses = 3803 40 5553 59 Invalid responses include no response or multiple responses.

	Mean	Median	Std Dev	Min	Max
Male	177.81	172.0	36.58	65.00	405.00
Female	146.56	140.0	35.70	53.00	425.00
Overall	159.27	152.0	39.16	53.00	425.00

51. What is your year in school?

	Male Female U		Unkno	wn	Total				
	Freq.	Pct.	Freq.	Pct.	Freq.	Pct.	Freq.	Pct.	
1 1st year undergraduate	0	0	0	0	0	0	0	0.0	
2 2nd year undergraduate	0	0	0	0	0	0	0	0.0	
3 3rd year undergraduate	0	0	0	0	0	0	0	0.0	
4 4th year undergraduate	0	0	0	0	0	0	0	0.0	
5 5th year or more undergraduate	0	0	0	0	0	0	0	0.0	
6 Graduate or professional	3841	100	5622	100	83	100	9,570	100.0	
7 Not seeking a degree	0	0	0	0	0	0	0	0.0	
8 Other	0	0	0	0	0	0	0	0.0	
Valid responses =	3841	40	5622	59	83	1	9,570	100.0	
· · · · · · · · · · · · · · · · · · ·									

Invalid responses include no response or multiple responses.

52. What is your enrollment status?

	Male		Female		Unknown		Total			
	Freq.	Pct.	Freq.	Pct.	Freq.	Pct.	Freq.	Pct.		
1 Full-time	3417	89	4673	84	68	83	8,180	86.0		
2 Part-time	376	10	855	15	14	17	1,245	13.1 📩		
3 Other	33	1	59	1	0	0	92	1.0		
Valid responses =	3826	40	5587	59	82	1	9,517	99.4		
Invalid responses in	nclude no resp	onse or m	ultiple respo	nses.						

53. Have you transferred to this college or university within the last 12 months?

	Male		Female		Unknown		Total	
	Freq.	Pct.	Freq.	Pct.	Freq.	Pct.	Freq.	Pct.
1 No	3052	80	4537	81	66	84	7,673	80.7
2 Yes	770	20	1042	19	13	17	1,831	19.3
Valid responses =	3822	40	5579	59	79	1	9,504	99.3
	- the standard second second		and the first second second					

Invalid responses include no response or multiple responses.

54. How do you usually describe yourself?	

	Male	Male		Female		Unknown		
	Freq.	Pct.	Freq.	Pct.	Freq.	Pct.	Freq.	Pct.
White	2442	64	3947	70	41	49	6,449	67.4
Black or African American	135	4	306	5	12	15	454	4.7 🗖
Hispanic or Latino/a	241	6	376	7	3	4	622	6.5 🗖
Asian or Pacific Islander	1010	26	972	17	17	21	2,000	20.9
American Indian or Alaskan	42	1	81	1	0	0	123	1.3 🛛
Biracial or Multi racial	92	2	176	3	2	2	274	2.9 🗖
Other	138	4	133	2	3	4	280	2.9 🗖

all responses and blanks: since multiple responses were possible, more than 100% may be included. Valid responses =

American College Health Association				
1362 Mellon Road, Suite 180	November 7, 2014			
Hanover, MD 21076	FREQUENCY REPORT			
(410) 859-1500	Number of Surveys (n) =	9570	P & W	Surveys
www.acha.org				-

55. Are you an international student?

-	Male		Female		Unknown		Total		
	Freq.	Pct.	Freq.	Pct.	Freq.	Pct.	Freq.	Pct.	
1 No	2642	69	4565	82	61	80	7,289	77.1	
2 Yes	1167	31	985	18	15	20	2,170	22.9	
Valid responses =	3809	40	5550	59	76	1	9,459	98.8	
Invalid responses incl	ude no resp	onse or m	ultiple respo	onses.					

56. What is your relationship status?

	Male	Male		•	Unknown		Total		
	Freq.	Pct.	Freq.	Pct.	Freq.	Pct.	Freq.	Pct.	
1 Not in a relationship	1353	35	1755	31	25	33	3,141	33.0	
2 In relationship not living togethe	1071	28	1676	30	23	30	2,776	29.1	
3 In relationship living together	1401	37	2174	39	29	38	3,614	37.9	
Valid responses =	3825	40	5605	59	77	1	9,531	99.6	
Invalid responses includ	e no respo	onse or m	ultiple respo	inses.					

57. What is you marital status?

······································	Male		Female		Unknown		Total		
	Freq.	Pct.	Freq.	Pct.	Freq.	Pct.	Freq.	Pct.	
1 Single	2567	67	3847	69	48	62	6,477	67.8	
2 Married/Partnered	1166	30	1502	27	25	32	2,697	28.2	
3 Separated	17	0	29	1	1	1	47	0.5	
4 Divorced	51	1	172	3	3	4	229	2.4	
5 Other	36	1	59	1	1	1	98	1.0	
Valid responses =	3837	40	5609	59	78	1	9,548	99.8	

Invalid responses include no response or multiple responses.

58. Where do you currently live?

	Male		Female		Unkno	Unknown		
	Freq.	Pct.	Freq.	Pct.	Freq.	Pct.	Freq.	Pct.
1 Campus residence hall	174	5	186	3	2	3	362	3.8 🗖
2 Fraternity or sorority house	15	0	4	0	0	0	21	0.2
3 Other college/university housin	330	9	267	5	3	4	600	6.3 🗖
4 Parent/guardian's house	131	3	325	6	4	5	460	4.8 🗖
5 Other off-campus housing	2886	75	4243	76	63	80	7,212	75.6
6 Other	297	8	582	10	7	9	888	9.3 📩
Valid responses =	3833	40	5607	59	79	1	9,543	99.7
	-							

Invalid responses include no response or multiple responses.

59. Are you a member of a social	fraternity	or soror	ity?					
	Male		Female	1	Unknow	wn	Total	
	Freq.	Pct.	Freq.	Pct.	Freq.	Pct.	Freq.	Pct.
1 No	3540	93	5187	93	73	95	8,823	93.1
2 Yes	262	7	387	7	4	5	654	6.9 🗖
Valid responses =	3802	40	5574	59	77	1	9,477	99.0

Invalid responses include no response or multiple responses.

60. How many hours a week do you work for pay?

-	Male		Female		Unkno	wn	Total	al		
	Freq.	Pct.	Freq.	Pct.	Freq.	Pct.	Freq.	Pct.		
1 0 hours	1379	36	1724	31	30	39	3,140	33.1		
2 1 - 9 hours	278	7	574	10	4	5	857	9.0		
3 10 - 19 hours	495	13	767	14	9	12	1,272	13.4		
4 20 - 29 hours	536	14	890	16	9	12	1,443	15.2		
5 30 - 39 hours	122	3	295	5	3	4	422	4.4		
6 40 hours	404	11	675	12	15	20	1,095	11.5		
7 more than 40 hours	591	16	656	12	7	9	1,257	13.3		
Valid responses =	3805	40	5581	59	77	1	9,486	99.1		

American College Health Association					
1362 Mellon Road, Suite 180	November 7, 2014				
Hanover, MD 21076	FREQUENCY REPORT				
(410) 859-1500	Number of Surveys (n) =	9570	P & W	Surveys	
www.acha.org				-	

61. How many hours a week do you volunteer?

	Male		Female		Unknown		Total	
	Freq.	Pct.	Freq.	Pct.	Freq.	Pct.	Freq.	Pct.
1 0 hours	2484	66	3361	61	47	60	5,905	62.7
2 1 - 9 hours	1093	29	1759	32	26	33	2,888	30.7
3 10 - 19 hours	124	3	213	4	3	4	341	3.6
4 20 - 29 hours	45	1	122	2	2	3	169	1.8
5 30 - 39 hours	7	0	30	1	0	0	37	0.4
6 40 hours	16	0	16	0	0	0	32	0.3
7 more than 40 hours	20	1	22	0	0	0	42	0.4
Valid responses =	3789	40	5523	59	78	1	9,414	98.4
Invalid responses	includo no rosp	onco or m	ultiple record	0000				

Invalid responses include no response or multiple responses.

62. What is your primary source of health insurance?

	Male		Female		Unknown		Total		
	Freq.	Pct.	Freq.	Pct.	Freq.	Pct.	Freq.	Pct.	
1 College/university sponsored p	1991	52	2190	39	29	36	4,222	44.3	
2 Parents' plan	738	19	1439	26	16	20	2,195	23.0	
3 Another plan	949	25	1726	31	30	38	2,713	28.5	
4 Don't have health insurance	128	3	222	4	4	5	356	3.7 🗖	
5 Not sure if I have insurance	24	1	25	0	1	1	50	0.5	
Valid responses =	3830	40	5602	59	80	1	9,536	99.6	
Invalid responses includ	o no roch	onco or m	ultipla rospo	neoe					

Invalid responses include no response or multiple responses.

63. What is your approximate cumulative grade point average?

	Male		Female	9	Unkno	wn	Total	
	Freq.	Pct.	Freq.	Pct.	Freq.	Pct.	Freq.	Pct.
1 A	2606	68	3931	70	51	66	6,609	69.5
2 B	985	26	1354	24	20	26	2,361	24.8
3 C	60	2	83	2	2	3	146	1.5 🛛
4 D/F	4	0	3	0	0	0	7	0.1
5 N/A	161	4	222	4	4	5	387	4.1 🗖
Valid responses =	3816	40	5593	59	77	1	9,510	99.4
Involid rooponoo	a includa na raan	onoo or m	ultiple reeps					

Invalid responses include no response or multiple responses.

64A. In the last 12 months, have you participated in organized college athletics at any of the following levels: Varsity?

varsity?									
	Male		Female)	Unkno	wn	Total		
	Freq.	Pct.	Freq.	Pct.	Freq.	Pct.	Freq.	Pct.	
1 No	3723	98	5508	99	74	99	9,328	98.5	
2 Yes	70	2	66	1	1	1	138	1.5 🛛	
Valid responses =	3793	40	5574	59	75	1	9,466	98.9	
Invalid responses	s include no resp	onse or m	ultinle respo	nses					

Invalid responses include no response or multiple responses.

64B. In the last 12 months, have you participated in organized college athletics at any of the following levels:

Ciup sports?								
	Male		Female)	Unkno	wn	Total	
	Freq.	Pct.	Freq.	Pct.	Freq.	Pct.	Freq.	Pct.
1 No	3492	92	5378	97	70	95	8,963	94.7
2 Yes	306	8	194	4	4	5	505	5.3 🗖
Valid responses =	3798	40	5572	59	74	1	9,468	98.9
Invalid responses in	cluda na rasn	oneo or m	ultinla respo	neee				

Invalid responses include no response or multiple responses.

64C. In the last 12 months, have you participated in organized college athletics at any of the following levels: Intramurals?

ind amarais.								
	Male		Female	1	Unknow	wn	Total	
	Freq.	Pct.	Freq.	Pct.	Freq.	Pct.	Freq.	Pct.
1 No	2973	78	5040	91	64	85	8,097	85.7
2 Yes	817	22	514	9	11	15	1,346	14.3
Valid responses =	3790	40	5554	59	75	1	9,443	98.7

	American College H Reference Group Da American College Heal	ata Report	t - Sprir			lealth Ass raduates	essment (A	CHA-NC	HA-II)		
	1362 Mellon Road, Sui				N	ovember 7,	2014				
	Hanover, MD 21076					REQUENC					
	(410) 859-1500						Surveys (n)	=	9570	P & W	Surveys
	www.acha.org						, , ,				,
5A. Do y	ou have any of the foll Attention Deficit and		ity Disord	ler (ADHD)?							
		Male		Female		Unknow		Total			
		Freq.	Pct.	Freq.	Pct.	Freq.	Pct.	Freq.	Pct.		
l No		3557	93	5279	95	67	89	8,923	93.9		
Yes		263	7	308	6	8	11	583			
alid resp		3820	40	5587	59	75	1	9,506	99.3		
	Invalid responses inclu	ide no respo	onse or m	ultiple respon	ises.						
5B Dov	ou have any of the foll	owing									
	Chronic illness (e.g.,		betes. au	ito-immune d	disorder	's)?					
		Male		Female		Unknov	wn	Total			
		Freq.	Pct.	Freq.	Pct.	Freq.	Pct.	Freq.	Pct.		
No		3669	96	5119	92	74	95	8,882	93.4		
2 Yes		152	4	463	8	4	5	623			
/alid resp	oonses =	3821	40	5582	59	78	1	9505	99.3		
·	Invalid responses inclu	ide no respo	onse or m	ultiple respon	ises.						
5C. Do y	ou have any of the foll										
	Deafness/Hearing los	s? Male		Female		Unkno	wn	Total			
		Freq.	Pct.	Freq.	Pct.	Freq.	Pct.	Freq.	Pct.		
No		3719	98	5499	99	75	96	9,314	98.1		
Yes		92	2	84	2	3	4	182	1.9	0	
/alid resp	oonses =	3811	40	5583	59	78	1	9,496	99.2		
	Invalid responses inclu	ide no respo	onse or m	ultiple respon	ises.						
65D. Do y	ou have any of the foll Learning disability?	owing:									
		Male		Female		Unknow		Total			
		Freq.	Pct.	Freq.	Pct.	Freq.	Pct.	Freq.	Pct.		
		0710	97	5428	97	74	96	9,232	07.0		
-		3710	-		-				97.3		
2 Yes		105	3	149	3	3	4	261	2.7		
2 Yes		105 3815	40	149 5577	3 59						
I No 2 Yes /alid resp	Invalid responses inclu	105 3815 Ide no respo	40	149 5577	3 59	3	4	261	2.7		
2 Yes Valid resp		105 3815 ide no respo owing:	40	149 5577	3 59	3 77	4 1	261 9,493	2.7		
2 Yes /alid resp	Invalid responses inclu you have any of the foll	105 3815 Ide no respo owing: ability? Male	40 onse or m	149 5577 ultiple respon Female	3 59 nses.	3 77 Unknov	4 1 wn	261 9,493 Total	2.7 99.2	0	
2 Yes Valid resp 65E. Do y	Invalid responses inclu you have any of the foll	105 3815 ide no respo owing: ability? Male Freq.	40 onse or m Pct.	149 5577 ultiple respon Female Freq.	3 59 nses. Pct.	3 77 Unknov Freq.	4 1 wn Pct.	261 9,493 Total Freq.	2.7 99.2 Pct.		
2 Yes /alid resp 55E. Do y	Invalid responses inclu you have any of the foll	105 3815 ide no respo owing: ability? Male Freq. 3787	40 onse or m Pct. 99	149 5577 ultiple respon Female Freq. 5523	3 59 nses. Pct. 99	3 77 Unknov Freq. 75	4 1 wn Pct. 97	261 9,493 Total Freq. 9,408	2.7 99.2 Pct. 99.0		
2 Yes /alid resp 5 5E. Do y No 2 Yes	Invalid responses inclu rou have any of the foll Mobility/Dexterity dis	105 3815 Ide no respo owing: ability? Male Freq. 3787 33	40 onse or m Pct. 99 1	149 5577 ultiple respon Female Freq. 5523 58	3 59 nses. Pct. 99 1	3 77 Unknov Freq. 75 2	4 1 Wn 97 3	261 9,493 Total Freq. 9,408 94	2.7 99.2 Pct. 99.0 1.0	D]	
2 Yes /alid resp 5 5E. Do y No 2 Yes	Invalid responses inclu rou have any of the foll Mobility/Dexterity dis	105 3815 ide no respo owing: ability? Male Freq. 3787 33 3820	40 onse or m Pct. 99 1 40	149 5577 ultiple respon Female Freq. 5523 58 5581	3 59 nses. Pct. 99 1 59	3 77 Unknov Freq. 75	4 1 wn Pct. 97	261 9,493 Total Freq. 9,408	2.7 99.2 Pct. 99.0	D]	
Yes Valid resp 5 E. Do y No Yes	Invalid responses inclu rou have any of the foll Mobility/Dexterity dis	105 3815 ide no respo owing: ability? Male Freq. 3787 33 3820	40 onse or m Pct. 99 1 40	149 5577 ultiple respon Female Freq. 5523 58 5581	3 59 nses. Pct. 99 1 59	3 77 Unknov Freq. 75 2	4 1 Wn 97 3	261 9,493 Total Freq. 9,408 94	2.7 99.2 Pct. 99.0 1.0	D]	
Yes Valid resp 5 E. Do y No Yes Valid resp	Invalid responses inclu rou have any of the foll Mobility/Dexterity dis	105 3815 ide no respo owing: ability? Male Freq. 3787 33 3820 ide no respo	40 onse or m Pct. 99 1 40	149 5577 ultiple respon Female Freq. 5523 58 5581	3 59 nses. Pct. 99 1 59	3 77 Unknov Freq. 75 2	4 1 Wn 97 3	261 9,493 Total Freq. 9,408 94	2.7 99.2 Pct. 99.0 1.0	D]	
2 Yes /alid resp 55E. Do y 2 Yes /alid resp	Invalid responses inclu rou have any of the foll Mobility/Dexterity dis ponses = Invalid responses inclu	105 3815 ide no respo owing: ability? Male Freq. 3787 33 3820 ide no respo owing:	40 onse or m Pct. 99 1 40 onse or m	149 5577 ultiple respon Female Freq. 5523 58 5581	3 59 nses. Pct. 99 1 59	3 77 Unknov Freq. 75 2 77	4 1 wn 97 3 1	261 9,493 Total Freq. 9,408 94	2.7 99.2 Pct. 99.0 1.0	D]	
2 Yes /alid resp 65E. Do y No 2 Yes /alid resp	Invalid responses inclu you have any of the foll Mobility/Dexterity dis- ponses = Invalid responses inclu you have any of the follow	105 3815 ide no respo owing: ability? Male Freq. 3787 33 3820 ide no respo owing:	40 onse or m Pct. 99 1 40 onse or m ?	149 5577 ultiple respon Female Freq. 5523 58 5581	3 59 nses. Pct. 99 1 59	3 77 Unknov Freq. 75 2	4 1 Wn 97 3 1	261 9,493 Total Freq. 9,408 94	2.7 99.2 Pct. 99.0 1.0	D]	
Yes (alid resp 5 E. Do y Yes (alid resp 5 F. Do y)	Invalid responses inclu you have any of the foll Mobility/Dexterity dis- ponses = Invalid responses inclu you have any of the follow	105 3815 ide no respo ability? Male Freq. 3787 33 3820 ide no respo owing: /Blindness Male Freq.	40 onse or m Pct. 99 1 40 onse or m ? Pct.	149 5577 ultiple respon Female Freq. 5523 58 5581 ultiple respon Female Freq.	3 59 ises. Pct. 99 1 59 ises. Pct.	3 77 Unknov Freq. 75 2 77 Unknov Freq.	4 1 wn 97 3 1 wn Pct.	261 9,493 Total Freq. 9,408 94 9,502	2.7 99.2 Pct. 99.0 1.0 99.3 Pct.	D 	
2 Yes /alid resp 55E. Do y 2 Yes /alid resp 55F. Do y No	Invalid responses inclu you have any of the foll Mobility/Dexterity dis- ponses = Invalid responses inclu you have any of the follow	105 3815 ide no respo ability? Male Freq. 3787 33 3820 ide no respo owing: /Blindness: Male Freq. 3756	40 onse or m Pct. 99 1 40 onse or m ? Pct. 98	149 5577 ultiple respon Female Freq. 5523 58 5581 ultiple respon Female Freq. 5507	3 59 nses. Pct. 99 1 59 nses. Pct. 99	3 77 Unknov Freq. 75 2 77 Unknov Freq. 75	4 1 wn 97 3 1 1 wn Pct. 97	261 9,493 Total Freq. 9,408 94 9,502 Total Freq. 9,360	2.7 99.2 Pct. 99.0 1.0 99.3 Pct. 98.5	D 1	
Yes (alid resp 5E. Do y Yes (alid resp 5F. Do y No Yes	Invalid responses inclu rou have any of the foll Mobility/Dexterity dis- ponses = Invalid responses inclu rou have any of the foll Partially sightedness	105 3815 ide no respo ability? Male Freq. 3787 33 3820 ide no respo owing: /Blindness Male Freq. 3756 64	40 onse or m 99 1 40 onse or m ? Pct. 98 2	149 5577 ultiple respon Female Freq. 5523 58 5581 ultiple respon Female Freq. 5507 74	3 59 nses. Pct. 99 1 59 nses. Pct. 99 1	3 77 Unknov Freq. 75 2 77 Unknov Freq. 75 2	4 1 Wn 97 3 1 Wn Pct. 97 3	261 9,493 Total Freq. 9,408 94 9,502 Total Freq. 9,360 142	2.7 99.2 Pct. 99.0 1.0 99.3 Pct. 98.5 1.5		
2 Yes /alid resp 55E. Do y 2 Yes /alid resp 65F. Do y 2 No 2 Yes	Invalid responses inclu rou have any of the foll Mobility/Dexterity disc nonses = Invalid responses inclu rou have any of the foll Partially sightedness	105 3815 ide no respo ability? Male Freq. 3787 33 3820 ide no respo owing: /Blindness: Male Freq. 3756 64 3820	40 onse or m 99 1 40 onse or m ? Pct. 98 2 40	149 5577 ultiple respon Female Freq. 5523 58 5581 ultiple respon Female Freq. 5507 74 5581	3 59 ises. Pct. 99 1 59 ises. Pct. 99 1 59	3 77 Unknov Freq. 75 2 77 Unknov Freq. 75	4 1 wn 97 3 1 1 wn Pct. 97	261 9,493 Total Freq. 9,408 94 9,502 Total Freq. 9,360	2.7 99.2 Pct. 99.0 1.0 99.3 Pct. 98.5		
Yes (alid resp 5E. Do y Yes (alid resp 5F. Do y No Yes	Invalid responses inclu rou have any of the foll Mobility/Dexterity dis- ponses = Invalid responses inclu rou have any of the foll Partially sightedness	105 3815 ide no respo ability? Male Freq. 3787 33 3820 ide no respo owing: /Blindness: Male Freq. 3756 64 3820	40 onse or m 99 1 40 onse or m ? Pct. 98 2 40	149 5577 ultiple respon Female Freq. 5523 58 5581 ultiple respon Female Freq. 5507 74 5581	3 59 ises. Pct. 99 1 59 ises. Pct. 99 1 59	3 77 Unknov Freq. 75 2 77 Unknov Freq. 75 2	4 1 Wn 97 3 1 Wn Pct. 97 3	261 9,493 Total Freq. 9,408 94 9,502 Total Freq. 9,360 142	2.7 99.2 Pct. 99.0 1.0 99.3 Pct. 98.5 1.5		
Yes (alid resp 5E. Do y Yes (alid resp 5F. Do y Yes (alid resp (alid resp	Invalid responses inclu rou have any of the foll Mobility/Dexterity dis- ponses = Invalid responses inclu rou have any of the foll Partially sightedness, ponses = Invalid responses inclu rou have any of the foll	105 3815 ide no respo owing: ability? Male Freq. 3787 3820 ide no respo owing: /Blindnesss Male Freq. 3756 64 3820 ide no respo owing:	40 onse or m 99 1 40 onse or m ? Pct. 98 2 40	149 5577 ultiple respon Female Freq. 5523 58 5581 ultiple respon Female Freq. 5507 74 5581	3 59 ises. Pct. 99 1 59 ises. Pct. 99 1 59	3 77 Unknov Freq. 75 2 77 Unknov Freq. 75 2	4 1 Wn 97 3 1 Wn Pct. 97 3	261 9,493 Total Freq. 9,408 94 9,502 Total Freq. 9,360 142	2.7 99.2 Pct. 99.0 1.0 99.3 Pct. 98.5 1.5		
2 Yes /alid resp 55E. Do y 2 Yes /alid resp /alid resp /alid resp	Invalid responses inclu rou have any of the foll Mobility/Dexterity dis conses = Invalid responses inclu rou have any of the foll Partially sightedness conses = Invalid responses inclu	105 3815 ide no response ability? Male Freq. 3787 33 3820 ide no response owing: /Blindness: Male Freq. 3756 64 3820 ide no response ide no response (blindness: Male Freq. 3756 64 3820 ide no response (contemp) (con	40 onse or m 99 1 40 onse or m ? Pct. 98 2 40	149 5577 ultiple respon Female Freq. 5523 58 5581 ultiple respon 74 5581 ultiple respon	3 59 ises. Pct. 99 1 59 ises. Pct. 99 1 59	3 77 Unknov Freq. 75 2 77 Unknov Freq. 75 2 77	4 1 wn 97 3 1 1 wn Pct. 97 3 1	261 9,493 Total Freq. 9,502 Total Freq. 9,360 142 9,502	2.7 99.2 Pct. 99.0 1.0 99.3 Pct. 98.5 1.5		
Yes (alid resp 5E. Do y Yes (alid resp 5F. Do y Yes (alid resp (alid resp	Invalid responses inclu rou have any of the foll Mobility/Dexterity dis- ponses = Invalid responses inclu rou have any of the foll Partially sightedness, ponses = Invalid responses inclu rou have any of the foll	105 3815 ide no response ability? Male Freq. 3787 33 3820 ide no response owing: /Blindness: Male Freq. 3756 64 3820 ide no response ide no response (blindness: Male Freq. 3756 64 3820 ide no response (blindness: Male Freq. 3820 ide no response (blindness: Male Freq. 3820 ide no response (blindness: Male Freq. 3820 ide no response (blindness: Male Freq. 3820 ide no response (blindness: Male Freq. 3820 ide no response (blindness: Male Freq. 3820 ide no response (blindness: Male (blindness: Male (blindness: Male	40 onse or m 99 1 40 onse or m ? Pct. 98 2 40 onse or m	149 5577 ultiple respon Female Freq. 5523 58 5581 ultiple respon 74 5507 74 5581 ultiple respon	3 59 ises. Pct. 99 1 59 ises. Pct. 99 1 59 ises.	3 77 Unknov Freq. 75 2 77 Unknov Freq. 75 2 77 Unknov	4 1 wn 97 3 1 wn Pct. 97 3 1 wn	261 9,493 Total Freq. 9,502 Total Freq. 9,360 142 9,502 Total	2.7 99.2 Pct. 99.0 1.0 99.3 Pct. 98.5 1.5 99.3		
2 Yes /alid resp 55E. Do y 2 Yes /alid resp 55F. Do y 2 Yes /alid resp 2 Yes /alid resp 55G. Do y	Invalid responses inclu rou have any of the foll Mobility/Dexterity dis- ponses = Invalid responses inclu rou have any of the foll Partially sightedness, ponses = Invalid responses inclu rou have any of the foll	105 3815 ide no response ability? Male Freq. 3787 33 3820 ide no response owing: /Blindness: Male Freq. 3756 64 3820 ide no response ide no response (blindness: Male Freq. 3756 64 3820 ide no response (blindness: Male Freq. 3820 ide no response (blindness: Male Freq. 3820 ide no response (blindness: Male Freq. 3820 ide no response (blindness: Male Freq. 3820 ide no response (blindness: Male Freq. 3820 ide no response (blindness: Male Freq. (blindness: Male Freq. (blindness: Male Freq. (blindness: Male Freq. (blindness: Male Freq. (blindness: Male Freq. (blindness: Male Freq. (blindness: Male Freq. (blindness: Male Freq. (blindness: Male Freq. (blindness: Male Freq. (blindness: Male Freq. (blindness: Male Freq. (blindness: Male Freq. (blindness: (blindness	40 onse or m 99 1 40 onse or m ? Pct. 98 2 40 onse or m Pct.	149 5577 ultiple respon 523 58 5581 ultiple respon Female Freq. 5507 74 5581 ultiple respon	3 59 ises. Pct. 99 1 59 ises. Pct. 99 1 59 ises. Pct.	3 77 Unknov Freq. 75 2 77 Unknov Freq. 75 2 77 Unknov Freq.	4 1 wn 97 3 1 wn Pct. 97 3 1 wn Pct.	261 9,493 Total Freq. 9,408 94 9,502 Total Freq. 9,360 142 9,502 Total Freq.	2.7 99.2 Pct. 99.0 1.0 99.3 Pct. 99.3 Pct.		
 Yes /alid resp 5E. Do y Yes /alid resp 5F. Do y Xo Yes /alid resp alid resp 5G. Do y No 	Invalid responses inclu rou have any of the foll Mobility/Dexterity dis- ponses = Invalid responses inclu rou have any of the foll Partially sightedness, ponses = Invalid responses inclu rou have any of the foll	105 3815 ide no response ability? Male Freq. 3787 33 3820 ide no response owing: /Blindness: Male Freq. 3756 64 3820 ide no response ide no response (blindness: Male Freq. 3756 64 3820 ide no response ide no response	40 onse or m 99 1 40 onse or m ? Pct. 98 2 40 onse or m Pct. 96	149 5577 ultiple respon Female Freq. 5523 58 5581 ultiple respon Female Freq. 5507 74 5581 ultiple respon	3 59 ises. Pct. 99 1 59 ises. Pct. 99 1 59 ises. Pct. 92	3 77 Unknov Freq. 75 2 77 Unknov Freq. 75 2 77 Unknov Freq. 71	4 1 wn Pct. 97 3 1 wn Pct. 97 3 1 wn 97 3 1	261 9,493 Total Freq. 9,408 94 9,502 Total Freq. 9,360 142 9,502 Total Freq. 8,885	2.7 99.2 Pct. 99.0 1.0 99.3 Pct. 99.3 Pct. 99.3		
2 Yes /alid resp 55E. Do y 2 Yes /alid resp /alid resp /alid resp	Invalid responses inclu rou have any of the foll Mobility/Dexterity dis- nonses = Invalid responses inclu rou have any of the foll- Partially sightedness/ nonses = Invalid responses inclu you have any of the foll Psychiatric condition	105 3815 ide no response ability? Male Freq. 3787 33 3820 ide no response owing: /Blindness: Male Freq. 3756 64 3820 ide no response ide no response (blindness: Male Freq. 3756 64 3820 ide no response (blindness: Male Freq. 3820 ide no response (blindness: Male Freq. 3820 ide no response (blindness: Male Freq. 3820 ide no response (blindness: Male Freq. 3820 ide no response (blindness: Male Freq. 3820 ide no response (blindness: Male Freq. (blindness: Male Freq. (blindness: Male Freq. (blindness: Male Freq. (blindness: Male Freq. (blindness: Male Freq. (blindness: Male Freq. (blindness: Male Freq. (blindness: Male Freq. (blindness: Male Freq. (blindness: Male Freq. (blindness: Male Freq. (blindness: Male Freq. (blindness: Male Freq. (blindness: (blindness	40 onse or m 99 1 40 onse or m ? Pct. 98 2 40 onse or m Pct.	149 5577 ultiple respon 523 58 5581 ultiple respon Female Freq. 5507 74 5581 ultiple respon	3 59 ises. Pct. 99 1 59 ises. Pct. 99 1 59 ises. Pct.	3 77 Unknov Freq. 75 2 77 Unknov Freq. 75 2 77 Unknov Freq.	4 1 wn 97 3 1 wn Pct. 97 3 1 wn Pct.	261 9,493 Total Freq. 9,408 94 9,502 Total Freq. 9,360 142 9,502 Total Freq.	2.7 99.2 Pct. 99.0 1.0 99.3 Pct. 99.3 Pct. 99.3		

American College Health Association				
1362 Mellon Road, Suite 180	November 7, 2014			
Hanover, MD 21076	FREQUENCY REPORT			
(410) 859-1500	Number of Surveys (n) =	9570	P & W	Surveys
www.acha.org				

65H. Do you have any of the following: Speech or language disorder?

Speech or language of	Male		Female		Unkno	wn	Total	
	Freq.	Pct.	Freq.	Pct.	Freq.	Pct.	Freq.	Pct.
1 No	3770	99	5544	100	75	97	9,412	99.3
2 Yes	40	1	22	0	2	3	65	0.7
Valid responses =	3810	40	5566	59	77	1	9,477	99.0
Invalid responses inclu	de no respo	onse or m	ultiple respo	inses.				

65I. Do you have any of the following:

-	Male		Female	•	Unkno	wn	Total	
	Freq.	Pct.	Freq.	Pct.	Freq.	Pct.	Freq.	Pct.
1 No	3730	99	5445	99	73	97	9,271	98.8
Yes	51	1	62	1	2	3	116	1.2
lid responses =	3781	40	5507	59	75	1	9,387	98.1

66. Are you currently or have been a member of the United States Armed Services (Active Duty, Reserve, or National Guard)?

	Male	e Female		•	Unkno	ŵn	Total	
	Freq.	Pct.	Freq.	Pct.	Freq.	Pct.	Freq.	Pct.
1 No	3671	96	5527	99	76	96	9,296	97.5 💻
2 Yes deployed hazardous duty	86	2	28	1	2	3	118	1.2
3 Yes not deployed hazardous du	72	2	50	1	1	1	123	1.3
Valid responses =	3829	40	5605	59	79	1	9,537	99.7
Invalid responses includ	la na raan	onco or m	ultiple record	0000				