
N C H A А

American College Health Association National College Health Assessment



Reference Group Data Report

American College Health Association

Fall 2008



Reference Group Data Report Fall 2008

The ACHA-NCHA II supports the health of the campus community by fulfilling the academic mission, supporting short- and long-term healthy behaviors, and gaining a current profile of health trends within the campus community.

> Suggested citation for this document: American College Health Association. American College Health Association-National College Health Assessment II: Reference Group Data Report Fall 2008. Baltimore: American College Health Association; 2009.

Copyright 2009 Y American College Health Association. All Rights Reserved.

Forty-five postsecondary institutions self-selected to participate in the Fall 2008 ACHA National College Health Assessment and 28,380 surveys were completed by students on these campuses. For the purpose of forming the Reference Group, only those institutions that surveyed all students, or used a random sampling technique are included in the analysis, yielding a final data set consisting of 26,685 students and 40 schools. Demographic characteristics of the 40 campuses follow:

Campus Characteristic	n
Type of Institution	
Public	22
Private	18
2-year	3
4-year	37
Location of Campus	
Northeast (CT, ME, MA, NH, NJ, NY, PA, RI, VT)	13
Midwest (IL, IN, IA, KS, MI, MN, MO, NE, ND, OH, SD, WI)	10
South (AL, AR, DE, DC, FL, GA, KY, LA, MD, MS, NC, OK, SC,	12
TN, TX, VA, WV)	
West (AK, AZ, CA, CO, HI, ID, MT, NV, NM, OR, UT, WA, WY)	5
Outside US	0
Campus Size	
< 2,500 students	7
2,500 – 4,999 students	9
5,000 – 9,999 students	6
10,000 – 19,999 students	10
20,000 students or more	8
Campus Setting	
Very large city (population over 500,000)	6
Large city (population 250,000-499,999)	4
Small city (population 50,000-249,999)	16
Large town (population 10,000 – 49,999)	7
Small town (population 2,500-9,999)	5
Rural community (population under 2,500)	2
Carnegie Classification	
Associates Colleges	3
Baccalaureate Colleges	10
Masters Colleges and Universities	7
Research Institutions	20
Special Focus Institutions	0
Miscellaneous/Not Classified	0

Demographical Characteristics of the 40 Postsecondary Institutions Inclu						
the Fall 2008 ACHA-NCHA Reference Group.						
Campus Characteristic						
ACHA Membership Status						
Institutional Member	39					
Nonmember	1					
Religious Affiliation						
No	31					
Yes	9					
<u>If yes:</u>						
Catholic	3					
Protestant or Other Christian	6					
Postsecondary Minority Institution (US Department of Education)						
No	36					
Yes	4					
*If yes:						
Postsecondary Minority Institution	2					
Historically Black College or University (HBCU)	1					
High Hispanic Enrollment	1					
Hispanic Serving Institution (HSI)	1					
Indian Tribally Controlled College or University	0					
Alaska Native-Serving Institution	0					
Native Hawaiian-Serving Institution	0					
*institutions may hold more than one type of minority status						

	All Fall 2008 Institutions	Paper Survey Administration	Web Survey Administration
Number of institutions	40	5	35
Number of students	26,685	2,321	24,364
Mean response proportion	27%	63%	22%
Median response proportion	23%	59%	22%

American College Health Association

American College Realth Association			
P.O. Box 28937	June 8, 2009		
Baltimore, MD 21240-8937	FREQUENCY REPORT		
(410) 859-1500	Number of Surveys (n) =	26685	Paper & Web Surveys
www.acha.org			

1. How would you describe your general health?

-	Male		Female	•	Unkno	wn	Total	
	Freq.	Pct.	Freq.	Pct.	Freq.	Pct.	Freq.	Pct.
1 Excellent	1566	20	2103	12	98	18	3772	14.3
2 Very good	3639	47	8002	45	235	44	11887	45.2
3 Good	2137	27	6262	35	158	30	8575	32.6
4 Fair	419	5	1339	8	36	7	1798	6.8 🗖
5 Poor	45	1	165	1	6	1	220	0.8
6 Don't know	23	0	31	0	2	0	56	0.2
Valid responses =	7829	30	17902	68	535	2	26308	98.6

Invalid responses include no response or multiple responses.

2A1. Have you received information on the following topics from your college or university?

Alconol and other d	rug use							
	Male		Female	•	Unkno	wn	Total	
	Freq.	Pct.	Freq.	Pct.	Freq.	Pct.	Freq.	Pct.
1 No	2069	26	5391	30	160	29	7638	28.8
2 Yes	5857	74	12648	70	384	71	18914	71.2
Valid responses =	7926	30	18039	68	544	2	26552	99.5
loveliel responses in a								

Invalid responses include no response or multiple responses.

2A2. Have you received information on the following topics from your college or university?

Cold/Flu/Sore Throat

	Male		Female		Female		Unknown		Total		
	Freq.	Pct.	Freq.	Pct.	Freq.	Pct.	Freq.	Pct.			
1 No	4686	59	9731	54	285	53	14,730	55.7			
2 Yes	3217	41	8242	46	256	47	11,730	44.3			
Valid responses =	7903	30	17973	68	541	2	26,460	99.2			
Invalid responses	include no resp	onse or m	ultiple respo	nses							

Invalid responses include no response or multiple responses.

2A3. Have you received information on the following topics from your college or university? Depression/Anxiety

Depression/Anxiety								
	Male		Female	•	Unkno	wn	Total	
	Freq.	Pct.	Freq.	Pct.	Freq.	Pct.	Freq.	Pct.
1 No	3977	50	8630	48	247	46	12,880	48.7
2 Yes	3918	50	9352	52	291	54	13,578	51.3
Valid responses =	7895	30	17982	68	538	2	26,458	99.1

Invalid responses include no response or multiple responses.

2A4. Have you received information on the following topics from your college or university? Eating disorders

-	Male		Female)	Unkno	wn	Total	
	Freq.	Pct.	Freq.	Pct.	Freq.	Pct.	Freq.	Pct.
1 No	5141	65	11035	61	316	59	16,525	62.6
2 Yes	2730	35	6924	39	221	41	9,885	37.4
Valid responses =	7871	30	17959	68	537	2	26,410	99.0
Invalid responses inclu	ido no roco	onco or m	ultiple record	0000				

Invalid responses include no response or multiple responses.

2A5. Have you received information on the following topics from your college or university?

Grief and loss			•	•	•	•		
	Male		Female)	Unkno	wn	Total	
	Freq.	Pct.	Freq.	Pct.	Freq.	Pct.	Freq.	Pct.
1 No	5409	69	12737	71	358	66	18,537	70.3
2 Yes	2454	31	5168	29	182	34	7,814	29.7
Valid responses =	7863	30	17905	68	540	2	26,351	98.7
1 11 11 11 11 11			112 1					

Reference Group Data Report - Fall 2008 American College Health Association

American Obliege Health Association				
P.O. Box 28937	June 8, 2009			
Baltimore, MD 21240-8937	FREQUENCY REPORT			
(410) 859-1500	Number of Surveys (n) =	26685	Paper & Web Surveys	
www.acha.org				

2A6. Have you received information on the following topics from your college or university?

now to help othe	ars in distress							
	Male		Female)	Unkno	wn	Total	
	Freq.	Pct.	Freq.	Pct.	Freq.	Pct.	Freq.	Pct.
1 No	4919	63	11738	66	320	60	17,006	64.5
2 Yes	2956	38	6185	35	217	40	9,371	35.5
Valid responses =	7875	30	17923	68	537	2	26,377	98.8
Invalid reenenees	include no reen	onoo or m	ultiple reeps					

Invalid responses include no response or multiple responses.

2A7. Have you received information on the following topics from your college or university? Injury prevention

	Male		Female		Unknown		Total	
	Freq.	Pct.	Freq.	Pct.	Freq.	Pct.	Freq.	Pct.
1 No	5064	64	13044	73	348	65	18,490	70.2
2 Yes	2801	36	4855	27	188	35	7,853	29.8
Valid responses =	7865	30	17899	68	536	2	26,343	98.7
for a final second s			ممجمع واحتلاب					

Invalid responses include no response or multiple responses.

2A8. Have you received information on the following topics from your college or university? Nutrition

Hathton								
	Male		Female		Unknown		Total	
	Freq.	Pct.	Freq.	Pct.	Freq.	Pct.	Freq.	Pct.
1 No	3518	45	8157	45	237	44	11,937	45.2
2 Yes	4361	55	9809	55	299	56	14,487	54.8
Valid responses =	7879	30	17966	68	536	2	26,424	99.0
1 12 1			1.1.1					

Invalid responses include no response or multiple responses.

2A9. Have you received information on the following topics from your college or university?

Physical activity		activity	nysical	Phy
-------------------	--	----------	---------	-----

	Male	Male		Female		Unknown			
	Freq.	Pct.	Freq.	Pct.	Freq.	Pct.	Freq.	Pct.	
1 No	3002	38	7140	40	189	35	10,353	39.2	
2 Yes	4881	62	10823	60	348	65	16,073	60.8	
Valid responses =	7883	30	17963	68	537	2	26,426	99.0	

Invalid responses include no response or multiple responses.

2A10. Have you received information on the following topics from your college or university?

Pregnancy prevention					-	-		
	Male		Female)	Unkno	wn	Total	
	Freq.	Pct.	Freq.	Pct.	Freq.	Pct.	Freq.	Pct.
1 No	4871	62	10962	61	303	57	16,170	61.4
2 Yes	2980	38	6949	39	232	43	10,170	38.6
Valid responses =	7851	30	17911	68	535	2	26,340	98.7
Invalid responses include	e no resp	onse or m	nultiple respo	onses.				

2B1. Have you received information on the following topics from your college or university?

Problem use of								
	Male		Female	Female		Unknown		
	Freq.	Pct.	Freq.	Pct.	Freq.	Pct.	Freq.	Pct.
1 No	5909	75	13548	76	370	70	19,862	75.2
2 Yes	1972	25	4399	25	159	30	6,538	24.8
Valid responses =	7881	30	17947	68	529	2	26,400	98.9

Invalid responses include no response or multiple responses.

2B2. Have you received information on the following topics from your college or university?

Relationship difficulties

	Male	Male		Female		Unknown		
	Freq.	Pct.	Freq.	Pct.	Freq.	Pct.	Freq.	Pct.
1 No	5622	72	12146	68	328	62	18,125	68.8
2 Yes	2241	29	5770	32	200	38	8,225	31.2
Valid responses =	7863	30	17916	68	528	2	26,350	98.7
مم معمد معامل المراجع	include ne veen							

Reference Group Data Report - Fall 2008 American College Health Association

American College Realth Association			
P.O. Box 28937	June 8, 2009		
Baltimore, MD 21240-8937	FREQUENCY REPORT		
(410) 859-1500	Number of Surveys (n) =	26685	Paper & Web Surveys
www.acha.org			

2B3. Have you received information on the following topics from your college or university?

Sexual assault/R	elationship vio	ience pre	evention					
	Male		Female		Unknown		Total	
	Freq.	Pct.	Freq.	Pct.	Freq.	Pct.	Freq.	Pct.
1 No	3055	39	6589	37	188	36	9,850	37.3
2 Yes	4828	61	11376	63	342	65	16,571	62.7
Valid responses =	7883	30	17965	68	530	2	26,421	99.0
become the second se	the effected as the second							

Invalid responses include no response or multiple responses.

2B4. Have you received information on the following topics from your college or university? Sexually transmitted disease/ Infection (STD/I) prevention

•••••••••••••••••••••••••••••••••••••••									
	Male	Male		Female		Unknown			
	Freq.	Pct.	Freq.	Pct.	Freq.	Pct.	Freq.	Pct.	
1 No	3663	47	8950	50	233	44	12,870	48.7	
2 Yes	4214	54	9008	50	295	56	13,536	51.3	
Valid responses =	7877	30	17958	68	528	2	26,406	99.0	
·			1.1 I						

Invalid responses include no response or multiple responses.

2B5. Have you received information on the following topics from your college or university?

Sleep difficulties	
--------------------	--

-	Male	Male		Female		Unknown			
	Freq.	Pct.	Freq.	Pct.	Freq.	Pct.	Freq.	Pct.	
1 No	6185	79	14395	80	379	73	20,992	79.7	
2 Yes	1682	21	3526	20	143	27	5,360	20.3	
Valid responses =	7867	30	17921	68	522	2	26,352	98.8	

Invalid responses include no response or multiple responses.

2B6. Have you received information on the following topics from your college or university? Stress reduction

en eee readenen								
	Male	ale Female		Unknown		Total		
	Freq.	Pct.	Freq.	Pct.	Freq.	Pct.	Freq.	Pct.
1 No	3757	48	7633	43	232	44	11,636	44.0
2 Yes	4134	52	10348	58	294	56	14,805	56.0
Valid responses =	7891	30	17981	68	526	2	26,441	99.1
· · · · · · · · · · · · · · · · · · ·								

Invalid responses include no response or multiple responses.

2B7. Have you received information on the following topics from your college or university? Suicide prevention

Suicide prevention									
-	Male		Female		Unknown		Total		
	Freq.	Pct.	Freq.	Pct.	Freq.	Pct.	Freq.	Pct.	
1 No	5452	69	12932	72	349	67	18,765	71.2	
2 Yes	2416	31	4998	28	176	34	7,601	28.8	
Valid responses =	7868	30	17930	68	525	2	26,366	98.8	
Invalid recompose inclus	to no roon	onco or m	ultiple record	0000					

Invalid responses include no response or multiple responses.

2B8. Have you received information on the following topics from your college or university? Tobacco use

	Male		Female		Unknown		Total	
	Freq.	Pct.	Freq.	Pct.	Freq.	Pct.	Freq.	Pct.
1 No	4820	61	11610	65	297	57	16,757	63.6
2 Yes	3054	39	6307	35	226	43	9,599	36.4
Valid responses =	7874	30	17917	68	523	2	26,356	98.8
Invalid recognose inc	luda na raan	onco or m	ultiple record	0000				

Invalid responses include no response or multiple responses.

2B9. Have you received information on the following topics from your college or university?

Violence prevention

-	Male		Female		Unknown		Total		
	Freq.	Pct.	Freq.	Pct.	Freq.	Pct.	Freq.	Pct.	
1 No	4756	61	11132	62	296	57	16,214	61.7	
2 Yes	3099	40	6748	38	225	43	10,084	38.3	
Valid responses =	7855	30	17880	68	521	2	26,298	98.5	
			1.1.1						

Reference Group Data Report - Fall 2008 American College Health Association

Anonoan Conogo noann Acconation		
P.O. Box 28937	June 8, 2009	
Baltimore, MD 21240-8937	FREQUENCY REPORT	
(410) 859-1500	Number of Surveys (n) = 260	685 Paper & Web Surveys
www.acha.org		

3A1. Are you interested in receiving information on the following topics from your college or university?

Alconol and othe	er arug use							
	Male	Male		Female		Unknown		
	Freq.	Pct.	Freq.	Pct.	Freq.	Pct.	Freq.	Pct.
1 No	5704	73	12754	72	326	65	18,815	72.2
2 Yes	2091	27	4976	28	174	35	7,252	27.8
Valid responses =	7795	30	17730	68	500	2	26,067	97.7
Invalid responses	include no resp	oneo or m	nultinla rasno	neee				

Invalid responses include no response or multiple responses.

3A2. Are you interested in receiving information on the following topics from your college or university? Cold/Flu/Sore throat

	Male	Female		•	Unkno	wn	Total			
	Freq.	Pct.	Freq.	Pct.	Freq.	Pct.	Freq.	Pct.		
1 No	4918	63	9460	53	284	57	14,685	56.3		
2 Yes	2875	37	8298	47	214	43	11,406	43.7		
Valid responses =	7793	30	17758	68	498	2	26,091	97.8		
· · · · · ·			1.1.1							

Invalid responses include no response or multiple responses.

3A3. Are you interested in receiving information on the following topics from your college or university? Depression/Anxiety

	Male		Female		Unknown		Total			
	Freq.	Pct.	Freq.	Pct.	Freq.	Pct.	Freq.	Pct.		
1 No	4749	61	8818	50	271	55	13,858	53.1		
2 Yes	3049	39	8957	50	225	45	12,253	46.9		
Valid responses =	7798	30	17775	68	496	2	26,111	97.8		
أمينا ممرم ممرم مرادا المنتجا										

Invalid responses include no response or multiple responses.

3A4. Are you interested in receiving information on the following topics from your college or university? Eating disorders

-	Male		Female		Unkno	wn	Total	
	Freq.	Pct.	Freq.	Pct.	Freq.	Pct.	Freq.	Pct.
1 No	6115	79	12077	68	332	67	18,554	71.3
2 Yes	1664	21	5641	32	163	33	7,480	28.7
Valid responses =	7779	30	17718	68	495	2	26,034	97.6

Invalid responses include no response or multiple responses.

3A5. Are you interested in receiving information on the following topics from your college or university? Grief and loss

	Male		Female		Unknown		Total		
	Freq.	Pct.	Freq.	Pct.	Freq.	Pct.	Freq.	Pct.	
1 No	5398	70	10783	61	297	60	16,503	63.4	
2 Yes	2373	31	6938	39	197	40	9,524	36.6	
Valid responses =	7771	30	17721	68	494	2	26,027	97.5	
Invalid responses include no response or multiple responses.									

3A6. Are you interested in receiving information on the following topics from your college or university?

now to help other	s in distress							
	Male		Female)	Unkno	wn	Total	
	Freq.	Pct.	Freq.	Pct.	Freq.	Pct.	Freq.	Pct.
1 No	4226	54	7973	45	250	51	12,468	47.8 🗖
2 Yes	3562	46	9798	55	239	49	13,622	52.2 🗖
Valid responses =	7788	30	17771	68	489	2	26,090	97.8
Invellet researces								

Invalid responses include no response or multiple responses.

3A7. Are you interested in receiving information on the following topics from your college or university?

injury prevention									
	Male		Female		Unknown		Total		
	Freq.	Pct.	Freq.	Pct.	Freq.	Pct.	Freq.	Pct.	
1 No	5182	67	11471	65	308	63	16,987	65.3	
2 Yes	2604	33	6233	35	182	37	9,035	34.7	
Valid responses =	7786	30	17704	68	490	2	26,022	97.5	

Reference Group Data Report - Fall 2008 American College Health Association

, inchean conege riealin, icecelation		
P.O. Box 28937	June 8, 2009	
Baltimore, MD 21240-8937	FREQUENCY REPORT	
(410) 859-1500	Number of Surveys (n) = 26685	Paper & Web Surveys
www.acha.org		

3A8. Are you interested in receiving information on the following topics from your college or university?

NUTITION								
	Male		Female)	Unkno	wn	Total	
	Freq.	Pct.	Freq.	Pct.	Freq.	Pct.	Freq.	Pct.
1 No	3784	49	6463	36	211	43	10,475	40.1
2 Yes	4019	52	11313	64	282	57	15,639	59.9
Valid responses =	7803	30	17776	68	493	2	26,114	97.9
Invalid responses inc	ludo no roco	onco or m	ultiple record	neoe				

Invalid responses include no response or multiple responses.

3A9. Are you interested in receiving information on the following topics from your college or university? Physical activity

	Male		Female	Female		wn	Total	
	Freq.	Pct.	Freq.	Pct.	Freq.	Pct.	Freq.	Pct.
1 No	3902	50	7435	42	229	47	11,589	44.5
2 Yes	3883	50	10321	58	259	53	14,482	55.5
Valid responses =	7785	30	17756	68	488	2	26,071	97.7
in the second se								

Invalid responses include no response or multiple responses.

3A10. Are you interested in receiving information on the following topics from your college or university? Pregnancy prevention

	Male		Female		Unknown		Total	
	Freq.	Pct.	Freq.	Pct.	Freq.	Pct.	Freq.	Pct.
1 No	5639	73	11717	66	309	63	17,696	68.2
2 Yes	2109	27	5958	34	179	37	8,256	31.8
Valid responses =	7748	30	17675	68	488	2	25,952	97.3
1 11 1 1 1 1			102.0					

Invalid responses include no response or multiple responses.

3B1. Are you interested in receiving information on the following topics from your college or university? Problem use of Internet/computer games

	Male	-	Female		Unknown		Total		
	Freq.	Pct.	Freq.	Pct.	Freq.	Pct.	Freq.	Pct.	
1 No	5705	73	13571	76	337	69	19,644	75.3	
2 Yes	2093	27	4190	24	150	31	6,443	24.7	
Valid responses =	7798	30	17761	68	487	2	26,087	97.8	

Invalid responses include no response or multiple responses.

3B2. Are you interested in receiving information on the following topics from your college or university? Relationship difficulties

	Male		Female	•	Unkno	wn	Total	
	Freq.	Pct.	Freq.	Pct.	Freq.	Pct.	Freq.	Pct.
1 No	5087	65	10077	57	289	59	15,476	59.3
2 Yes	2709	35	7688	43	200	41	10,616	40.7
Valid responses =	7796	30	17765	68	489	2	26,092	97.8
Invalid responses in	clude no respo	onse or m	ultiple respo	inses.				

3B3. Are you interested in receiving information on the following topics from your college or university? Sexual assault/Relationship violence prevention

	Male		Female		Unkno	wn	Total		
	Freq.	Pct.	Freq.	Pct.	Freq.	Pct.	Freq.	Pct.	
1 No	5519	71	9748	55	292	60	15,586	59.8 🗖	
2 Yes	2255	29	8016	45	194	40	10,480	40.2 🗖	
Valid responses =	7774	30	17764	68	486	2	26,066	97.7	
·									

Invalid responses include no response or multiple responses.

3B4. Are you interested in receiving information on the following topics from your college or university? Sexually transmitted disease/Infection (STD/I) prevention

			•••••						
	Male		Female	•	Unkno	wn	Total		
	Freq.	Pct.	Freq.	Pct.	Freq.	Pct.	Freq.	Pct.	
1 No	4976	64	10546	59	280	58	15,830	60.7 🗖	
2 Yes	2805	36	7211	41	204	42	10,234	39.3	
Valid responses =	7781	30	17757	68	484	2	26,064	97.7	
·									

Reference Group Data Report - Fall 2008 American College Health Association

American Obliege nealth Association		
P.O. Box 28937	June 8, 2009	
Baltimore, MD 21240-8937	FREQUENCY REPORT	
(410) 859-1500	Number of Surveys (n) = 26685	Paper & Web Surveys
www.acha.org		

3B5. Are you interested in receiving information on the following topics from your college or university?

Sleep difficulties								
	Male		Female	•	Unkno	wn	Total	
	Freq.	Pct.	Freq.	Pct.	Freq.	Pct.	Freq.	Pct.
1 No	4170	54	7968	45	224	45	12,382	47.3
2 Yes	3628	47	9849	55	270	55	13,769	52.7
Valid responses =	7798	30	17817	68	494	2	26,151	98.0
Invalid responses incl	uda na rach	onco or m	ultiple record	0000				

Invalid responses include no response or multiple responses.

3B6. Are you interested in receiving information on the following topics from your college or university? Stress reduction

	Male		Female	Female		Unknown		
	Freq.	Pct.	Freq.	Pct.	Freq.	Pct.	Freq.	Pct.
1 No	3699	47	5732	32	184	38	9,631	36.8
2 Yes	4103	53	12090	68	306	62	16,525	63.2
Valid responses =	7802	30	17822	68	490	2	26,156	98.0
become the second se	the effected as the second second		والمراجع والمراجع المراجع المراجع					

Invalid responses include no response or multiple responses.

3B7. Are you interested in receiving information on the following topics from your college or university? Suicide prevention

	Male		Female		Unknown		Total	
	Freq.	Pct.	Freq.	Pct.	Freq.	Pct.	Freq.	Pct.
1 No	5625	72	11982	68	324	67	17,960	69.0
2 Yes	2154	28	5756	33	162	33	8,085	31.0
Valid responses =	7779	30	17738	68	486	2	26,045	97.6
			والمراجع والمراجع والمراجع والمراجع					

Invalid responses include no response or multiple responses.

3B8. Are you interested in receiving information on the following topics from your college or university? Tobacco use

	Male		Female)	Unkno	wn	Total	
	Freq.	Pct.	Freq.	Pct.	Freq.	Pct.	Freq.	Pct.
1 No	6073	78	13776	78	346	72	20,228	77.8
2 Yes	1698	22	3927	22	138	29	5,772	22.2
Valid responses =	7771	30	17703	68	484	2	26,000	97.4

Invalid responses include no response or multiple responses.

3B9. Are you interested in receiving information on the following topics from your college or university?

violence prevention								
-	Male		Female	•	Unkno	wn	Total	
	Freq.	Pct.	Freq.	Pct.	Freq.	Pct.	Freq.	Pct.
1 No	5545	72	11051	63	292	60	16,915	65.1
2 Yes	2213	29	6637	38	195	40	9,059	34.9
Valid responses =	7758	30	17688	68	487	2	25,974	97.3
Invalid reconnect includ	la na raan	onoo or m	ultiple roope					

Invalid responses include no response or multiple responses.

4A. Within the last 12 months, how often did you:

Wear a seatbelt when you rode in car?

wear a Seatbert when	you roue	in car i						
	Male		Female)	Unkno	wn	Total	
	Freq.	Pct.	Freq.	Pct.	Freq.	Pct.	Freq.	Pct.
1 N/A didn't do this last 12 month	28	0	37	0	8	2	74	0.3
2 Never	43	1	54	0	7	1	107	0.4
3 Rarely	115	2	183	1	8	2	307	1.2 🛛
4 Sometimes	277	4	415	2	16	3	711	2.7 🗖
5 Most of the time	1270	16	2478	14	99	19	3,853	14.5 💶
6 Always	6193	78	14883	83	390	74	21,495	81.0
Valid responses =	7926	30	18050	68	528	2	26,547	99.5
Invalid responses includ	la na raca	onco or m	ultiple record	neoe				

Reference Group Data Report - Fal

American College Health Association				
P.O. Box 28937	June 8, 2009			
Baltimore, MD 21240-8937	FREQUENCY REPORT			
(410) 859-1500	Number of Surveys (n) =	26685	Paper & Web Surveys	
www.acha.org				

4B. Within the last 12 months, how often did you:

Wear a helmet when ye	ou rode a	bicycle?								
-	Male		Female)	Unkno	Unknown				
	Freq.	Pct.	Freq.	Pct.	Freq.	Pct.	Freq.	Pct.		
1 N/A didn't do this last 12 month	3185	40	9485	53	230	44	12,916	48.8		
2 Never	2234	28	3664	20	130	25	6,039	22.8		
3 Rarely	631	8	1121	6	38	7	1,791	6.8		
4 Sometimes	420	5	777	4	29	6	1,228	4.6 🗖		
5 Most of the time	489	6	960	5	34	7	1,486	5.6 🗖		
6 Always	943	12	2001	11	59	11	3,013	11.4		
Valid responses =	7902	30	18008	68	520	2	26,473	99.2		
1 P.1 1 1			1.1.1							

Invalid responses include no response or multiple responses.

4C. Within the last 12 months, how often did you:

Wear a helmet when you rode a motorcycle?

	Male		Female	•	Unkno	wn	Total	
	Freq.	Pct.	Freq.	Pct.	Freq.	Pct.	Freq.	Pct.
1 N/A didn't do this last 12 month	6672	85	15335	85	409	79	22,447	85.0
2 Never	132	2	210	1	13	3	359	1.4 🛛
3 Rarely	44	1	62	0	3	1	109	0.4
4 Sometimes	72	1	115	1	2	0	189	0.7
5 Most of the time	123	2	175	1	6	1	306	1.2 🛛
6 Always	830	11	2091	12	83	16	3,010	11.4 🗔
Valid responses =	7873	30	17988	68	516	2	26,420	99.0

Invalid responses include no response or multiple responses.

4D. Within the last 12 months, how often did you:

Wear a helmet when you were inline skating?

	Male		Female	•	Unkno	wn	Total	
	Freq.	Pct.	Freq.	Pct.	Freq.	Pct.	Freq.	Pct.
1 N/A didn't do this last 12 month	6758	86	15734	88	413	81	22,937	86.8
2 Never	659	8	1351	8	47	9	2,065	7.8 🗖
3 Rarely	97	1	202	1	6	1	305	1.2 🛛
4 Sometimes	83	1	132	1	6	1	221	0.8
5 Most of the time	64	1	113	1	7	1	184	0.7
6 Always	214	3	451	3	32	6	700	2.7 🗖
Valid responses =	7875	30	17983	68	511	2	26,412	99.0
· · · · · · · · · · · · · · · · · · ·								

Invalid responses include no response or multiple responses.

5A. Within the last 12 months:

were you in a pr	ysical fight?							
	Male		Female)	Unkno	wn	Total	
	Freq.	Pct.	Freq.	Pct.	Freq.	Pct.	Freq.	Pct.
1 No	6921	87	17283	96	471	90	24,708	93.0
2 Yes	1017	13	791	4	52	10	1,870	7.0 🗖
Valid responses =	7938	30	18074	68	523	2	26,578	99.6
1 12 1	· · ·		102.0					

Invalid responses include no response or multiple responses.

5B. Within the last 12 months:

Were you physically assaulted (do not include sexual assault)?

	Male		Female	Female		Unknown		
	Freq.	Pct.	Freq.	Pct.	Freq.	Pct.	Freq.	Pct.
1 No	7470	94	17411	96	481	92	25,398	95.6
2 Yes	461	6	662	4	40	8	1,170	4.4
Valid responses =	7931	30	18073	68	521	2	26,568	99.6
1 1 1			102.1					

Refe Amer	rican College Hea rence Group Data ican College Health	a Repor	t - Fall 2		ollege			t (ACHA-NC	HA-II)	
	Box 28937	7				June 8, 200		-		
	nore, MD 21240-893	37				FREQUENC			00005	
()	859-1500					Number of	Surveys	(n) =	26685	Paper & Web Surveys
<u>www.</u>	<u>acha.org</u>									
Within the la	ast 12 months:									
	you verbally threa	tened?								
	,,,.	Male		Female		Unkn	own	Total		
		Freq.	Pct.	Freq.	Pct.	Freq.	Pct.	Freq.	Pct.	
No		5529	70	14835	82	•	74	20,770	78.2	
Yes		2402	30	3224	18		26	5,784		
alid responses	=	7931	30	18059	68		2	26,554	99.5	
•	d responses include	no resp	onse or m	ultiple respor	ises.	-		-,		
	ast 12 months:									
Were	you sexually touc		out your							
		Male		Female		Unkno	-	Total		
		Freq.	Pct.	Freq.	Pct.	•	Pct.	Freq.	Pct.	
lo		7638	96	16514	92		91	24,661	92.9	
es		291	4	1532	9	49	9	1,880	7.1	
id responses	=	7929	30	18046	68	523	2	26,541	99.5	5
Invali	d responses include	e no resp	onse or m	ultiple respor	ises.					
	ast 12 months:						_			
Was	sexual penetration	-	ed (vagir) with	-				
		Male		Female		Unkno	-	Total		
		Freq.	Pct.	Freq.	Pct.		Pct.	Freq.	Pct.	
0		7859	99	17416	97	507	97	25,822	97.3	}
es		65	1	629	4	17	3	714	2.7	' D
d responses	=	7924	30	18045	68	524	2	26,536	99.4	ļ.
Invali	d responses include	e no resp	onse or m	ultiple respor	ises.					
	ast 12 months:	trated /	raginal a	nal aral) wit	houts		+0			
were	you sexually pene	Male	aginai, a	Female	nout	Unkn		Total		
			Det		Det	-	-	Total	Det	
le.		Freq.	Pct.	Freq.	Pct.	•	Pct.	Freq.	Pct.	
10 (00		7869	99	17663	98		98	26,082	98.4	
′es		48	1	370	2		2	433	1.6	-
id responses		7917	30	18033	68	522	2	26,515	99.4	-
Invali	d responses include	e no resp	onse or m	iuitipie respor	ises.					
Within the l	ast 12 months:									
	you a victim of sta	alkina (o	a waitii	a for you ou	iteida	vour classr	nom resid	lence hall or	office	
	ated emails/phone		.g., wann	ig ioi you ou	itsiuc	your classif	50m, resid	lence han, or	onice.	
Teper	ateu emans/priorie	Male		Female		Unkne	own	Total		
		Freq.	Pct.	Freq.	Pct.		Pct.	Freq.	Pct.	
lo		7553	96	16566	92	•	92	•	93.0	
o es								24,630		
		357	5	1461	8		8	1,868		
d responses		7910	30	18027	68	518	2	26,498	99.3	5
Invali	d responses include	e no resp	onse or m	iuitiple respor	ises.					
Within the 1	aat 10 maniha			intimate (s -	امدامت	(northornal) -	alationali	n that was		
	ast 12 months, hav			•		• •		p that was:		
Emol	tionally abusive? (e	e.g., calle Male	su ueroga	Female	yene	d at, ridicule Unkne		Total		
			Det		Dat				Det	
lo		Freq.	Pct.	Freq.	Pct.	•	Pct.	Freq.	Pct.	
U		7349	93	15962	89		89	23,806	89.7	
20										
'es lid responses		577 7926	7 30	2081 18043	12 68		11 2	2,728 26,534	99.4	3

Invalid responses include no response or multiple responses.

30

7926

6B. Within the last 12 months, have you been in an intimate (coupled / partnered) relationship that was: Physically abusive? (e.g., kicked, slapped, punched)

18043

Male Female Unknown Total Freq. Pct. Pct. Freq. Freq. Pct. Freq. Pct. 1 No 7741 98 17590 98 504 97 25,869 97.6 🗖 2 Yes 170 2 439 2 18 3 636 2.4 Valid responses = 7911 30 18029 68 522 2 26,505 99.3

68

522

2

26,534

99.4

Invalid responses include no response or multiple responses.

Valid responses =

Reference Group Data Report - Fall 2008 American College Health Association

American College Realth Association		
P.O. Box 28937	June 8, 2009	
Baltimore, MD 21240-8937	FREQUENCY REPORT	
(410) 859-1500	Number of Surveys (n) = 26685	Paper & Web Surveys
www.acha.org		

6C. Within the last 12 months, have you been in an intimate (coupled / partnered) relationship that was: Sexually abusive? (e.g., forced to have sex when you didn't want it, forced to perform an

unwanted sexua	ract on you)							
	Male		Female	•	Unkno	wn	Total	
	Freq.	Pct.	Freq.	Pct.	Freq.	Pct.	Freq.	Pct.
1 No	7825	99	17638	98	506	98	26,006	98.5
2 Yes	50	1	332	2	13	3	401	1.5
Valid responses =	7875	30	17970	68	519	2	26,407	99.0
Invalid responses	include no resp	onse or m	ultinle respo	nses				

Invalid responses include no response or multiple responses.

7A. Do you feel safe on this campus (daytime)?

2	Male	Male		Male Female				wn	Total	
	Freq.	Pct.	Freq.	Pct.	Freq.	Pct.	Freq.	Pct.		
1 Not safe at all	33	0	20	0	13	3	71	0.3 I		
2 Somewhat unsafe	41	1	119	1	8	2	169	0.6		
3 Somewhat safe	705	9	2287	13	81	15	3,081	11.6		
4 Very safe	7156	90	15620	87	425	81	23,230	87.5 ^I		
Valid responses =	7935	30	18046	68	527	2	26,551	99.5		
Invalid response	e include no resp	oneo or n	nultinla rasno	neee						

Invalid responses include no response or multiple responses.

7B. Do you feel safe on this campus (nighttime)?

-	Male	Male)	Unknown		Total	
	Freq.	Pct.	Freq.	Pct.	Freq.	Pct.	Freq.	Pct.
1 Not safe at all	123	2	625	4	37	7	790	3.0 🗖
2 Somewhat unsafe	606	8	3501	19	81	15	4,198	15.8
3 Somewhat safe	3097	39	9562	53	227	43	12,903	48.7
4 Very safe	4100	52	4318	24	181	34	8,610	32.5
Valid responses =	7926	30	18006	68	526	2	26,501	99.3
Invalid responses	include no resp	oneo or m	ultinla respo	neee				

Invalid responses include no response or multiple responses.

7C. Do you feel safe in the community surrounding this school (daytime)?

	Male	Male		Female		Unknown		
	Freq.	Pct.	Freq.	Pct.	Freq.	Pct.	Freq.	Pct.
1 Not safe at all	92	1	174	1	20	4	290	1.1 0
2 Somewhat unsafe	438	6	1336	7	44	8	1,823	6.9 🗖
3 Somewhat safe	2839	36	8040	45	209	40	11,105	41.9
4 Very safe	4558	58	8460	47	252	48	13,287	50.1
Valid responses =	7927	30	18010	68	525	2	26,505	99.3
·								

Invalid responses include no response or multiple responses.

7D. Do you feel safe in the community surrounding this school (nighttime)?

-	Male		Female)	Unkno	wn	Total	
	Freq.	Pct.	Freq.	Pct.	Freq.	Pct.	Freq.	Pct.
1 Not safe at all	682	9	2693	15	87	17	3,476	13.1
2 Somewhat unsafe	2081	26	6600	37	133	26	8,823	33.3
3 Somewhat safe	3089	39	6998	39	211	41	10,312	38.9
4 Very safe	2083	26	1729	10	89	17	3,907	14.7
Valid responses =	7935	30	18020	68	520	2	26,518	99.4
·								

Invalid responses include no response or multiple responses.

8A1. Within the last thirty days, on how many days did you use: Cigarettes?											
	Male		Female		Unknow	wn	Total				
	Freq.	Pct.	Freq.	Pct.	Freq.	Pct.	Freq.	Pct.			
1 Never used	5042	64	12251	68	350	70	17,666	66.7			
2 Have used, but not in last 30	1308	17	3041	17	68	14	4,426	16.7			
3 1 - 2 days	471	6	896	5	28	6	1,395	5.3 🗖			
4 3 - 5 days	217	3	372	2	5	1	596	2.2 🛛			
5 6 - 9 days	116	2	216	1	5	1	338	1.3 🛛			
6 10 - 19 days	180	2	266	2	15	3	461	1.7			
7 20 - 29 days	118	2	175	1	7	1	300	1.1			
8 Used daily	461	6	822	5	24	5	1,315	5.0 🗖			
Valid responses =	7913	30	18039	68	502	2	26,497	99.3			

American College Health Association-National College Health Assessment (ACHA-NCHA-II) Reference Group Data Report - Fall 2008 American College Health Association P.O. Box 28937

P.U. BOX 28937	June 8, 2009	
Baltimore, MD 21240-8937	FREQUENCY REPORT	
(410) 859-1500	Number of Surveys (n) = 2668	35 Paper & Web Surveys
www.acha.org		

8A2. Within the last thirty days,	on how ma	any days	did you use	: Т	obacco fro	m a water j	pipe (hookah)	?
	Male		Female		Unknown		Total	
	Freq.	Pct.	Freq.	Pct.	Freq.	Pct.	Freq.	Pct.
1 Never used	5122	65	13088	73	338	68	18,575	70.1
2 Have used, but not in last 30	1726	22	3408	19	108	22	5,249	19.8 💻
3 1 - 2 days	615	8	1040	6	28	6	1,685	6.4 🗖
4 3 - 5 days	195	3	268	2	8	2	472	1.8
5 6 - 9 days	114	1	110	1	5	1	229	0.9
6 10 - 19 days	77	1	78	0	4	1	160	0.6
7 20 - 29 days	41	1	34	0	3	1	79	0.3 I
8 Used daily	24	0	9	0	5	1	42	0.2
Valid responses =	7914	30	18035	68	499	2	26,491	99.3

Invalid responses include no response or multiple responses.

8A3. Within the last thirty days, o	n how ma	any days	did you use	:	Cigars, little	cigars, clo	ve cigarettes	?	
	Male				Unknov	wn	Total		
	Freq.	Pct.	Freq.	Pct.	Freq.	Pct.	Freq.	Pct.	
1 Never used	4707	60	14089	78	357	72	19,176	72.4	
2 Have used, but not in last 30	1991	25	2965	16	92	18	5,056	19.1 🗖	
3 1 - 2 days	725	9	621	3	30	6	1,381	5.2 🗖	
4 3 - 5 days	226	3	149	1	11	2	387	1.5 🛛	
5 6 - 9 days	113	1	85	1	2	0	202	0.8	
6 10 - 19 days	72	1	77	0	2	0	151	0.6	
7 20 - 29 days	31	0	28	0	2	0	61	0.2 I	
8 Used daily	39	1	29	0	3	1	75	0.3	
Valid responses =	7904	30	18043	68	499	2	26.489	99.3	

Invalid responses include no response or multiple responses.

8A4. Within the last thirty days,	on how m	any days	did you use	e:	Smokeless t	obacco?			
	Male		Female)	Unkno	wn	Total		
	Freq.	Pct.	Freq.	Pct.	Freq.	Pct.	Freq.	Pct.	
1 Never used	6404	81	17104	95	431	87	23,971	90.7	
2 Have used, but not in last 30	938	12	712	4	46	9	1,701	6.4	
3 1 - 2 days	157	2	69	0	8	2	234	0.9	1
4 3 - 5 days	56	1	33	0	3	1	92	0.3	1
5 6 - 9 days	68	1	37	0	4	1	110	0.4	1
6 10 - 19 days	70	1	34	0	2	0	106	0.4	1
7 20 - 29 days	53	1	4	0	2	0	60	0.2	ļ
8 Used daily	142	2	11	0	2	0	159	0.6	I
Valid responses =	7888	30	18004	68	498	2	26,433	99.1	
the conflict on a second se			والمراجب والمراجات						

Invalid responses include no response or multiple responses.

8A5. Within the last thirty days,	on how ma	any days	e: A	Icohol (bee				
	Male		Female	9	Unkno	wn	Total	
	Freq.	Pct.	Freq.	Pct.	Freq.	Pct.	Freq.	Pct.
1 Never used	1806	23	4155	23	126	25	6,097	23.1
2 Have used, but not in last 30	969	12	2615	15	62	12	3,654	13.8
3 1 - 2 days	1149	15	3331	19	83	17	4,570	17.3
4 3 - 5 days	1205	15	3091	17	82	16	4,386	16.6
5 6 - 9 days	1288	16	2639	15	61	12	3,991	15.1
6 10 - 19 days	1028	13	1700	9	69	14	2,798	10.6
7 20 - 29 days	321	4	372	2	6	1	700	2.6 🗖
8 Used daily	122	2	93	1	10	2	229	0.9
Valid responses =	7888	30	17996	68	499	2	26,425	99.0

American College Health Association-National College Health Assessment (ACHA-NCHA-II) Reference Group Data Report - Fall 2008 American College Health Association

American Conege nearth Association		
P.O. Box 28937	June 8, 2009	
Baltimore, MD 21240-8937	FREQUENCY REPORT	
(410) 859-1500	Number of Surveys (n) = 2668	5 Paper & Web Surveys
www.acha.org		

8A6. Within the last thirty days,	6. Within the last thirty days, on how many days did you use:						Marijuana (pot, weed, hashish, hash oil)?					
	Male Female			•	Unkno	wn	Total					
	Freq.	Pct.	Freq.	Pct.	Freq.	Pct.	Freq.	Pct.				
1 Never used	4977	63	12426	69	337	68	17,764	67.1				
2 Have used, but not in last 30	1439	18	3345	19	69	14	4,861	18.4 💻				
3 1 - 2 days	432	6	911	5	23	5	1,370	5.2 🗖				
4 3 - 5 days	264	3	397	2	14	3	675	2.5 🛛				
5 6 - 9 days	169	2	306	2	8	2	485	1.8				
6 10 - 19 days	215	3	281	2	16	3	512	1.9 🛛				
7 20 - 29 days	172	2	175	1	10	2	357	1.3				
8 Used daily	254	3	170	1	20	4	449	1.7				
Valid responses =	7922	30	18011	68	497	2	26,473	99.2				

Invalid responses include no response or multiple responses.

8A7. Within the last thirty days,	on how ma	any days	did you use:	C	cocaine (cra	ick, rock, f	reebase)?		
	Male		Female		Unkno	wn	Total		
	Freq.	Pct.	Freq.	Pct.	Freq.	Pct.	Freq.	Pct.	
1 Never used	7312	92	17077	95	461	93	24,885	94.0	
2 Have used, but not in last 30	478	6	803	5	29	6	1,313	5.0 🗖	
3 1 - 2 days	64	1	94	1	5	1	163	0.6	
4 3 - 5 days	24	0	25	0	0	0	49	0.2	
5 6 - 9 days	12	0	10	0	0	0	22	0.1	
6 10 - 19 days	5	0	6	0	0	0	11	0.0	
7 20 - 29 days	1	0	2	0	0	0	3	0.0	
8 Used daily	15	0	7	0	3	1	30	0.1	
Valid responses =	7911	30	18024	68	498	2	26,476	99.2	
Invalid responses inclu	do no roco	onco or m	ultiple record	0000					

Invalid responses include no response or multiple responses.

8A8. Within the last thirty days,	3A8. Within the last thirty days, on how many days did you use						Methamphetamine (crystal, meth, ice, cra					
	Male		Female		Unknown		Total					
	Freq.	Pct.	Freq.	Pct.	Freq.	Pct.	Freq.	Pct.				
1 Never used	7705	97	17754	99	481	97	25,977	98.1				
2 Have used, but not in last 30	184	2	258	1	10	2	453	1.7				
3 1 - 2 days	9	0	10	0	1	0	20	0.1				
4 3 - 5 days	3	0	2	0	0	0	5	0.0				
5 6 - 9 days	2	0	1	0	0	0	3	0.0				
6 10 - 19 days	1	0	4	0	0	0	5	0.0				
7 20 - 29 days	2	0	0	0	0	0	2	0.0				
8 Used daily	13	0	4	0	3	1	25	0.1				
Valid responses =	7919	30	18033	68	495	2	26,490	99.3				
Involid rosponsos inclu	do no roon	onoo or m	ultiple reeper									

Invalid responses include no response or multiple responses.

8A9. Within the last thirty days,	on how m	any days	did you use:	Ċ	Other amphe	etamines (o	diet pills, ben	nies)?	
	Male		Female	nale Unknown			Total		
	Freq.	Pct.	Freq.	Pct.	Freq.	Pct.	Freq.	Pct.	
1 Never used	7455	94	16854	94	459	93	24,802	93.7 🗖	
2 Have used, but not in last 30	298	4	794	4	26	5	1,122	4.2 🗖	
3 1 - 2 days	48	1	113	1	4	1	165	0.6	
4 3 - 5 days	37	1	61	0	1	0	99	0.4 I	
5 6 - 9 days	11	0	57	0	0	0	68	0.3 I	
6 10 - 19 days	15	0	58	0	2	0	75	0.3 I	
7 20 - 29 days	8	0	32	0	1	0	41	0.2	
8 Used daily	27	0	65	0	3	1	100	0.4	
Valid responses =	7899	30	18034	68	496	2	26,472	99.2	

American College Health Association-National College Health Assessment (ACHA-NCHA-II) Reference Group Data Report - Fall 2008 American College Health Association

P.O. Box 28937	June 8, 2009	
Baltimore, MD 21240-8937	FREQUENCY REPORT	
(410) 859-1500	Number of Surveys (n) = 26685	5 Paper & Web Surveys
www.acha.org		

8B1. Within the last thirty days,	on how ma	any days	did you use	: S	edatives (d	owners, lu	des)?		
	Male		Female	Female		Unknown			
	Freq.	Pct.	Freq.	Pct.	Freq.	Pct.	Freq.	Pct.	
1 Never used	7383	93	17054	95	466	94	24,938	94.1	
2 Have used, but not in last 30	380	5	672	4	18	4	1,074	4.1	
3 1 - 2 days	75	1	150	1	4	1	229	0.9	1
4 3 - 5 days	29	0	61	0	4	1	94	0.4	I.
5 6 - 9 days	21	0	45	0	1	0	67	0.3	I
6 10 - 19 days	12	0	32	0	0	0	44	0.2	1
7 20 - 29 days	5	0	10	0	0	0	15	0.1	I
8 Used daily	16	0	26	0	4	1	50	0.2	I
Valid responses =	7921	30	18050	68	497	2	26,511	99.3	

Invalid responses include no response or multiple responses.

8B2. Within the last thirty days,	on how m	any days	did you use:	: н	lallucinoge	ns (LSD, P	CP)?		
	Male		Female		Unkno	wn	Total		
	Freq.	Pct.	Freq.	Pct.	Freq.	Pct.	Freq.	Pct.	
1 Never used	7298	92	17251	96	456	93	25,041	94.5	
2 Have used, but not in last 30	502	6	677	4	29	6	1,210	4.6 🗖	
3 1 - 2 days	76	1	81	0	4	1	161	0.6	
4 3 - 5 days	19	0	11	0	1	0	31	0.1 I	
5 6 - 9 days	1	0	9	0	0	0	10	0.0	
6 10 - 19 days	2	0	2	0	0	0	4	0.0	
7 20 - 29 days	2	0	3	0	0	0	5	0.0	
8 Used daily	13	0	3	0	3	1	24	0.1	
Valid responses =	7913	30	18037	68	493	2	26,486	99.3	
Invalid responses inclu	do no roco	onco or m	ultiple record						

Invalid responses include no response or multiple responses.

8B3. Within the last thirty days, o	on how ma	any days	did you use	: A	nabolic ste	roids (Tes	tosterone)?	
	Male		Female		Unkno	wn	Total	
	Freq.	Pct.	Freq.	Pct.	Freq.	Pct.	Freq.	Pct.
1 Never used	7763	98	17936	100	487	98	26,220	99.0
2 Have used, but not in last 30	118	2	79	0	5	1	203	0.8
3 1 - 2 days	9	0	3	0	0	0	12	0.0
4 3 - 5 days	3	0	2	0	0	0	7	0.0
5 6 - 9 days	3	0	2	0	0	0	5	0.0
6 10 - 19 days	3	0	0	0	0	0	3	0.0
7 20 - 29 days	1	0	0	0	0	0	1	0.0
8 Used daily	14	0	4	0	3	1	27	0.1
Valid responses =	7914	30	18026	68	495	2	26,478	99.2
Invalid responses inclus	to no room	onco or m	ultiple reco	2000				

Invalid responses include no response or multiple responses.

	Male		Female	•	Unkno	Total		
	Freq.	Pct.	Freq.	Pct.	Freq.	Pct.	Freq.	Pct.
Never used	7619	96	17778	99	477	97	25,913	97.9
Have used, but not in last 30	221	3	206	1	9	2	436	1.6
1 - 2 days	23	0	19	0	2	0	44	0.2
3 - 5 days	11	0	11	0	0	0	22	0.1
6 - 9 days	7	0	3	0	0	0	10	0.0
10 - 19 days	6	0	1	0	1	0	8	0.0
20 - 29 days	5	0	1	0	0	0	6	0.0
Used daily	12	0	6	0	4	1	26	0.1
alid responses =	7904	30	18025	68	493	2	26,465	99.2

American College Health Association-National College Health Assessment (ACHA-NCHA-II) Reference Group Data Report - Fall 2008 American College Health Association

P.O. Box 28937	June 8, 2009	
Baltimore, MD 21240-8937	FREQUENCY REPORT	
(410) 859-1500	Number of Surveys (n) =	26685 Paper & Web Surveys
www.acha.org		

	Male	on how many days did you use: Male Female				ue, solven wn	Total	
	Freq.	Pct.	Freq.	Pct.	Freq.	Pct.	Freq.	Pct.
1 Never used	7682	97	17733	99	485	98	25,937	98.1
2 Have used, but not in last 30	182	2	232	1	5	1	421	1.6
3 1 - 2 days	18	0	21	0	1	0	40	0.2
4 3 - 5 days	5	0	7	0	0	0	12	0.0
5 6 - 9 days	4	0	4	0	0	0	8	0.0
6 10 - 19 days	4	0	0	0	0	0	4	0.0
7 20 - 29 days	1	0	1	0	0	0	2	0.0
8 Used daily	10	0	5	0	4	1	23	0.1
/alid responses =	7906	30	18003	68	495	2	26,447	99.1

Invalid responses include no response or multiple responses.

8B6. Within the last thirty days,	on how ma	any days	did you use:	M	IDMA (Ecst	asy)?			
	Male		Female		Unkno	wn	Total		
	Freq.	Pct.	Freq.	Pct.	Freq.	Pct.	Freq.	Pct.	
1 Never used	7382	93	17177	95	461	93	25,056	94.7	
2 Have used, but not in last 30	420	5	737	4	26	5	1,186	4.5 🗖	
3 1 - 2 days	62	1	78	0	4	1	144	0.5	
4 3 - 5 days	19	0	10	0	1	0	30	0.1 I	
5 6 - 9 days	5	0	2	0	1	0	8	0.0	
6 10 - 19 days	4	0	4	0	0	0	8	0.0	
7 20 - 29 days	1	0	4	0	0	0	5	0.0	
8 Used daily	13	0	3	0	3	1	23	0.1 ^I	
Valid responses =	7906	30	18015	68	496	2	26,460	99.2	
Invalid responses inclu	da na rasa	onso or m	ultinla respon	200					

Invalid responses include no response or multiple responses.

8B7. Within the last thirty days,	on how ma	any days	did you use	: C	Other club d	rugs (GHB	, Ketamine, F	Rohypnol)?
	Male				Unknown		Total	
	Freq.	Pct.	Freq.	Pct.	Freq.	Pct.	Freq.	Pct.
1 Never used	7703	98	17800	99	486	98	26,028	98.3
2 Have used, but not in last 30	173	2	203	1	7	1	383	1.4
3 1 - 2 days	10	0	10	0	0	0	20	0.1
4 3 - 5 days	0	0	2	0	0	0	2	0.0
5 6 - 9 days	2	0	0	0	0	0	2	0.0
6 10 - 19 days	2	0	1	0	1	0	4	0.0
7 20 - 29 days	1	0	1	0	0	0	2	0.0
8 Used daily	12	0	5	0	3	1	24	0.1
Valid responses =	7903	30	18022	68	497	2	26,465	99.2
Involid rooponoo inclu	do no roon	onoo or m	ultiple reepe					

Invalid responses include no response or multiple responses.

8B8. Within the last thirty days,	on how ma	any days	did you use:	c	ther illegal	drugs?			
	Male		Female		Unknown		Total		
	Freq.	Pct.	Freq.	Pct.	Freq.	Pct.	Freq.	Pct.	
1 Never used	7343	93	17221	96	470	95	25,072	95.0	
2 Have used, but not in last 30	431	6	629	4	14	3	1,074	4.1	
3 1 - 2 days	47	1	61	0	4	1	112	0.4 I	
4 3 - 5 days	20	0	19	0	1	0	40	0.2	
5 6 - 9 days	11	0	13	0	2	0	26	0.1	
6 10 - 19 days	10	0	16	0	0	0	26	0.1	
7 20 - 29 days	9	0	5	0	0	0	14	0.1 I	
8 Used daily	15	0	16	0	4	1	39	0.1	
Valid responses =	7886	30	17980	68	495	2	26,403	98.9	
Invalid recognose inclu	do no roco	onco or m	ultiple record						

American College Health Association

P.O. Box 28937	June 8, 2009	
Baltimore, MD 21240-8937	FREQUENCY REPORT	
(410) 859-1500	Number of Surveys (n) = 26685	Paper & Web Surveys
www.acha.org		

9A1. Within the last thirty days, how often do you think the typical student at your school used:

arettes?	

eiguietteei								
-	Male	Female)	Unkno	wn	Total	
	Freq.	Pct.	Freq.	Pct.	Freq.	Pct.	Freq.	Pct.
1 Never used	607	8	1049	6	53	11	1,710	6.5
2 Have used, but not in last 30	966	12	1833	10	47	10	2,854	10.9
3 1 - 2 days	944	12	1844	10	55	12	2,845	10.9
4 3 - 5 days	1075	14	1970	11	68	14	3,116	11.9
5 6 - 9 days	1096	14	2256	13	63	13	3,420	13.1
6 10 - 19 days	1308	17	3039	17	52	11	4,406	16.8
7 20 - 29 days	392	5	1073	6	21	4	1,487	5.7
8 Used daily	1451	19	4738	27	117	25	6,322	24.2
Valid responses =	7839	30	17802	68	476	2	26,160	98.0
Invalid responses inclu	ida na rasn	oneo or m	ultinla racha	neee				

Invalid responses include no response or multiple responses.

9A2. Within the last thirty days, how often do you think the typical student at your school used: Tobacco from a water pipe (hookah)?

TODACCO ITOTT a Water	pipe (1100	naii) :							
	Male		Female	•	Unkno	wn	Total		
	Freq.	Pct.	Freq.	Pct.	Freq.	Pct.	Freq.	Pct.	
1 Never used	1266	16	2523	14	88	19	3,889	15.0	
2 Have used, but not in last 30	1499	19	3148	18	67	14	4,720	18.2	
3 1 - 2 days	1789	23	4048	23	113	24	5,957	23.0	
4 3 - 5 days	1221	16	2684	15	59	13	3,969	15.3	
5 6 - 9 days	887	11	2309	13	57	12	3,257	12.5	
6 10 - 19 days	621	8	1655	9	39	8	2,318	8.9	
7 20 - 29 days	218	3	622	4	14	3	855	3.3 🗖	
8 Used daily	282	4	671	4	32	7	990	3.8 🗖	
Valid responses =	7783	30	17660	68	469	2	25,955	97.3	
Invalid responses inclu	de no respi	onse or m	ultinle respo	nses					

Invalid responses include no response or multiple responses.

9A3. Within the last thirty days, how often do you think the typical student at your school used: Cigars, little cigars, clove cigarettes?

Olgais, intie cigais, c	love cigait	511031						
	Male		Female	•	Unkno	wn	Total	
	Freq.	Pct.	Freq.	Pct.	Freq.	Pct.	Freq.	Pct.
1 Never used	1115	14	2619	15	88	19	3,831	14.8
2 Have used, but not in last 30	1615	21	3530	20	66	14	5,220	20.1
3 1 - 2 days	1751	23	3885	22	103	22	5,747	22.1
4 3 - 5 days	1263	16	2463	14	68	15	3,801	14.6
5 6 - 9 days	868	11	2057	12	57	12	2,983	11.5
6 10 - 19 days	545	7	1408	8	22	5	1,976	7.6
7 20 - 29 days	220	3	627	4	16	3	864	3.3 💻
8 Used daily	403	5	1073	6	46	10	1,528	5.9
Valid responses =	7780	30	17662	68	466	2	25,950	97.2

Invalid responses include no response or multiple responses.

9A4. Within the last thirty days, how often do you think the typical student at your school used: Smokeless tobacco?

Sillokeless tobacco :									
	Male		Female		Unkno	wn	Total		
	Freq.	Pct.	Freq.	Pct.	Freq.	Pct.	Freq.	Pct.	
1 Never used	1929	25	4421	25	128	28	6,490	25.2 🗖	
2 Have used, but not in last 30	1573	20	3550	20	81	17	5,214	20.2	
3 1 - 2 days	1382	18	3198	18	78	17	4,664	18.1 🗖	
4 3 - 5 days	866	11	1821	10	39	8	2,728	10.6 💻	
5 6 - 9 days	751	10	1568	9	48	10	2,368	9.2 🗖	
6 10 - 19 days	588	8	1328	8	34	7	1,953	7.6	
7 20 - 29 days	213	3	588	3	15	3	817	3.2 🗖	
8 Used daily	426	6	1065	6	43	9	1,540	6.0	
Valid responses =	7728	30	17539	68	466	2	25,774	96.6	

American College Health Association

American College Health Association		
P.O. Box 28937	June 8, 2009	
Baltimore, MD 21240-8937	FREQUENCY REPORT	
(410) 859-1500	Number of Surveys (n) = 266	85 Paper & Web Surveys
www.acha.org		

9A5. Within the last thirty days, how often do you think the typical student at your school used:

Alcohol (beer, wine, li	iquor)?								
	Male		Female)	Unkno	wn	Total		
	Freq.	Pct.	Freq.	Pct.	Freq.	Pct.	Freq.	Pct.	
1 Never used	273	4	496	3	38	8	808	3.1	
2 Have used, but not in last 30	237	3	434	3	12	3	684	2.6	
3 1 - 2 days	504	7	1152	7	46	10	1,703	6.5	
4 3 - 5 days	798	10	1567	9	40	9	2,411	9.3	
5 6 - 9 days	1746	22	3377	19	78	17	5,208	20.0	
6 10 - 19 days	2423	31	5628	32	116	25	8,177	31.4	
7 20 - 29 days	886	11	2505	14	63	13	3,460	13.3	
8 Used daily	940	12	2543	14	78	17	3,571	13.7	
Valid responses =	7807	30	17702	68	471	2	26,022	97.5	
Invalid responses inclu	ide no resp	onse or m	ultinle respo	nses					

Invalid responses include no response or multiple responses.

9A6. Within the last thirty days, how often do you think the typical student at your school used: Marijuana (pot, weed, hashish, hash oil)?

wanjuana (pot, weed,	nasnisn, i	iasii oii)	ſ					
	Male		Female)	Unkno	wn	Total	
	Freq.	Pct.	Freq.	Pct.	Freq.	Pct.	Freq.	Pct.
1 Never used	817	11	1627	9	74	16	2,521	9.7
2 Have used, but not in last 30	1068	14	2076	12	41	9	3,192	12.3
3 1 - 2 days	1303	17	2701	15	69	15	4,077	15.7
4 3 - 5 days	1248	16	2631	15	60	13	3,945	15.2
5 6 - 9 days	1244	16	2852	16	60	13	4,158	16.0
6 10 - 19 days	1130	15	2946	17	63	13	4,150	16.0
7 20 - 29 days	429	6	1266	7	41	9	1,738	6.7
8 Used daily	549	7	1511	9	61	13	2,127	8.2
Valid responses =	7788	30	17610	68	469	2	25,908	97.1
Invalid responses inclu	da na rasa	oneo or m	ultinla respo	neee				

Invalid responses include no response or multiple responses.

9A7. Within the last thirty days, how often do you think the typical student at your school used: Cocaine (crack, rock, freebase)?

Cocame (crack, rock,	neebase)	•							
	Male		Female		Unknown		Total		
	Freq.	Pct.	Freq.	Pct.	Freq.	Pct.	Freq.	Pct.	
1 Never used	3623	47	7049	40	185	40	10,873	42.0	
2 Have used, but not in last 30	1644	21	4087	23	98	21	5,838	22.5	
3 1 - 2 days	1339	17	3053	17	78	17	4,478	17.3	
4 3 - 5 days	511	7	1503	9	37	8	2,053	7.9	
5 6 - 9 days	315	4	945	5	23	5	1,283	5.0	
6 10 - 19 days	144	2	512	3	21	5	677	2.6	
7 20 - 29 days	89	1	268	2	11	2	368	1.4	0
8 Used daily	99	1	213	1	13	3	330	1.3	0
Valid responses =	7764	30	17630	68	466	2	25,900	97.1	
· · · · · · · ·			1.1.1						

Invalid responses include no response or multiple responses.

9A8. Within the last thirty days, how often do you think the typical student at your school used:

Methamphetamine (cr	ystal meth	ı, ice, cra	nk)?					
	Male		Female	1	Unkno	wn	Total	
	Freq.	Pct.	Freq.	Pct.	Freq.	Pct.	Freq.	Pct.
1 Never used	4396	57	8842	50	235	51	13,496	52.1
2 Have used, but not in last 30	1535	20	3815	22	94	20	5,449	21.0
3 1 - 2 days	1065	14	2642	15	58	13	3,769	14.5
4 3 - 5 days	354	5	1071	6	27	6	1,455	5.6 🗖
5 6 - 9 days	190	2	575	3	21	5	787	3.0 🗖
6 10 - 19 days	94	1	311	2	9	2	415	1.6
7 20 - 29 days	68	1	214	1	11	2	293	1.1
8 Used daily	82	1	166	1	10	2	262	1.0
Valid responses =	7784	30	17636	68	465	2	25,926	97.2

American College Health Association

 P.O. Box 28937
 June 8, 2009

 Baltimore, MD 21240-8937
 FREQUENCY REPORT

 (410) 859-1500
 Number of Surveys (n) = 26685 Pa

 www.acha.org
 26685 Pa

26685 Paper & Web Surveys

9A9. Within the last thirty days, how often do you think the typical student at your school used:

Other amphetamine (diet pills, b	pennies)?							
	Male		Female)	Unkno	wn	Total		
	Freq.	Pct.	Freq.	Pct.	Freq.	Pct.	Freq.	Pct.	
1 Never used	3726	48	6598	37	197	42	10,538	40.7	
2 Have used, but not in last 30	1602	21	3835	22	92	20	5,537	21.4	
3 1 - 2 days	1162	15	2782	16	67	14	4,015	15.5	
4 3 - 5 days	483	6	1508	9	41	9	2,035	7.9	
5 6 - 9 days	355	5	1172	7	27	6	1,558	6.0	
6 10 - 19 days	196	3	872	5	19	4	1,087	4.2	
7 20 - 29 days	113	2	439	3	11	2	563	2.2	
8 Used daily	131	2	440	3	12	3	588	2.3	
Valid responses =	7768	30	17646	68	466	2	25,921	97.1	
Invalid responses inclu	ida na rasn	oneo or m	ultinla racha	neee					

Invalid responses include no response or multiple responses.

9B1. Within the last thirty days, how often do you think the typical student at your school used: Sedatives (downers, ludes)?

ocuuives (uowiicis, i	uucs).								
	Male		Female	•	Unkno	wn	Total		
	Freq.	Pct.	Freq.	Pct.	Freq.	Pct.	Freq.	Pct.	
1 Never used	3577	46	6799	39	193	42	10,585	40.9	
2 Have used, but not in last 30	1684	22	3965	23	96	21	5,754	22.2	
3 1 - 2 days	1281	17	3224	18	80	17	4,591	17.7	
4 3 - 5 days	549	7	1528	9	37	8	2,117	8.2	
5 6 - 9 days	332	4	1006	6	21	5	1,359	5.2	
6 10 - 19 days	171	2	572	3	14	3	758	2.9	
7 20 - 29 days	81	1	288	2	13	3	383	1.5	0
8 Used daily	100	1	243	1	11	2	358	1.4	0
Valid responses =	7775	30	17625	68	465	2	25,905	97.1	
Invalid responses inclue	de no resp	onse or m	ultiple respo	inses.					

9B2. Within the last thirty days, how often do you think the typical student at your school used: Hallucinogens (LSD, PCP)?

	FOF):								
	Male		Female)	Unkno	wn	Total		
	Freq.	Pct.	Freq.	Pct.	Freq.	Pct.	Freq.	Pct.	
1 Never used	3891	50	7840	45	210	46	11,962	46.2	
2 Have used, but not in last 30	1703	22	4278	24	99	21	6,085	23.5 🗖	
3 1 - 2 days	1215	16	2869	16	76	17	4,168	16.1 💻	
4 3 - 5 days	451	6	1197	7	30	7	1,680	6.5 🗖	
5 6 - 9 days	249	3	720	4	19	4	988	3.8 🗖	
6 10 - 19 days	111	1	344	2	9	2	464	1.8 🗖	
7 20 - 29 days	80	1	227	1	9	2	317	1.2	
8 Used daily	72	1	143	1	10	2	229	0.9	
Valid responses =	7772	30	17618	68	462	2	25,893	97.0	
			1.1.1						

Invalid responses include no response or multiple responses.

9B3. Within the last thirty days, how often do you think the typical student at your school used: Anabolic steroids (Testosterone)?

Anabolio Sterolas (Te	31031010110	·)·						
	Male		Female	•	Unkno	wn	Total	
	Freq.	Pct.	Freq.	Pct.	Freq.	Pct.	Freq.	Pct.
1 Never used	4075	53	7942	45	214	47	12,248	47.4
2 Have used, but not in last 30	1422	18	3706	21	93	20	5,232	20.2
3 1 - 2 days	1046	14	2616	15	67	15	3,735	14.4
4 3 - 5 days	493	6	1351	8	27	6	1,874	7.2 🗖
5 6 - 9 days	343	4	946	5	26	6	1,315	5.1 🗖
6 10 - 19 days	191	3	546	3	10	2	747	2.9 🗖
7 20 - 29 days	90	1	283	2	9	2	382	1.5
8 Used daily	104	1	202	1	14	3	324	1.3
Valid responses =	7764	30	17592	68	460	2	25,857	96.9
· · · · · ·								

American College Health Association

American Obliege Health Association		
P.O. Box 28937	June 8, 2009	
Baltimore, MD 21240-8937	FREQUENCY REPORT	
(410) 859-1500	Number of Surveys (n) = 2668	85 Paper & Web Surveys
www.acha.org		

9B4. Within the last thirty days, how often do you think the typical student at your school used:

Opiates (heroine, sma	ack)?								
• • •	Male		Female	•	Unkno	wn	Total		
	Freq.	Pct.	Freq.	Pct.	Freq.	Pct.	Freq.	Pct.	
1 Never used	4595	59	9435	54	245	53	14,299	55.4 🗖	
2 Have used, but not in last 30	1394	18	3588	20	88	19	5,079	19.7 🗖	
3 1 - 2 days	993	13	2463	14	60	13	3,517	13.6 🗖	
4 3 - 5 days	339	4	924	5	28	6	1,293	5.0	
5 6 - 9 days	204	3	557	3	13	3	774	3.0	1
6 10 - 19 days	102	1	260	2	9	2	372	1.4	
7 20 - 29 days	58	1	211	1	8	2	277	1.1 🛛	
8 Used daily	72	1	123	1	10	2	209	0.8	
Valid responses =	7757	30	17561	68	461	2	25,820	96.8	
Invalid responses inclu	do no roon	onco or m	ultiple record	0000					

Invalid responses include no response or multiple responses.

9B5. Within the last thirty days, how often do you think the typical student at your school used: Inhalants (glue, solvents, gas)?

initialiants (glue, solve)	ma, yaaji								
	Male		Female	•	Unkno	wn	Total		
	Freq.	Pct.	Freq.	Pct.	Freq.	Pct.	Freq.	Pct.	
1 Never used	4416	57	8849	50	239	52	13,524	52.4	
2 Have used, but not in last 30	1557	20	3992	23	92	20	5,651	21.9	
3 1 - 2 days	997	13	2495	14	64	14	3,559	13.8	
4 3 - 5 days	334	4	998	6	26	6	1,362	5.3	
5 6 - 9 days	209	3	596	3	17	4	822	3.2	
6 10 - 19 days	100	1	286	2	5	1	391	1.5	0
7 20 - 29 days	69	1	211	1	8	2	288	1.1	0
8 Used daily	72	1	132	1	9	2	217	0.8	0
Valid responses =	7754	30	17559	68	460	2	25,814	96.7	
Invalid responses inclu	do no roch	onco or m	ultiple respo	neoe					

Invalid responses include no response or multiple responses.

9B6. Within the last thirty days, how often do you think the typical student at your school used: MDMA (Ecstasy)?

MDMA (LOStaby).									
	Male		Female)	Unkno	wn	Total		
	Freq.	Pct.	Freq.	Pct.	Freq.	Pct.	Freq.	Pct.	
1 Never used	3682	47	7381	42	197	43	11,277	43.7	
2 Have used, but not in last 30	1686	22	4299	25	105	23	6,102	23.6	
3 1 - 2 days	1246	16	2997	17	68	15	4,315	16.7	
4 3 - 5 days	517	7	1294	7	38	8	1,852	7.2	
5 6 - 9 days	298	4	773	4	18	4	1,089	4.2	
6 10 - 19 days	151	2	429	2	14	3	595	2.3	
7 20 - 29 days	102	1	250	1	9	2	361	1.4	0
8 Used daily	80	1	136	1	10	2	230	0.9	0
Valid responses =	7762	30	17559	68	459	2	25,821	96.8	
			1.1.1						

Invalid responses include no response or multiple responses.

9B7. Within the last thirty days, how often do you think the typical student at your school used:

Other club drugs (GH	B, Ketamii	ne, Rohy	onol)?					
	Male		Female	•	Unkno	wn	Total	
	Freq.	Pct.	Freq.	Pct.	Freq.	Pct.	Freq.	Pct.
1 Never used	4340	56	8747	50	236	51	13,346	51.6
2 Have used, but not in last 30	1489	19	3827	22	86	19	5,411	20.9
3 1 - 2 days	1066	14	2627	15	71	16	3,766	14.6
4 3 - 5 days	374	5	1066	6	26	6	1,468	5.7 🗖
5 6 - 9 days	227	3	638	4	18	4	883	3.4 🗖
6 10 - 19 days	117	2	317	2	5	1	440	1.7
7 20 - 29 days	80	1	222	1	8	2	310	1.2
8 Used daily	74	1	130	1	9	2	217	0.8
Valid responses =	7767	30	17574	68	459	2	25,841	96.8

American College Health Association

P.O. Box 28937	June 8, 2009	
Baltimore, MD 21240-8937	FREQUENCY REPORT	
(410) 859-1500	Number of Surveys (n) = 26685	Paper & Web Surveys
www.acha.org		

9B8. Within the last thirty days, how often do you think the typical student at your school used:

	Male		Female	•	Unkno	wn	Total		
	Freq.	Pct.	Freq.	Pct.	Freq.	Pct.	Freq.	Pct.	
1 Never used	3735	48	7271	42	202	44	11,223	43.6	
2 Have used, but not in last 30	1706	22	4335	25	97	21	6,149	23.9	
3 1 - 2 days	1190	15	2881	16	74	16	4,150	16.1	
4 3 - 5 days	444	6	1189	7	29	6	1,664	6.5	
5 6 - 9 days	286	4	795	5	23	5	1,105	4.3	
6 10 - 19 days	154	2	497	3	9	2	661	2.6	
7 20 - 29 days	90	1	276	2	8	2	374	1.5	
8 Used daily	129	2	295	2	15	3	444	1.7	
Valid responses =	7734	30	17539	68	457	2	25,770	96.6	

Invalid responses include no response or multiple responses.

10. The last time you "partied"/socialized, how many alcoholic drinks did you have?

	Male	Male		Female		Unknown			
Drinks	Freq.	Pct.	Freq.	Pct.	Freq.	Pct.	Freq.	Pct.	
0	2388	30	5695	32	132	27	8,230	31.2	
1-2	1078	14	3982	22	93	19	5,161	19.6	
3-4	1176	15	3796	21	78	16	5,055	19.1	
5-6	1070	14	2508	14	70	15	3,650	13.8	
7-8	774	10	1112	6	43	9	1,931	7.3	
9-10	615	8	522	3	25	5	1,167	4.4 🗖	
11-12	346	4	164	1	19	4	529	2.0 🗖	
13-14	97	1	44	0	4	1	145	0.5	
15-16	194	3	78	0	13	3	285	1.1 🛛	
GE 17	175	2	57	0	7	1	245	0.9 🛛	
Valid responses=	7913	30	17958	68	484	2	26,398	98.9	

Invalid responses include no response or multiple responses.

	Mean	Median	Std Dev	Min	Мах
Male	4.54	3.00	5.18	0	99
Female	2.86	2.00	3.19	0	60
Overall	3.40	2.00	4.08	0	99

11. The last time you "partied"/socialized, how many hours did you drink alcohol?

	Male		Female		Unkno	wn	Total	
Hours	Freq.	Pct.	Freq.	Pct.	Freq.	Pct.	Freq.	Pct.
0	2399	31	5733	32	134	28	8,281	31.6
1-2	1208	15	3112	17	89	19	4,418	16.9
3-4	2302	29	5175	29	142	30	7,630	29.1
5-6	1507	19	3061	17	77	16	4,649	17.7
7-8	288	4	589	3	24	5	901	3.4 🗖
9-10	67	1	93	1	5	1	165	0.6
11-12	45	1	52	0	1	0	100	0.4
13-14	6	0	7	0	1	0	14	0.1
15-16	4	0	3	0	1	0	8	0.0
GE 17	16	0	25	0	2	0	44	0.2
alid responses =	7842	30	17850	68	476	2	26,210	98.2
	ses include no respo	onse or m	ultiple respo	inses.				

	Mean	Median	Std Dev	Min	Max
Male	2.81	3.00	2.82	0	60
Female	2.59	3.00	2.57	0	56
Overall	2.66	3.00	2.66	0	60

American College Health Association

American College Health Association-National College Health Assessment (ACHA-NCHA-II) Reference Group Data Report - Fall 2008

American College Health AssociationP.O. Box 28937June 8, 2009Baltimore, MD 21240-8937FREQUENCY REPORT(410) 859-1500Number of Surveys (n) = 26685www.acha.orgPaper & Web Surveys

12. How many drinks of alcohol do you think the typical student at your school had the last time he/she "partied"/socialized?

	Male		Female	•	Unkno	wn	Total	
Drinks	Freq.	Pct.	Freq.	Pct.	Freq.	Pct.	Freq.	Pct.
0	506	6	907	5	40	8	1,455	5.6
1-2	650	8	1439	8	40	8	2,137	8.2
3-4	1926	25	5181	29	101	21	7,218	27.5
5-6	2435	31	5897	33	148	31	8,489	32.4
7-8	1226	16	2502	14	70	15	3,804	14.5
9-10	712	9	1368	8	51	11	2,134	8.1 💻
11-12	191	2	246	1	9	2	449	1.7 🗖
13-14	31	0	42	0	2	0	75	0.3
15-16	88	1	148	1	5	1	241	0.9 🛛
GE 17	84	1	117	1	8	2	210	0.8 🛛
Valid responses=	7849	30	17847	68	474	2	26,212	98.2

Invalid responses include no response or multiple responses.

	Mean	Median	Std Dev	Min	Max
Male	5.59	5.00	4.18	0	99
Female	5.27	5.00	3.66	0	99
Overall	5.38	5.00	3.87	0	99

13. Over the last two weeks, how many times have you had five or more drinks of alcohol at a sitting?

	Male		Female		Unknown		Total	
	Freq.	Pct.	Freq.	Pct.	Freq.	Pct.	Freq.	Pct.
1 N/A, Don't drink	1986	25	4595	25	107	22	6,700	25.3
2 None	2541	32	8325	46	179	37	11,061	41.7
3 1 time	1093	14	2365	13	81	17	3,540	13.3
4 2 times	846	11	1270	7	52	11	2,174	8.2
5 3 times	484	6	602	3	19	4	1,106	4.2 🗖
6 4 times	410	5	455	3	25	5	891	3.4 🗖
7 5 times	223	3	202	1	8	2	434	1.6 🛛
8 6 times	151	2	117	1	5	1	273	1.0 🛛
9 7 times	72	1	48	0	2	0	122	0.5
10 8 times	39	1	25	0	5	1	69	0.3
11 9 times	20	0	21	0	0	0	41	0.2
12 10 or more times	67	1	33	0	6	1	111	0.4
Valid responses=	7932	30	18058	68	489	2	26,522	99.4

Invalid responses include no response or multiple responses.

14A. Within the last thirty days,	did you:	Drive after drinking any alcohol at all?							
	Male	Female		-	Unknown		Total		
	Freq.	Pct.	Freq.	Pct.	Freq.	Pct.	Freq.	Pct.	
1 Not applicable/Don't drive	1000	13	2106	12	84	17	3,198	12.1	
2 Not applicable/Don't drink	1806	23	4278	24	90	18	6,184	23.4	
3 No	3564	45	8892	49	229	47	12,700	48.0	
4 Yes	1538	19	2739	15	85	17	4,372	16.5	
Valid responses =	7908	30	18015	68	488	2	26,454	99.1	
Invalid responses include no response or multiple responses.									

14B. Within the last thirty days,	did you:	Di	rive after ha	ving 5 or	more drink			
	Male		Female		Unknown		Total	
	Freq.	Pct.	Freq.	Pct.	Freq.	Pct.	Freq.	Pct.
1 Not applicable/Don't drive	1009	13	2113	12	83	17	3,213	12.2 🗖
2 Not applicable/Don't drink	1824	23	4316	24	89	19	6,239	23.6
3 No	4786	61	11240	63	292	61	16,338	61.9
4 Yes	273	4	302	2	18	4	598	2.3 🛛
Valid responses =	7892	30	17971	68	482	2	26,388	98.9
· · · · · · · · · · · · · · · · · · ·								

American College Health Association

P.O. Box 28937	June 8, 2009	
Baltimore, MD 21240-8937	FREQUENCY REPORT	
(410) 859-1500	Number of Surveys (n) = 2668	5 Paper & Web Surveys
www.acha.org		

15A. During the last 12 months, when you "partied"/socialized, how often did you:

Alternate non-alcoho	lic with alc	oholic be	everages?					
	Male	Male Female			Unkno	wn	Total	
	Freq.	Pct.	Freq.	Pct.	Freq.	Pct.	Freq.	Pct.
1 Not applicable/Don't drink	2064	26	4762	26	120	25	6,958	26.3
2 Never	1541	20	2362	13	79	17	3,991	15.1
3 Rarely	1394	18	2731	15	74	16	4,207	15.9
4 Sometimes	1690	21	4027	22	113	24	5,836	22.1
5 Most of the time	852	11	2731	15	61	13	3,647	13.8
6 Always	359	5	1393	8	25	5	1,781	6.7
Valid responses=	7900	30	18006	68	472	2	26,420	99.0
Invalid reasonable inclu	ida na raan	onoo or m	ultiple roope					

Invalid responses include no response or multiple responses.

15B. During the last 12 months, when you "partied"/socialized, how often did you: Avoid drinking games?

	Male		Female Un		Unkno	wn	Total	
	Freq.	Pct.	Freq.	Pct.	Freq.	Pct.	Freq.	Pct.
1 Not applicable/Don't drink	1972	25	4421	25	104	22	6,508	24.6
2 Never	1420	18	1847	10	81	17	3,357	12.7
3 Rarely	1299	16	2635	15	80	17	4,016	15.2
4 Sometimes	1195	15	2944	16	72	15	4,220	16.0
5 Most of the time	909	12	2621	15	56	12	3,589	13.6
6 Always	1113	14	3524	20	76	16	4,722	17.9
Valid responses=	7908	30	17992	68	469	2	26,412	99.0

Invalid responses include no response or multiple responses.

15C. During the last 12 months, when you "partied"/socialized, how often did you: Choose not to drink alcohol?

Choose not to drink a	ICONOL 2							
	Male		Female	•	Unkno	wn	Total	
	Freq.	Pct.	Freq.	Pct.	Freq.	Pct.	Freq.	Pct.
1 Not applicable/Don't drink	1816	23	3857	22	97	21	5,781	21.9
2 Never	856	11	913	5	51	11	1,826	6.9
3 Rarely	1596	20	2698	15	77	17	4,376	16.6
4 Sometimes	2309	29	6243	35	152	33	8,714	33.0
5 Most of the time	988	13	3139	18	65	14	4,200	15.9
6 Always	326	4	1123	6	25	5	1,477	5.6 🔲
Valid responses=	7891	30	17973	68	467	2	26,374	98.8

Invalid responses include no response or multiple responses.

15D. During the last 12 months, when you "partied"/socialized, how often did you: Determine in advance not to exceed a set number of drinks?

Determine, in advance	s, not to ex	ceeu a s	et number t	JI UTITIKS	ſ			
	Male		Female		Unknown		Total	
	Freq.	Pct.	Freq.	Pct.	Freq.	Pct.	Freq.	Pct.
1 Not applicable/Don't drink	2047	26	4781	27	115	25	6,955	26.4
2 Never	1640	21	2268	13	61	13	3,979	15.1
3 Rarely	1015	13	1942	11	69	15	3,030	11.5
4 Sometimes	1329	17	3307	18	85	18	4,725	17.9
5 Most of the time	1061	13	2981	17	72	15	4,123	15.6
6 Always	811	10	2697	15	68	15	3,580	13.6
Valid responses=	7903	30	17976	68	470	2	26,392	98.9

American College Health Association

Allohoall College Health Accordation	
P.O. Box 28937	June 8, 2009
Baltimore, MD 21240-8937	FREQUENCY REPORT
(410) 859-1500	Number of Surveys (n) = 26685 Paper & Web Surveys
www.acha.org	

15E. During the last 12 months, when you "partied"/socialized, how often did you:

Eat before and/or during drinking?

	Male	3	Female		Unknown		Total	
	Freq.	Pct.	Freq.	Pct.	Freq.	Pct.	Freq.	Pct.
1 Not applicable/Don't drink	2044	26	4756	26	112	24	6,925	26.2
2 Never	168	2	200	1	14	3	386	1.5 🗖
3 Rarely	201	3	374	2	16	3	593	2.2 🗖
4 Sometimes	1221	16	2159	12	63	13	3,446	13.0
5 Most of the time	2526	32	5466	30	136	29	8,143	30.8
6 Always	1740	22	5051	28	129	27	6,925	26.2
Valid responses=	7900	30	18006	68	470	2	26,418	99.0
المسارية والمستعد والمتالية بالمستعد المستعد المستعد المستعد والمستعد والمستعد المستعد المست								

Invalid responses include no response or multiple responses.

15F. During the last 12 months, when you "partied"/socialized, how often did you:

Have a friend let you know when you've had enough?

	Male		Female)	Unkno	wn	Total	
	Freq.	Pct.	Freq.	Pct.	Freq.	Pct.	Freq.	Pct.
1 Not applicable/Don't drink	2103	27	4911	27	114	25	7,142	27.1
2 Never	2117	27	3071	17	85	19	5,287	20.0
3 Rarely	1197	15	2151	12	59	13	3,409	12.9
4 Sometimes	1024	13	2459	14	74	16	3,564	13.5
5 Most of the time	749	10	2396	13	60	13	3,208	12.2
6 Always	710	9	2998	17	68	15	3,778	14.3
Valid responses=	7900	30	17986	68	460	2	26,388	98.9

Invalid responses include no response or multiple responses.

15G. During the last 12 months, when you "partied"/socialized, how often did you:

Keep track of how many drinks you were having?

-	Male		Female	Female		Unknown		
	Freq.	Pct.	Freq.	Pct.	Freq.	Pct.	Freq.	Pct.
1 Not applicable/Don't drink	2061	26	4795	27	113	24	6,981	26.4
2 Never	645	8	664	4	26	6	1,340	5.1 💻
3 Rarely	751	10	1131	6	46	10	1,932	7.3 💻
4 Sometimes	1076	14	2007	11	72	15	3,159	12.0
5 Most of the time	1483	19	3627	20	91	19	5,206	19.7
6 Always	1884	24	5772	32	121	26	7,789	29.5
Valid responses=	7900	30	17996	68	469	2	26,407	99.0

Invalid responses include no response or multiple responses.

15H. During the last 12 months, when you "partied"/socialized, how often did you:

Pace your drinks to 1 or fewer per hour?

i doo your armito to	1 01 10 mon p	or mour r						
	Male		Female		Unknown		Total	
	Freq.	Pct.	Freq.	Pct.	Freq.	Pct.	Freq.	Pct.
1 Not applicable/Don't drink	2071	26	4822	27	113	24	7,018	26.6
2 Never	1894	24	2206	12	79	17	4,192	15.9
3 Rarely	1541	20	2853	16	81	17	4,482	17.0
4 Sometimes	1293	16	3409	19	77	17	4,781	18.1
5 Most of the time	660	8	2516	14	56	12	3,234	12.3
6 Always	433	6	2182	12	62	13	2,683	10.2
Valid responses=	7892	30	17988	68	468	2	26,390	98.9

American College Health Association

American College Health Association				
P.O. Box 28937	June 8, 2009			
Baltimore, MD 21240-8937	FREQUENCY REPORT			
(410) 859-1500	Number of Surveys (n) =	26685	Paper & Web Surveys	
www.acha.org				

15I. During the last 12 months, when you "partied"/socialized, how often did you:

Stay with the same g	roup of frie	nds the	entire time y	ou were	drinking?			
	Male		Female	Female		Unknown		
	Freq.	Pct.	Freq.	Pct.	Freq.	Pct.	Freq.	Pct.
1 Not applicable/Don't drink	2053	26	4768	27	114	24	6,948	26.3
2 Never	223	3	162	1	17	4	407	1.5 🗖
3 Rarely	258	3	249	1	22	5	531	2.0 🗖
4 Sometimes	965	12	1072	6	48	10	2,088	7.9
5 Most of the time	2576	33	4704	26	128	27	7,414	28.1
6 Always	1813	23	7035	39	141	30	9,003	34.1
Valid responses=	7888	30	17990	68	470	2	26,391	98.9
			1.1.1					

Invalid responses include no response or multiple responses.

15J. During the last 12 months, when you "partied"/socialized, how often did you: Stick with only one kind of alcohol when drinking?

Otick with only one ki		IOI WIICH	uninking :					
	Male		Female		Unkno	wn	Total	
	Freq.	Pct.	Freq.	Pct.	Freq.	Pct.	Freq.	Pct.
1 Not applicable/Don't drink	2053	26	4788	27	112	24	6,965	26.4
2 Never	389	5	402	2	30	6	828	3.1 🗖
3 Rarely	842	11	1472	8	53	11	2,370	9.0
4 Sometimes	1987	25	4080	23	109	23	6,181	23.4
5 Most of the time	2017	26	4986	28	108	23	7,123	27.0
6 Always	614	8	2265	13	55	12	2,938	11.1
Valid responses=	7902	30	17993	68	467	2	26,405	99.0

Invalid responses include no response or multiple responses.

15K. During the last 12 months, when you "partied"/socialized, how often did you:

	Male		Female	Female		Unknown		
	Freq.	Pct.	Freq.	Pct.	Freq.	Pct.	Freq.	Pct.
1 Not applicable/Don't drink	2164	27	4926	27	118	25	7,221	27.4
2 Never	380	5	371	2	20	4	776	2.9 🗖
3 Rarely	239	3	314	2	12	3	566	2.1 🛛
4 Sometimes	608	8	902	5	32	7	1,546	5.9 🗖
5 Most of the time	1128	14	2347	13	76	16	3,556	13.5 💻
6 Always	3365	43	9095	51	208	45	12,683	48.1
Valid responses=	7884	30	17955	68	466	2	26,348	98.7

Invalid responses include no response or multiple responses.

16A. Within the last 12 months, have you experienced any of the following as a consequence of your drinking: Did something you later regretted?

Did sometning you late	er regrette	ear						
	Male		Female	Female		Unknown		
	Freq.	Pct.	Freq.	Pct.	Freq.	Pct.	Freq.	Pct.
1 N/A, Don't drink	2045	26	4731	26	117	25	6,904	26.1
2 No	3856	49	8868	49	216	46	12,963	49.0
3 Yes	2013	25	4439	25	134	29	6,595	24.9
Valid responses =	7914	30	18038	68	467	2	26,462	99.2
Invalid responses includ	e no resp	onse or m	nultiple respo	onses.				

16B. Within the last 12 months, have you experienced any of the following as a consequence of your drinking:

Forgot where you	u were or what	you did?						
	Male		Female)	Unkno	wn	Total	
	Freq.	Pct.	Freq.	Pct.	Freq.	Pct.	Freq.	Pct.
1 N/A, Don't drink	2043	26	4717	26	109	24	6,880	26.0
2 No	4004	51	9559	53	246	53	13,833	52.4
3 Yes	1859	24	3727	21	107	23	5,701	21.6
Valid responses =	7906	30	18003	68	462	2	26,414	99.0
Invalid responses	include no resp	onse or m	nultiple respo	onses.				

Page 22 of 61

Reference Group Data Report - Fall 2008 American College Health Association

P.O. Box 28937	June 8, 2009	
Baltimore, MD 21240-8937	FREQUENCY REPORT	
(410) 859-1500	Number of Surveys (n) = 26685	5 Paper & Web Surveys
www.acha.org		

16C. Within the last 12 months, have you experienced any of the following as a consequence of your drinking:

Got in trouble wi	th the police?							
	Male	Male		Female		Unknown		
	Freq.	Pct.	Freq.	Pct.	Freq.	Pct.	Freq.	Pct.
1 N/A, Don't drink	2048	26	4724	26	108	23	6,891	26.1
2 No	5462	69	12812	71	328	71	18,629	70.5
3 Yes	388	5	466	3	27	6	886	3.4 🔲
Valid responses =	7898	30	18002	68	463	2	26,406	99.0
Invalid responses	include no resp	onco or n	nultiple record	neoe				

Invalid responses include no response or multiple responses.

16D. Within the last 12 months, have you experienced any of the following as a consequence of your drinking:

Had sex with sor	neone without g	giving yo	ur consent	f				
	Male		Female	•	Unkno	wn	Total	
	Freq.	Pct.	Freq.	Pct.	Freq.	Pct.	Freq.	Pct.
1 N/A, Don't drink	2050	26	4715	26	110	24	6,886	26.0
2 No	5769	73	13024	72	343	74	19,163	72.5
3 Yes	99	1	282	2	10	2	396	1.5 🛛
Valid responses =	7918	30	18021	68	463	2	26,445	99.1
Invalid responses	include no resp	onse or m	ultinle respo	nses				

Invalid responses include no response or multiple responses.

16E. Within the last 12 months, have you experienced any of the following as a consequence of your drinking: Had sex with someone without getting their consent?

	Male	•••		Female		Unknown		
	Freq.	Pct.	Freq.	Pct.	Freq.	Pct.	Freq.	Pct.
1 N/A, Don't drink	2050	26	4723	26	110	24	6,894	26.1
2 No	5838	74	13265	74	346	75	19,478	73.6
3 Yes	31	0	36	0	8	2	78	0.3
Valid responses =	7919	30	18024	68	464	2	26,450	99.1
Invalid responses inc	luda no rasn	oneo or m	ultinla racha	neae				

Invalid responses include no response or multiple responses.

16F. Within the last 12 months, have you experienced any of the following as a consequence of your drinking: Had unprotected sex?

-	Male		Female	•	Unkno	wn	Total	
	Freq.	Pct.	Freq.	Pct.	Freq.	Pct.	Freq.	Pct.
1 N/A, Don't drink	2047	26	4718	26	110	24	6,887	26.0
2 No	4858	61	11443	64	285	62	16,607	62.8
3 Yes	1006	13	1868	10	68	15	2,952	11.2 📩
Valid responses =	7911	30	18029	68	463	2	26,446	99.1
			10.5					

Invalid responses include no response or multiple responses.

16G. Within the last 12 months, have you experienced any of the following as a consequence of your drinking:

Physically injure	ed yourself?							
	Male		Female		Unknown		Total	
	Freq.	Pct.	Freq.	Pct.	Freq.	Pct.	Freq.	Pct.
1 N/A, Don't drink	2049	26	4715	26	110	24	6,886	26.0
2 No	4845	61	11370	63	294	64	16,531	62.5
3 Yes	1025	13	1926	11	58	13	3,018	11.4 📩
Valid responses =	7919	30	18011	68	462	2	26,435	99.1
1 11 11			102 1					

Invalid responses include no response or multiple responses.

16H. Within the last 12 months, have you experienced any of the following as a consequence of your drinking:

Physically injure	ed another perso	on?	•		0	•		0
	Male		Female	•	Unkno	wn	Total	
	Freq.	Pct.	Freq.	Pct.	Freq.	Pct.	Freq.	Pct.
1 N/A, Don't drink	2043	26	4714	26	109	24	6,877	26.0
2 No	5615	71	13100	73	337	73	19,079	72.2
3 Yes	249	3	193	1	14	3	461	1.7 🛛
Valid responses =	7907	30	18007	68	460	2	26,417	99.0
in the second	- the effected as the second second							

Reference Group Data Report - Fal American College Health Association

P.O. Box 28937	June 8, 2009	
Baltimore, MD 21240-8937	FREQUENCY REPORT	
(410) 859-1500	Number of Surveys (n) = 2668	5 Paper & Web Surveys
www.acha.org		

16I. Within the last 12 months, have you experienced any of the following as a consequence of your drinking:

Seriously conside	ered suicide?							
	Male		Female)	Unkno	wn	Total	
	Freq.	Pct.	Freq.	Pct.	Freq.	Pct.	Freq.	Pct.
1 N/A, Don't drink	2045	26	4703	26	109	24	6,868	26.1
2 No	5722	73	13076	73	340	74	19,164	72.7
3 Yes	114	1	182	1	10	2	312	1.2
Valid responses =	7881	30	17961	68	459	2	26,344	98.7
Invalid reenenees	include no reen	onoo or m	ultiple reeps					

Invalid responses include no response or multiple responses.

17A. Within the last 30 days, what percent of students at your school used cigarettes? State your best estimate.

	Male		Female)	Unkno	wn	Total	
Percent	Freq.	Pct.	Freq.	Pct.	Freq.	Pct.	Freq.	Pct.
0	95	1	197	1	19	4	313	1.2 🗖
1-10	1417	18	2429	14	70	16	3,923	15.0 💻
11-20	1608	20	2808	16	73	16	4,496	17.2
21-30	1492	19	3130	18	78	18	4,706	18.0 💻
31-40	1167	15	2550	14	35	8	3,757	14.3
41-50	925	12	2828	16	58	13	3,818	14.6 🗖
51-60	464	6	1227	7	38	9	1,732	6.6 🗖
61-70	321	4	1110	6	28	6	1,460	5.6
71-80	291	4	1110	6	28	6	1,431	5.5
81-90	66	1	368	2	12	3	447	1.7 🗖
91-99	19	0	85	1	5	1	111	0.4
Valid responses =	7865	30	17842	68	444	2	26,194	98.2
·								

Invalid responses include no response or multiple responses.

	Mean	Median	Std Dev	Min	Max
Male	31.52	30.00	20.40	0	100
Female	37.24	35.00	22.24	0	99
Overall	35.50	30.00	21.91	0	100

17B. Within the last 30 days, what percent of students at your school used alcohol? State your best estimate.

TTD. Within the last 50 days, w	Male	of Stude	•	Female Unknown			Total		
								_ .	
Percent	Freq.	Pct.	Freq.	Pct.	Freq.	Pct.	Freq.	Pct.	
0	99	1	181	1	15	3	296	1.1 🗖	
1-10	212	3	395	2	15	3	623	2.4 🗖	
11-20	207	3	389	2	10	2	607	2.3 🗖	
21-30	310	4	613	3	16	4	941	3.6	
31-40	448	6	852	5	17	4	1,318	5.0	
41-50	750	10	1687	10	39	9	2,479	9.5	
51-60	804	10	1798	10	33	7	2,642	10.1	
61-70	1131	14	2479	14	55	12	3,667	14.0	
71-80	1963	25	4718	26	118	27	6,804	26.0	
81-90	1465	19	3557	20	88	20	5,123	19.6	
91-99	471	6	1173	7	40	9	1,691	6.5	
Valid responses =	7860	30	17842	68	446	2	26,191	98.1	
Invalid responses inc	lude no respo	onse or m	ultiple respo	inses.					

	Mean	Median	Std Dev	Min	Max
Male	66.05	70.00	23.00	0	100
Female	67.89	75.00	22.00	0	99
Overall	67.32	75.00	22.39	0	100

American College Health Association

American College Health Association-National College Health Assessment (ACHA-NCHA-II) Reference Group Data Report - Fall 2008

American College Health AssociationP.O. Box 28937June 8, 2009Baltimore, MD 21240-8937FREQUENCY REPORT(410) 859-1500Number of Surveys (n) = 26685 Paper & Web Surveyswww.acha.orgWeb Surveys

17C. Within the last 30 days, what percent of students at your school used marijuana? State your best estimate.

	Male		Female	•	Unkno	wn	Total	
Percent	Freq.	Pct.	Freq.	Pct.	Freq.	Pct.	Freq.	Pct.
0	227	3	437	3	20	5	685	2.6 🗖
1-10	1933	25	3755	21	70	16	5,768	22.1
11-20	1442	18	3032	17	61	14	4,543	17.4
21-30	1182	15	2952	17	70	16	4,208	16.1
31-40	930	12	2189	12	51	12	3,175	12.2
41-50	823	11	2121	12	62	14	3,010	11.5
51-60	418	5	1123	6	23	5	1,568	6.0
61-70	330	4	835	5	24	5	1,192	4.6
71-80	331	4	823	5	24	5	1,178	4.5
81-90	140	2	388	2	24	5	554	2.1 🗖
91-99	80	1	97	1	12	3	191	0.7 🛛
Valid responses =	7836	30	17752	68	441	2	26,072	97.7
Invalid responses	include no resp	onse or m	nultiple respo	onses.				
Mea	n N	ledian	s	td Dev		Min		Мах

100 Male 30.31 25.00 23.42 0 32.51 23.11 0 99 Female 30.00 Overall 31.94 30.00 23.31 0 100

18A. Within the last 12 months, have you taken any of the following prescription drugs that were not prescribed to you: Antidepressants (e.g., Celexa, Lexapro, Prozac, Wellbutrin, Zoloft)?

	Male	Male		Female		Unknown		
	Freq.	Pct.	Freq.	Pct.	Freq.	Pct.	Freq.	Pct.
1 No	7714	97	17435	97	451	96	25,636	96.9 🗖
2 Yes	202	3	603	3	19	4	831	3.1
Valid responses =	7916	30	18038	68	470	2	26,467	99.2
	the effected as the second second							

Invalid responses include no response or multiple responses.

18B. Within the last 12 months, have you taken any of the following prescription drugs that were not prescribed to you: Erectile dysfunction drugs (e.g., Viagra, Cialis, Levitra)?

-	Male	Male		Female		Unknown		
	Freq.	Pct.	Freq.	Pct.	Freq.	Pct.	Freq.	Pct.
1 No	7817	99	17894	99	463	99	26,212	99.0
2 Yes	104	1	139	1	7	2	255	1.0
Valid responses =	7921	30	18033	68	470	2	26,467	99.2 I
Involid rooponoo	include ne reen		مصمحه مامالا					

Invalid responses include no response or multiple responses.

18C. Within the last 12 months, have you taken any of the following prescription drugs that were not prescribed to you: Pain killers (e.g., OxyContin, Vicodin, Codeine)?

	Male		Female		Unknown		Total		
	Freq.	Pct.	Freq.	Pct.	Freq.	Pct.	Freq.	Pct.	
1 No	7169	91	16555	92	412	88	24,166	91.4	
2 Yes	743	9	1470	8	57	12	2,282	8.6	
Valid responses =	7912	30	18025	68	469	2	26,448	99.1	
·									

Invalid responses include no response or multiple responses.

18D. Within the last 12 months, have you taken any of the following prescription drugs that were not prescribed to you:

Sedatives (e.g.,	valiax, valiulii)	ſ						
	Male	Male		Female		Unknown		
	Freq.	Pct.	Freq.	Pct.	Freq.	Pct.	Freq.	Pct.
1 No	7540	96	17266	96	438	93	25,280	95.6
2 Yes	359	5	753	4	35	7	1,153	4.4
Valid responses =	7899	30	18019	68	473	2	26,433	99.1
Invalid responses	include no resp	onso or m	nultinla rasno	neee				

Reference Group Data Report - Fall 2008 American College Health Association

American conege nearth Association		
P.O. Box 28937	June 8, 2009	
Baltimore, MD 21240-8937	FREQUENCY REPORT	
(410) 859-1500	Number of Surveys (n) = 2668	85 Paper & Web Surveys
www.acha.org		

18E. Within the last 12 months, have you taken any of the following prescription drugs that were not prescribed to you: Stimulants (e.g., Bitalin, Adderall)?

Stimulants (e.g.,	Ritalin, Addera	III)?						
	Male	Male		Female		Unknown		
	Freq.	Pct.	Freq.	Pct.	Freq.	Pct.	Freq.	Pct.
1 No	7393	94	17069	95	431	92	24,930	94.4
2 Yes	508	6	936	5	39	8	1,489	5.6 🗖
Valid responses =	7901	30	18005	68	470	2	26,419	99.0
1 12 1	· · ·		102.0					

Invalid responses include no response or multiple responses.

19. Within the last 12 months, with how many partners have you had oral sex, vaginal intercourse or anal intercourse?

	Male		Female	•	Unkno	wn	Total	
Partners	Freq.	Pct.	Freq.	Pct.	Freq.	Pct.	Freq.	Pct.
0	2717	35	6007	33	133	30	8,867	33.7
1	3048	39	7851	44	170	38	11,082	42.1
2	781	10	1913	11	55	12	2,756	10.5
3	480	6	963	5	24	5	1,470	5.6 📩
4	286	4	515	3	20	5	822	3.1 🗖
5	171	2	283	2	11	3	467	1.8 🗖
6	124	2	184	1	8	2	316	1.2 🛛
7	49	1	85	1	4	1	138	0.5
8	50	1	45	0	3	1	98	0.4
GE 9	172	2	121	1	17	4	315	1.2 🛛
Valid responses =	7878	30	17967	68	445	2	26,331	98.7

Invalid responses include no response or multiple responses.

	Mean	Median	Std Dev	Min	
Male	1.66	1.00	4.33	0	
Female	1.20	1.00	1.61	0	
Overall	1.37	1.00	3.03	0	

20A. Within the last 12 months, did you have sexual partner(s) who were: Female?

	Male	Male		Female		Unknown		
	Freq.	Pct.	Freq.	Pct.	Freq.	Pct.	Freq.	Pct.
1 No	2851	36	16333	96	296	69	19,495	77.1
2 Yes	4976	64	652	4	131	31	5,784	22.9
Valid responses =	7827	31	16985	67	427	2	25,279	94.7
·								

Invalid responses include no response or multiple responses.

20B. Within the last 12 months, did you have sexual partner(s) who were: Male?

	Male		Female		Unknown		Total	
	Freq.	Pct.	Freq.	Pct.	Freq.	Pct.	Freq.	Pct.
1 No	6931	95	6198	35	228	53	13,382	52.3
2 Yes	377	5	11635	65	202	47	12,227	47.7
Valid responses =	7308	29	17833	70	430	2	25,609	96.0

Invalid responses include no response or multiple responses.

20C. Within the last 12 months, did you have sexual partner(s) who were: Transgender?

	Male		Female		Unknown		Total	
	Freq.	Pct.	Freq.	Pct.	Freq.	Pct.	Freq.	Pct.
1 No	7188	100	16678	100	385	98	24,277	99.6
2 Yes	28	0	56	0	8	2	105	0.4
Valid responses =	7216	30	16734	69	393	2	24,382	91.4 I
Invested vesses	, include ne veen							

Invalid responses include no response or multiple responses.

21A. Within the last 30 days, did	you have:	: 0	Oral sex?					
	Male		Female		Unknown		Total	
	Freq.	Pct.	Freq.	Pct.	Freq.	Pct.	Freq.	Pct.
1 No, Never done this sexual act	2348	30	5844	33	136	31	8,337	31.7
2 No, Have, but not last 30 days	2287	29	4804	27	105	24	7,204	27.4
3 Yes	3254	41	7264	41	198	45	10,741	40.9
Valid responses =	7889	30	17912	68	439	2	26,282	98.5
			1.1.1					

Reference Group Data Report - Fall 2008

American College Health Association			
P.O. Box 28937	June 8, 2009		
Baltimore, MD 21240-8937	FREQUENCY REPORT		
(410) 859-1500	Number of Surveys (n) =	26685	Paper & Web Surveys
www.acha.org			

21B. Within the last 30 days, did	v	aginal Interc	ourse?					
	Male		Female			Unknown		
	Freq.	Pct.	Freq.	Pct.	Freq.	Pct.	Freq.	Pct.
1 No, Never done this sexual act	2908	37	6287	35	153	35	9,359	35.6
2 No, Have, but not last 30 days	1702	22	3205	18	78	18	4,994	19.0
3 Yes	3264	42	8424	47	209	48	11,919	45.4
Valid responses =	7874	30	17916	68	440	2	26,272	98.5
Invalid responses includ	le no respo	onse or r	nultiple respo	nses.				

21C. Within the last 30 days, did you have:			Anal Intercou					
	Male		Female		Unknown		Total	
	Freq.	Pct.	Freq.	Pct.	Freq.	Pct.	Freq.	Pct.
1 No, Never done this sexual act	6005	77	14535	81	347	80	20,914	79.9
2 No, Have, but not last 30 days	1384	18	2705	15	66	15	4,160	15.9 🔲
3 Yes	437	6	619	4	22	5	1,088	4.2 🗖
Valid responses =	7826	30	17859	68	435	2	26,162	98.0
امتيامها ممصمه مصفا الماله بتعال			manulation la manana					

Invalid responses include no response or multiple responses.

22A. Within the last 30 days, how often did you or your partner(s) use a condom or other protective barrier (e.g., male condom, female condom, dam, glove) during: Oral sex?

5 Sometimes 70 1 175 1 5 1 251 1.0		Male		Female		Unknown		Total	
2 Have not during last 30 days 1747 22 3777 21 75 18 5,607 21.5 1 3 Never 3269 42 7207 41 187 44 10,681 41.0 1 4 Rarely 155 2 374 2 13 3 544 2.1 1 5 Sometimes 70 1 175 1 5 1 251 1.0 1		Freq.	Pct.	Freq.	Pct.	Freq.	Pct.	Freq.	Pct.
3 Never 3269 42 7207 41 187 44 10,681 41.0 4 Rarely 155 2 374 2 13 3 544 2.1 1 5 Sometimes 70 1 175 1 5 1 251 1.0	1 N/A, Never did this sexual activ	2359	30	5862	33	130	31	8,361	32.1 💻
4 Rarely 155 2 374 2 13 3 544 2.1 I 5 Sometimes 70 1 175 1 5 1 251 1.0 I	2 Have not during last 30 days	1747	22	3777	21	75	18	5,607	21.5 💻
5 Sometimes 70 1 175 1 5 1 251 1.0	3 Never	3269	42	7207	41	187	44	10,681	41.0 💻
	4 Rarely	155	2	374	2	13	3	544	2.1 🗖
6 Most of the time 48 1 89 1 5 1 142 0.5	5 Sometimes	70	1	175	1	5	1	251	1.0 🛛
	6 Most of the time	48	1	89	1	5	1	142	0.5
7 Always 149 2 316 2 10 2 477 1.8 🛙	7 Always	149	2	316	2	10	2	477	1.8 🗖
Valid responses = 7797 30 17800 68 425 2 26,063 97.7	Valid responses =	7797	30	17800	68	425	2	26,063	97.7

Invalid responses include no response or multiple responses.

22B. Within the last 30 days, how often did you or your partner(s) use a condom or other protective barrier (e.g., male condom, female condom, dam, glove) during: Vaginal Intercourse?

	Male		Female	Female		Unknown		
	Freq.	Pct.	Freq.	Pct.	Freq.	Pct.	Freq.	Pct.
1 N/A, Never did this sexual activ	2840	36	6230	35	147	35	9,228	35.4
2 Have not during last 30 days	1379	18	2678	15	48	11	4,113	15.8
3 Never	859	11	2641	15	58	14	3,567	13.7
4 Rarely	275	4	786	4	25	6	1,087	4.2
5 Sometimes	349	5	891	5	23	5	1,264	4.9
6 Most of the time	735	9	1454	8	45	11	2,235	8.6
7 Always	1355	17	3117	18	79	19	4,561	17.5
Valid responses =	7792	30	17797	68	425	2	26,055	97.6

Invalid responses include no response or multiple responses.

22C. Within the last 30 days, how often did you or your partner(s) use a condom or other protective barrier (e.g., male condom, female condom, dam, glove) during: Anal Intercourse?

	Male		Female	Female		Unknown		
	Freq.	Pct.	Freq.	Pct.	Freq.	Pct.	Freq.	Pct.
1 N/A, Never did this sexual activ	5719	74	14043	79	324	78	20,111	77.5
2 Have not during last 30 days	1185	15	2243	13	38	9	3,471	13.4 📩
3 Never	406	5	965	5	28	7	1,404	5.4 🗖
4 Rarely	61	1	89	1	8	2	158	0.6
5 Sometimes	67	1	74	0	5	1	146	0.6
6 Most of the time	83	1	68	0	2	1	153	0.6
7 Always	235	3	255	1	11	3	506	1.9 n
Valid responses =	7756	30	17737	68	416	2	25,949	97.2

American College Health Association

American College Health Association	
P.O. Box 28937	June 8, 2009
Baltimore, MD 21240-8937	FREQUENCY REPORT
(410) 859-1500	Number of Surveys (n) = 26685 Paper & Web Surveys
www.acha.org	

23A. Did you or your partner(s) use a method to prevent pregnancy the last time you had vaginal intercours	se?
--	-----

	Male		Female	•	Unknow	wn	Total	
	Freq.	Pct.	Freq.	Pct.	Freq.	Pct.	Freq.	Pct.
1 Yes	3900	50	9641	54	230	53	13,783	52.4
2 Not had vaginal intercourse	2729	35	6102	34	128	29	8,968	34.1
3 No intercourse resulting pregna	248	3	531	3	15	3	805	3.1 🗖
4 Not want to prevent pregnancy	85	1	205	1	2	1	292	1.1 🛛
5 Not use any birth control	560	7	1352	8	39	9	1,957	7.4 🗖
6 Don't know	349	4	120	1	22	5	495	1.9 🗖
Valid responses=	7871	30	17951	68	436	2	26,300	98.6

23B1. What method of birth control did you or your partner use to prevent pregnancy the last time you had vaginal intercourse: Birth control pills (monthly or extended cycle)?

	Male		Female		Unknown		Total		
	Freq.	Pct.	Freq.	Pct.	Freq.	Pct.	Freq.	Pct	
1 No	1455	37	3840	40	90	41	5,389	39.1	
2 Yes	2451	63	5795	60	132	60	8,388	60.9	
Valid responses=	3906	28	9635	70	222	2	13,777	51.6	-

23B2. What method of birth control did you or your partner use to prevent pregnancy the last time you had vaginal intercourse: Birth control shots?

	Male		Female		Unknown		Total	
	Freq.	Pct.	Freq.	Pct.	Freq.	Pct.	Freq.	Pct.
1 No	3691	97	9149	98	203	97	13,053	97.5
2 Yes	100	3	227	2	7	3	336	2.5
Valid responses=	3791	28	9376	70	210	2	13,389	50.2 ^{II}

23B3. What method of birth control did you or your partner use to prevent pregnancy the last time you had vaginal intercourse: Birth control implants?

-	Male		Female		Unknown		Total	
	Freq.	Pct.	Freq.	Pct.	Freq.	Pct.	Freq.	Pct.
1 No	3736	99	9323	100	205	100	13,274	99.4
2 Yes	46	1	29	0	1	1	78	0.6
Valid responses=	3782	28	9352	70	206	2	13,352	50.0 I

23B4. What method of birth control did you or your partner use to prevent pregnancy the last time you had vaginal intercourse: Birth control patch?

	Male		Female		Unknown		Total		
	Freq.	Pct.	Freq.	Pct.	Freq.	Pct.	Freq.	Pct.	
1 No	3713	99	9269	99	206	98	13,198	98.8	
2 Yes	58	2	92	1	4	2	156	1.2	
Valid responses=	3771	28	9361	70	210	2	13,354	50.0	

23B5. What method of birth control did you or your partner use to prevent pregnancy the last time you had vaginal intercourse: Cervical ring?

-	Male		Female		Unknown		Total			
	Freq.	Pct.	Freq.	Pct.	Freq.	Pct.	Freq.	Pct.		
1 No	3610	95	8836	94	200	96	12,658	94.6		
2 Yes	173	5	541	6	9	4	723	5.4		
Valid responses=	3783	28	9377	70	209	2	13,381	50.1		

23B6. What method of birth control did you or your partner use to prevent pregnancy the last time you had vaginal intercourse: Intrauterine device (IUD)?

	Male		Female		Unknown		Total	
	Freq.	Pct.	Freq.	Pct.	Freq.	Pct.	Freq.	Pct.
1 No	3660	97	9039	97	203	98	12,913	96.7
2 Yes	119	3	320	3	5	2	445	3.3
Valid responses=	3779	28	9359	70	208	2	13,358	50.1 ^{II}

American College Health Association

American College Health Association-National College Health Assessment (ACHA-NCHA-II) Reference Group Data Report - Fall 2008

American College Health Association

P.O. Box 28937	June 8, 2009	
Baltimore, MD 21240-8937	FREQUENCY REPORT	
(410) 859-1500	Number of Surveys (n) = 266	35 Paper & Web Surveys
www.acha.org		

23B7. What method of birth control did you or your partner use to prevent pregnancy the last time you had vaginal intercourse:

male condom?								
	Male		Female	•	Unkno	wn	Total	
	Freq.	Pct.	Freq.	Pct.	Freq.	Pct.	Freq.	Pct.
1 No	1192	31	3704	39	78	35	4,978	36.4
2 Yes	2702	69	5841	61	144	65	8,695	63.6
Valid responses=	3894	28	9545	70	222	2	13,673	51.2

23B8. What method of birth control did you or your partner use to prevent pregnancy the last time you had vaginal intercourse: Female condom?

	Male		Female		Unknown		Total		
	Freq.	Pct.	Freq.	Pct.	Freq.	Pct.	Freq.	Pct.	
1 No	3748	99	9306	99	207	99	13,271	99.3	
2 Yes	32	1	55	1	2	1	91	0.7	
Valid responses=	3780	28	9361	70	209	2	13,362	50.1	

23B9. What method of birth control did you or your partner use to prevent pregnancy the last time you had vaginal intercourse: Diaphragm or cervical cap?

•	0	Male	Female		Unknown		Total		
		Freq.	Pct.	Freq.	Pct.	Freq.	Pct.	Freq.	Pct.
1 No		3744	99	9316	100	208	99	13,279	99.5
2 Yes		29	1	35	0	2	1	68	0.5
Valid responses=		3773	28	9351	70	210	2	13,347	50.0

23B10. What method of birth control did you or your partner use to prevent pregnancy the last time you had vaginal intercourse: Contraceptive sponge?

	Male			Female		Unknown		
	Freq.	Pct.	Freq.	Pct.	Freq.	Pct.	Freq.	Pct.
1 No	3749	99	9325	100	204	98	13,288	99.6
2 Yes	21	1	23	0	4	2	50	0.4
Valid responses=	3770	28	9348	70	208	2	13,338	50.0 I

23B11. What method of birth control did you or your partner use to prevent pregnancy the last time you had vaginal intercourse: Spermicide (e.g., foam, jelly, cream)?

	Male	Male		Female		Unknown			
	Freq.	Pct.	Freq.	Pct.	Freq.	Pct.	Freq.	Pct.	
1 No	3424	91	8834	95	197	95	12,464	93.4	
2 Yes	357	9	515	6	11	5	886	6.6 🗖	
Valid responses=	3781	28	9349	70	208	2	13,350	50.0	

23B12. What method of birth control did you or your partner use to prevent pregnancy the last time you had vaginal intercourse: Fertility awareness (e.g., calendar, mucous, basal body temperature)?

	Male		Female		Unkno	wn	Total	
	Freq.	Pct.	Freq.	Pct.	Freq.	Pct.	Freq.	Pct.
1 No	3600	95	8800	94	196	95	12,607	94.4
2 Yes	177	5	554	6	11	5	743	5.6
Valid responses=	3777	28	9354	70	207	2	13,350	50.0

23B13. What method of birth control did you or your partner use to prevent pregnancy the last time you had vaginal intercourse: Withdrawal?

	Male		Female	•	Unknow	wn	Total	
	Freq.	Pct.	Freq.	Pct.	Freq.	Pct.	Freq.	Pct.
1 No	2867	76	6717	72	148	70	9,742	72.6
2 Yes	931	25	2681	29	65	31	3,679	27.4
Valid responses=	3798	28	9398	70	213	2	13,421	50.3

23B14. What method of birth control did you or your partner use to prevent pregnancy the last time you had vaginal intercourse: Sterilization (e.g., hysterectomy, tubes tied, or vasectomy)?

	••••••••••••••••••••••••••••••••••••••		,						
		Male		Female	•	Unkno	wn	Total	
		Freq.	Pct.	Freq.	Pct.	Freq.	Pct.	Freq.	Pct.
1 No		3711	98	9102	97	202	98	13,026	97.5
2 Yes		69	2	257	3	5	2	332	2.5
Valid resp	oonses=	3780	28	9359	70	207	2	13,358	50.1

American College Health Association

American College Health Association		
P.O. Box 28937	June 8, 2009	
Baltimore, MD 21240-8937	FREQUENCY REPORT	
(410) 859-1500	Number of Surveys (n) = 26	685 Paper & Web Surveys
www.acha.org		

23B15. What method of birth control did you or your partner use to prevent pregnancy the last time you had vaginal intercourse: Other method?

Other method?								
	Male		Female	•	Unkno	wn	Total	
	Freq.	Pct.	Freq.	Pct.	Freq.	Pct.	Freq.	Pct.
1 No	3675	98	9100	98	200	97	12,985	97.9
2 Yes	83	2	192	2	7	3	283	2.1
Valid responses=	3758	28	9292	70	207	2	13,268	49.7 ^{II}

24. Within the last 12 months, have you or your partner(s) used emergency contraception ("morning after pill")?

	Male		Female	•	Unkno	wn	Total	
	Freq.	Pct.	Freq.	Pct.	Freq.	Pct.	Freq.	Pct.
1 N/A N vaginal intercourse 12 m	3042	39	6491	36	134	32	9,678	36.8
2 No	3932	50	9713	54	230	55	13,895	52.8
3 Yes	563	7	1725	10	43	10	2,336	8.9
4 Don't know	338	4	43	0	13	3	400	1.5 🔲
Valid responses =	7875	30	17972	68	420	2	26,309	98.6

Invalid responses include no response or multiple responses.

25. Within the last 12 months, have you or your partner become pregnant?

	Male		Female	•	Unkno	wn	Total	
	Freq.	Pct.	Freq.	Pct.	Freq.	Pct.	Freq.	Pct.
1 N/A, No vaginal intercourse 12	3033	39	6495	36	139	33	9,678	36.8
2 No	4566	58	11036	61	263	63	15,888	60.4
3 Yes, unintentionally	84	1	252	1	7	2	345	1.3 🛛
3 Yes, intentionally	68	1	126	1	1	0	196	0.7
4 Don't know	122	2	63	0	10	2	200	0.8
Valid responses =	7873	30	17972	68	420	2	26,307	98.6
Invalid responses includ	e no resp	onse or m	ultinle respo	nses				

Invalid responses include no response or multiple responses.

26. How would you describe your weight?

	Male		Female	•	Unkno	wn	Total	
	Freq.	Pct.	Freq.	Pct.	Freq.	Pct.	Freq.	Pct.
1 Very underweight	103	1	70	0	3	1	176	0.7
2 Slightly underweight	1152	15	1207	7	45	10	2,405	9.1
3 About the right weight	4305	54	10094	56	260	58	14,673	55.3
4 Slightly overweight	2149	27	5720	32	115	26	8,000	30.2
5 Very overweight	236	3	989	6	22	5	1,259	4.7 🗖
Valid responses =	7945	30	18080	68	445	2	26,513	99.4
Invalid responses in	clude no resp	onse or m	ultiple respo	nses				

Pct.

15.9 🗖

27.1 🗖

49.4 🗖

7.6 🗖

99.2

Invalid responses include no response or multiple responses.

27. Are you trying to do any of the following about your weight?

	Male	-	Female	•	Unkno	wn	Total
	Freq.	Pct.	Freq.	Pct.	Freq.	Pct.	Freq.
1 I am not trying to do anything	1617	20	2531	14	64	15	4,222
2 Stay the same weight	2155	27	4878	27	125	29	7,167
3 Lose weight	2626	33	10230	57	196	45	13,070
4 Gain weight	1531	19	431	2	52	12	2,020
Valid responses =	7929	30	18070	68	437	2	26,479
the set of the second sec			والمراجب والمراجبا والمراجب				

Invalid responses include no response or multiple responses.

28. How many servings of fruits and vegetables do you usually have per day?

	Male		Female		Unkno	wn	Total	
	Freq.	Pct.	Freq.	Pct.	Freq.	Pct.	Freq.	Pct.
1 0 servings per day	646	8	1021	6	31	7	1703	6.4 📼
2 1-2 servings per day	4851	61	10814	60	248	57	15,932	60.2
3 3-4 servings per day	2051	26	5293	29	126	29	7,483	28.3
4 5 or more servings per day	384	5	946	5	29	7	1,365	5.2 🗖
Valid responses =	7932	30	18074	68	434	2	26,483	99.2

Reference Group Data Report - Fall 2008 American College Health Association

American College Health Association				
P.O. Box 28937	June 8, 2009			
Baltimore, MD 21240-8937	FREQUENCY REPORT			
(410) 859-1500	Number of Surveys (n) =	26685	Paper & Web Surveys	
www.acha.org				

29A. On how many of the past 7 days did you:

Do moderate intensity cardio or aerobic exercise for at least 30 minutes?

	Male		Female	•	Unkno	wn	Total	
	Freq.	Pct.	Freq.	Pct.	Freq.	Pct.	Freq.	Pct.
1 0 days	1737	22	4517	25	103	24	6,372	24.2
2 1 day	1100	14	2654	15	53	12	3,811	14.5
3 2 days	1286	16	3306	18	66	15	4,666	17.7
4 3 days	1203	15	2861	16	75	18	4,143	15.8
5 4 days	736	9	1508	8	40	9	2,288	8.7
6 5 days	811	10	1566	9	38	9	2,420	9.2
7 6 days	437	6	793	4	10	2	1,240	4.7
8 7 days	554	7	751	4	43	10	1,351	5.1
Valid responses =	7864	30	17956	68	428	2	26,291	98.5

Invalid responses include no response or multiple responses.

29B. On how many of the past 7 days did you:

Do vigorous intensity cardio or aerobic exercise for at least 20 minutes?

	Male		Female)	Unknown		Total	
	Freq.	Pct.	Freq.	Pct.	Freq.	Pct.	Freq.	Pct.
1 0 days	2587	33	8109	45	149	35	10,871	41.4
2 1 day	1302	17	2745	15	64	15	4,113	15.7
3 2 days	1178	15	2514	14	62	15	3,759	14.3
4 3 days	1074	14	1845	10	52	12	2,977	11.3
5 4 days	602	8	1018	6	30	7	1,651	6.3
6 5 days	561	7	879	5	29	7	1,470	5.6 🗖
7 6 days	331	4	567	3	16	4	914	3.5 🗖
8 7 days	237	3	249	1	22	5	510	1.9 🗖
Valid responses =	7872	30	17926	68	424	2	26,265	98.4
Invalid response	s include no resp	onse or m	ultinle respo	nses				

Invalid responses include no response or multiple responses.

29C. On how many of the past 7 days did you:

Do 8-10 strength training exercises for 8-12 repetitions each?

	Male		Female)	Unkno	wn	Total	
	Freq.	Pct.	Freq.	Pct.	Freq.	Pct.	Freq.	Pct.
1 0 days	3567	45	11023	62	198	47	14,813	56.4
1 day	886	11	2030	11	53	12	2,973	11.3 💶
2 days	877	11	1980	11	68	16	2,930	11.2
3 days	1031	13	1517	9	49	12	2,600	9.9
4 days	620	8	626	4	22	5	1,270	4.8 🗖
5 days	525	7	412	2	24	6	961	3.7 🗖
6 days	209	3	190	1	2	1	402	1.5 🗖
3 7 days	161	2	127	1	10	2	300	1.1 🛛
alid responses =	7876	30	17905	68	426	2	26,249	98.4
·								

Invalid responses include no response or multiple responses.

30A. Have you ever felt things were hopeless?

	0	Male		Female		Unknown		Total	
		Freq.	Pct.	Freq.	Pct.	Freq.	Pct.	Freq.	Pct.
1 Never		3236	41	5313	30	137	37	8,694	33.1 🗖
2 Not in last 12 months		1566	20	3604	20	64	17	5,241	20.0 🗖
3 In the last 2 weeks		1136	14	3242	18	58	16	4,446	16.9 🗖
4 In the last 30 days		556	7	1752	10	35	10	2,348	8.9 🗖
5 In the last 12 months		1392	18	4060	23	74	20	5,539	21.1 🗖
Valid responses =		7886	30	17971	68	368	1	26,268	98.4

0 11

American College Health Association			
P.O. Box 28937	June 8, 2009		
Baltimore, MD 21240-8937	FREQUENCY REPORT		
(410) 859-1500	Number of Surveys (n) =	26685	Paper & Web Surveys
www.acha.org			

30B. Have you ever felt overwhelmed by all you had to do?

JOD. Have you ever left overw	menned by a	n you na							
	Male		Female	•	Unkno	wn	Total		
	Freq.	Pct.	Freq.	Pct.	Freq.	Pct.	Freq.	Pct.	
1 Never	1196	15	892	5	55	15	2,147	8.2	
2 Not in last 12 months	589	8	560	3	21	6	1,171	4.4 🗖	
3 In the last 2 weeks	3423	43	10658	59	171	47	14,273	54.2	
4 In the last 30 days	1246	16	3196	18	60	16	4,509	17.1	
5 In the last 12 months	1446	18	2723	15	59	16	4,238	16.1	
Valid responses =	7900	30	18029	68	366	1	26,338	98.7	

Invalid responses include no response or multiple responses.

30C. Have you ever felt exhausted (not from physical activity)?

	Male		Female)	Unkno	wn	Total	
	Freq.	Pct.	Freq.	Pct.	Freq.	Pct.	Freq.	Pct.
1 Never	1517	19	1501	8	67	18	3,089	11.7 🗖
2 Not in last 12 months	674	9	984	6	24	7	1,686	6.4 🗖
3 In the last 2 weeks	3250	41	9850	55	165	45	13,287	50.4 🗖
4 In the last 30 days	1225	16	3128	17	59	16	4,420	16.8
5 In the last 12 months	1235	16	2571	14	49	14	3,860	14.7
Valid responses =	7901	30	18034	68	364	1	26,342	98.7
· · · · · · ·								

Invalid responses include no response or multiple responses.

30D. Have you ever felt very lonely?

	Male		Female	•	Unkno	wn	Total		
	Freq.	Pct.	Freq.	Pct.	Freq.	Pct.	Freq.	Pct.	
1 Never	2265	29	3262	18	102	28	5,637	21.4	
2 Not in last 12 months	1545	20	3357	19	64	18	4,972	18.9	
3 In the last 2 weeks	1702	22	4909	27	77	21	6,702	25.5	
4 In the last 30 days	894	11	2675	15	48	13	3,625	13.8	
5 In the last 12 months	1500	19	3815	21	75	21	5,397	20.5	
Valid responses =	7906	30	18018	68	366	1	26,333	98.7	

Invalid responses include no response or multiple responses.

30E. Have you ever felt very sad?

·····,····,····,····,···	Male		Female	•	Unkno	wn	Total	
	Freq.	Pct.	Freq.	Pct.	Freq.	Pct.	Freq.	Pct.
1 Never	2151	27	2780	16	93	26	5,031	19.1 🗖
2 Not in last 12 months	1546	20	2894	16	59	16	4,505	17.1 🗖
3 In the last 2 weeks	1569	20	5240	29	87	24	6,912	26.3 🗖
4 In the last 30 days	865	11	2780	16	49	14	3,700	14.1
5 In the last 12 months	1765	22	4285	24	75	21	6,133	23.3
Valid responses =	7896	30	17979	68	363	1	26,281	98.5
Invalid responses inclu	de no resp	onse or m	ultiple respo	inses.				

30F. Have you ever felt so depressed that it was difficult to function?

	Male		Female	
	Freq.	Pct.	Freq.	Pct.
1 Never	4218	53	7861	44
2 Not in last 12 months	1659	21	4242	24
3 In the last 2 weeks	679	9	1912	11
4 In the last 30 days	365	5	1139	6
5 In the last 12 months	971	12	2860	16
Valid responses =	7892	30	18014	68

181 49 12,271 71 19 38 10 30 8 47 13 367 1 26,316

Pct.

Total

Freq.

5,980

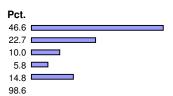
2,637

1,539

3,889

Unknown

Freq.



6.4 🗖

American College Health Association

/ monoali oollogo i loalili / loooolalion			
P.O. Box 28937	June 8, 2009		
Baltimore, MD 21240-8937	FREQUENCY REPORT		
(410) 859-1500	Number of Surveys (n) =	26685	Paper & Web Surveys
www.acha.org			

Pct.

35.0

15.9

19.4 🗖

11.5 🗖

18.2

98.6

8.8 17.9 98.3

30G. Have you ever felt overwhelming anxiety?

-	Male		Female	•	Unkno	wn	Total
	Freq.	Pct.	Freq.	Pct.	Freq.	Pct.	Freq.
1 Never	3484	44	5586	31	133	36	9,215
2 Not in last 12 months	1360	17	2765	15	52	14	4,181
3 In the last 2 weeks	1143	15	3870	22	82	22	5,107
4 In the last 30 days	674	9	2310	13	42	11	3,033
5 In the last 12 months	1231	16	3481	19	58	16	4,778
Valid responses =	7892	30	18012	68	367	1	26,314

Invalid responses include no response or multiple responses.

30H. Have you ever felt overwhelming anger?

·····	Male	-	Female	•	Unkno	wn	Total
	Freq.	Pct.	Freq.	Pct.	Freq.	Pct.	Freq.
1 Never	3357	43	6923	39	152	42	10446
2 Not in last 12 months	1694	22	3880	22	73	20	5,653
3 In the last 2 weeks	846	11	2227	12	54	15	3,135
4 In the last 30 days	624	8	1648	9	34	9	2,313
5 In the last 12 months	1357	17	3271	18	49	14	4,685
Valid responses =	7878	30	17949	68	362	1	26,232

Invalid responses include no response or multiple responses.

30I. Have you ever intentionally cut, burned, bruised, or otherwise injured yourself?

-	Male		Female		Unkno	wn	Total	
	Freq.	Pct.	Freq.	Pct.	Freq.	Pct.	Freq.	Pct.
1 Never	6858	87	14682	82	315	86	21877	83.1
2 Not in last 12 months	694	9	2274	13	28	8	3,003	11.4 📩
3 In the last 2 weeks	91	1	269	2	6	2	370	1.4 🛛
4 In the last 30 days	55	1	163	1	7	2	227	0.9
5 In the last 12 months	200	3	637	4	9	3	854	3.2 🗖
Valid responses =	7898	30	18025	68	365	1	26,331	98.7

Invalid responses include no response or multiple responses.

30J. Have you ever seriously considered suicide?

	Male		Female	•	Unkno	wn	Total	
	Freq.	Pct.	Freq.	Pct.	Freq.	Pct.	Freq.	Pct.
1 Never	6549	83	14411	80	314	86	21,293	80.8
2 Not in last 12 months	871	11	2459	14	31	9	3,370	12.8 📖
3 In the last 2 weeks	121	2	221	1	4	1	349	1.3 🛛
4 In the last 30 days	68	1	165	1	6	2	243	0.9
5 In the last 12 months	296	4	776	4	11	3	1,091	4.1 🗖
Valid responses =	7905	30	18032	68	366	1	26,346	98.7
Invalid recognose in	aluda na raan		ultiple reeps					

Invalid responses include no response or multiple responses.

30K. Have you ever attempte	Male		Female	•	Unkno	wn	Total	
	Freq.	Pct.	Freq.	Pct.	Freq.	Pct.	Freq.	Pct.
1 Never	7372	93	16539	92	330	91	24272	92.3
2 Not in last 12 months	426	5	1246	7	20	6	1,697	6.5 🗖
3 In the last 2 weeks	32	0	38	0	6	2	78	0.3 I
4 In the last 30 days	14	0	19	0	3	1	36	0.1 I
5 In the last 12 months	51	1	163	1	5	1	224	0.9
Valid responses =	7895	30	18005	68	364	1	26,307	98.6

American College Health Association

, anonoan concego noann , accoulanon			
P.O. Box 28937	June 8, 2009		
Baltimore, MD 21240-8937	FREQUENCY REPORT		
(410) 859-1500	Number of Surveys (n) =	26685 Paper &	۶ Web
www.acha.org			

Surveys

31A1. Within the last 12 months, have you been diagnosed or treated by a professional for any of the following:

Anorexia?									
	Male		Female)	Unkno	wn	Total		
	Freq.	Pct.	Freq.	Pct.	Freq.	Pct.	Freq.	Pct.	
1 No	7825	99	17728	99	337	98	25929	98.8 💻	
2 Yes, diagnosed not treated	20	0	77	0	4	1	102	0.4	
3 Yes, treated with medication	10	0	10	0	1	0	21	0.1 I	
4 Yes, treated with psychotherap	7	0	73	0	1	0	83	0.3 I	
5 Yes, treated meds + psychothe	5	0	55	0	1	0	62	0.2 I	
6 Yes, other treatment	7	0	38	0	0	0	45	0.2	
Valid responses =	7874	30	17981	69	344	1	26,242	98.3	
المربا والمراجع والمراجع والمراجع المراجع والمراجع والمراجع والمراجع والمراجع والمراجع والمراجع والمراجع والمراجع									

Invalid responses include no response or multiple responses.

31A2. Within the last 12 months, have you been diagnosed or treated by a professional for any of the following: Anxiety?

Allkiely									
	Male		Female)	Unkno	wn	Total		
	Freq.	Pct.	Freq.	Pct.	Freq.	Pct.	Freq.	Pct.	
1 No	7394	94	15767	88	310	90	23,498	89.6	
2 Yes, diagnosed not treated	112	1	427	2	11	3	552	2.1 🛛	
3 Yes, treated with medication	141	2	728	4	12	4	887	3.4 🗖	
4 Yes, treated with psychotherap	90	1	362	2	2	1	458	1.7 🗖	
5 Yes, treated meds + psychothe	117	2	588	3	8	2	715	2.7	
6 Yes, other treatment	20	0	89	1	0	0	110	0.4	
Valid responses =	7874	30	17961	69	343	1	26,220	98.3	

Invalid responses include no response or multiple responses.

31A3. Within the last 12 months, have you been diagnosed or treated by a professional for any of the following: Attention Deficit and Hyperactivity Disorder (ADHD)?

Allention Denoit and I	iyperactiv	119 01301		•				
	Male	-	Female	•	Unkno	wn	Total	
	Freq.	Pct.	Freq.	Pct.	Freq.	Pct.	Freq.	Pct.
1 No	7534	96	17390	97	331	96	25,294	96.4 🗖
2 Yes, diagnosed not treated	93	1	150	1	5	1	249	0.9
3 Yes, treated with medication	189	2	328	2	8	2	526	2.0
4 Yes, treated with psychotherap	8	0	14	0	1	0	24	0.1
5 Yes, treated meds + psychothe	37	1	90	1	0	0	128	0.5
6 Yes, other treatment	13	0	11	0	0	0	24	0.1
Valid responses =	7874	30	17983	69	345	1	26,245	98.4
1 1 1 1 1 1 1			1.1.1					

Invalid responses include no response or multiple responses.

31A4. Within the last 12 months, have you been diagnosed or treated by a professional for any of the following: Binolar Disorder?

	Male		Female)	Unkno	wn	Total		
	Freq.	Pct.	Freq.	Pct.	Freq.	Pct.	Freq.	Pct.	
1 No	7793	99	17729	99	333	97	25,894	98.6	
2 Yes, diagnosed not treated	29	0	62	0	6	2	98	0.4 I	
3 Yes, treated with medication	26	0	75	0	2	1	103	0.4	
4 Yes, treated with psychotherap	7	0	21	0	0	0	29	0.1	
5 Yes, treated meds + psychothe	23	0	91	1	2	1	117	0.4	
6 Yes, other treatment	4	0	4	0	0	0	9	0.0	
Valid responses =	7882	30	17982	69	343	1	26,250	98.4	
Invalid reasonable includ	0 no roon	onoo or m	ultiple roope						

American College Health Association

, anonoan oonogo noann nooconanon		
P.O. Box 28937	June 8, 2009	
Baltimore, MD 21240-8937	FREQUENCY REPORT	
(410) 859-1500	Number of Surveys (n) = 26685	Paper & Web Surveys
www.acha.org		

31A5. Within the last 12 months, have you been diagnosed or treated by a professional for any of the following:

Bulimia?												
	Male		Female)	Unkno	wn	Total					
	Freq.	Pct.	Freq.	Pct.	Freq.	Pct.	Freq.	Pct.				
1 No	7831	100	17725	99	337	98	25,933	98.9				
2 Yes, diagnosed not treated	16	0	73	0	4	1	94	0.4				
3 Yes, treated with medication	7	0	17	0	2	1	26	0.1				
4 Yes, treated with psychotherap	4	0	84	1	1	0	90	0.3 I				
5 Yes, treated meds + psychothe	6	0	55	0	1	0	63	0.2				
6 Yes, other treatment	5	0	16	0	0	0	21	0.1				
Valid responses =	7869	30	17970	69	345	1	26,227	98.3				
أمريا ممممم ممرم المالم رسا	la na raan											

Invalid responses include no response or multiple responses.

31A6. Within the last 12 months, have you been diagnosed or treated by a professional for any of the following: Depression?

Depression									
	Male		Female)	Unkno	wn	Total		
	Freq.	Pct.	Freq.	Pct.	Freq.	Pct.	Freq.	Pct.	
1 No	7383	94	15834	88	305	89	23,552	89.8	
2 Yes, diagnosed not treated	93	1	328	2	12	4	435	1.7 🛛	
3 Yes, treated with medication	148	2	703	4	11	3	866	3.3 🗖	
4 Yes, treated with psychotherap	80	1	329	2	6	2	416	1.6 🛛	
5 Yes, treated meds + psychothe	158	2	712	4	7	2	882	3.4 🗖	
6 Yes, other treatment	15	0	63	0	0	0	79	0.3	
Valid responses =	7877	30	17969	69	341	1	26,230	98.3	
• • • • • • • • • •									

Invalid responses include no response or multiple responses.

31A7. Within the last 12 months, have you been diagnosed or treated by a professional for any of the following: Insomnia?

moonnia.								
	Male		Female	•	Unkno	wn	Total	
	Freq.	Pct.	Freq.	Pct.	Freq.	Pct.	Freq.	Pct.
1 No	7682	98	17284	96	328	96	25,330	96.7
2 Yes, diagnosed not treated	60	1	217	1	6	2	286	1.1 🛯
3 Yes, treated with medication	76	1	264	2	7	2	347	1.3
4 Yes, treated with psychotherap	14	0	45	0	1	0	62	0.2
5 Yes, treated meds + psychothe	24	0	99	1	1	0	125	0.5
6 Yes, other treatment	11	0	38	0	0	0	50	0.2
Valid responses =	7867	30	17947	69	343	1	26,200	98.2
امتيامه مممهم المالمين الأراب								

Invalid responses include no response or multiple responses.

31A8. Within the last 12 months, have you been diagnosed or treated by a professional for any of the following: Other sleep disorder?

	Male		Female	•	Unkno	wn	Total	
	Freq.	Pct.	Freq.	Pct.	Freq.	Pct.	Freq.	Pct.
1 No	7706	98	17570	98	326	97	25,638	98.0 🗖
2 Yes, diagnosed not treated	54	1	118	1	8	2	181	0.7
3 Yes, treated with medication	41	1	135	1	0	0	177	0.7
4 Yes, treated with psychotherap	11	0	28	0	3	1	43	0.2
5 Yes, treated meds + psychothe	13	0	24	0	0	0	39	0.1
6 Yes, other treatment	27	0	60	0	0	0	88	0.3
Valid responses =	7852	30	17935	69	337	1	26,166	98.1
المتراجعة والمتحد والمتحد الملاحد والمتحد المتحد المتحد والمتحد والمتحد والمتحد والمتحد والمتحد المتح								

American College Health Association

American Conege nearth Association	
P.O. Box 28937	June 8, 2009
Baltimore, MD 21240-8937	FREQUENCY REPORT
(410) 859-1500	Number of Surveys (n) = 26685 Paper & Web Surveys
www.acha.org	

31B1. Within the last 12 months, have you been diagnosed or treated by a professional for any of the following:

Obsessive Compulsive	e Disorde	r (OCD)?							
	Male		Female)	Unkno	wn	Total		
	Freq.	Pct.	Freq.	Pct.	Freq.	Pct.	Freq.	Pct.	
1 No	7756	98	17618	98	338	98	25,749	97.9	
2 Yes, diagnosed not treated	54	1	161	1	6	2	223	0.8	
3 Yes, treated with medication	27	0	81	0	1	0	109	0.4	
4 Yes, treated with psychotherap	20	0	60	0	0	0	82	0.3 I	
5 Yes, treated meds + psychothe	31	0	89	1	1	0	122	0.5	
6 Yes, other treatment	7	0	9	0	0	0	17	0.1	
Valid responses =	7895	30	18018	69	346	1	26,302	98.6	
اميرامم مممم والمالية المراجع	a na raan	onoo or m	ultiple roope						

Invalid responses include no response or multiple responses.

31B2. Within the last 12 months, have you been diagnosed or treated by a professional for any of the following: Panic Attacks?

Tanic Attacks:									
	Male		Female		Unkno	wn	Total		
	Freq.	Pct.	Freq.	Pct.	Freq.	Pct.	Freq.	Pct.	
1 No	7690	98	16906	94	323	93	24,956	94.9	
2 Yes, diagnosed not treated	64	1	358	2	13	4	437	1.7 🛛	
3 Yes, treated with medication	54	1	347	2	6	2	408	1.6 🛛	
4 Yes, treated with psychotherap	25	0	158	1	1	0	185	0.7	
5 Yes, treated meds + psychothe	47	1	221	1	4	1	273	1.0	
6 Yes, other treatment	10	0	28	0	0	0	39	0.1	
Valid responses =	7890	30	18018	69	347	1	26,298	98.5	

Invalid responses include no response or multiple responses.

31B3. Within the last 12 months, have you been diagnosed or treated by a professional for any of the following: Phobia?

i nobiu.								
	Male		Female)	Unkno	wn	Total	
	Freq.	Pct.	Freq.	Pct.	Freq.	Pct.	Freq.	Pct.
1 No	7812	99	17758	99	335	98	25,941	98.9
2 Yes, diagnosed not treated	25	0	88	1	5	2	122	0.5 I
3 Yes, treated with medication	13	0	30	0	1	0	44	0.2
4 Yes, treated with psychotherap	14	0	50	0	0	0	64	0.2
5 Yes, treated meds + psychothe	10	0	41	0	0	0	52	0.2
6 Yes, other treatment	5	0	6	0	0	0	12	0.0
Valid responses =	7879	30	17973	69	341	1	26,235	98.3
استاجه محمد معالما بيما								

Invalid responses include no response or multiple responses.

31B4. Within the last 12 months, have you been diagnosed or treated by a professional for any of the following: Schizophrenia?

Comzophiena.									
	Male		Female)	Unkno	wn	Total		
	Freq.	Pct.	Freq.	Pct.	Freq.	Pct.	Freq.	Pct.	
1 No	7824	100	17898	100	336	98	26,096	99.7	
2 Yes, diagnosed not treated	13	0	7	0	4	1	27	0.1 I	
3 Yes, treated with medication	9	0	9	0	0	0	18	0.1 I	
4 Yes, treated with psychotherap	5	0	5	0	1	0	11	0.0	
5 Yes, treated meds + psychothe	6	0	5	0	0	0	12	0.0	
6 Yes, other treatment	3	0	0	0	1	0	5	0.0	
Valid responses =	7860	30	17924	68	342	1	26,169	98.1	
أمريا ممممم ممراط المراجع									

American College Health Association

American College Health Association		
P.O. Box 28937	June 8, 2009	
Baltimore, MD 21240-8937	FREQUENCY REPORT	
(410) 859-1500	Number of Surveys (n) = 2668	85 Paper & Web Surveys
www.acha.org		

31B5. Within the last 12 months, have you been diagnosed or treated by a professional for any of the following:

Substance abuse or ac	diction (a	alcohol o	r other drug	js)?					
	Male		Female		Unknown		Total		
	Freq.	Pct.	Freq.	Pct.	Freq.	Pct.	Freq.	Pct.	
1 No	7754	99	17793	99	337	98	25,922	98.9	
2 Yes, diagnosed not treated	36	1	56	0	5	1	99	0.4	
3 Yes, treated with medication	9	0	8	0	2	1	19	0.1	
4 Yes, treated with psychotherap	32	0	60	0	0	0	93	0.4	
5 Yes, treated meds + psychothe	13	0	16	0	1	0	31	0.1	
6 Yes, other treatment	26	0	26	0	0	0	53	0.2	
Valid responses =	7870	30	17959	69	345	1	26,217	98.2	
المتراجعة والمستحدة والمالية المتراجع والمراجع									

Invalid responses include no response or multiple responses.

31B6. Within the last 12 months, have you been diagnosed or treated by a professional for any of the following: Other addiction (e.g., gambling, internet, sexual)?

• audielieii (e.g., g	,		•••••••••••••••••••••••••••••••••••••••					
	Male		Female)	Unkno	wn	Total	
	Freq.	Pct.	Freq.	Pct.	Freq.	Pct.	Freq.	Pct.
1 No	7818	99	17893	100	338	98	26,088	99.5 🗖
2 Yes, diagnosed not treated	23	0	24	0	4	1	53	0.2
3 Yes, treated with medication	6	0	8	0	0	0	14	0.1
4 Yes, treated with psychotherap	14	0	21	0	2	1	37	0.1
5 Yes, treated meds + psychothe	6	0	4	0	1	0	12	0.0
6 Yes, other treatment	11	0	4	0	1	0	17	0.1
Valid responses =	7878	30	17954	68	346	1	26,221	98.3
· · · · · · · · · · · · · · · · · · ·								

Invalid responses include no response or multiple responses.

31B7. Within the last 12 months, have you been diagnosed or treated by a professional for any of the following:

Other mental health co	naition?							
	Male		Female		Unkno	wn	Total	
	Freq.	Pct.	Freq.	Pct.	Freq.	Pct.	Freq.	Pct.
1 No	7728	98	17562	98	333	97	25,654	98.0
2 Yes, diagnosed not treated	28	0	65	0	5	2	102	0.4
3 Yes, treated with medication	29	0	77	0	1	0	108	0.4
4 Yes, treated with psychotherap	25	0	104	1	2	1	133	0.5
5 Yes, treated meds + psychothe	27	0	97	1	3	1	129	0.5
6 Yes, other treatment	23	0	28	0	0	0	54	0.2
Valid responses =	7860	30	17933	68	344	1	26,180	98.1
والمراجعة والمراجع والمراجع المراجع المراجع المراجع المراجع والمراجع والم								

Invalid responses include no response or multiple responses.

32. Have you ever been diagnosed with depression? Male Female Unknown Total Freq. Pct. Freq. Pct. Pct. Freq. Freq. Pct. 1 No 6705 87 14105 80 266 83 21,101 81.8 2 Yes 986 13 3627 21 55 17 4,684 18.2 Valid responses = 7691 30 17732 69 321 1 25,785 96.6

Invalid responses include no response or multiple responses.

33A. Within the last 12 months, has any of the following been traumatic or very difficult for you to handle:

Academics?	· ·		0		•			
	Male		Female	•	Unkno	wn	Total	
	Freq.	Pct.	Freq.	Pct.	Freq.	Pct.	Freq.	Pct.
1 No	4805	61	9420	52	184	54	14,429	54.8
2 Yes	3104	39	8624	48	157	46	11,908	45.2
Valid responses =	7909	30	18044	69	341	1	26,337	98.7
Invalid research in	ممعيد معرما ما		مصمعت مامالات					

Reference Group Data Report - Fall 2008 American College Health Association

American Conege nearth Association	
P.O. Box 28937	June 8, 2009
Baltimore, MD 21240-8937	FREQUENCY REPORT
(410) 859-1500	Number of Surveys (n) = 26685 Paper & Web Surveys
www.acha.org	

33B. Within the last 12 months, has any of the following been traumatic or very difficult for you to handle:

Career related issue?	Male		Female	•	Unkno	wn	Total	
	Freq.	Pct.	Freq.	Pct.	Freq.	Pct.	Freq.	Pct.
1 No	6333	80	13845	77	255	75	20,460	77.8
2 Yes	1570	20	4176	23	83	25	5,845	22.2
Valid responses =	7903	30	18021	69	338	1	26,305	98.6
Invalid responses includ	o no roch	onco or m	ultiple record	0000				

Invalid responses include no response or multiple responses.

33C. Within the last 12 months, has any of the following been traumatic or very difficult for you to handle: Death of a family member or friend?

-	Male		Female		Unknown		Total	
	Freq.	Pct.	Freq.	Pct.	Freq.	Pct.	Freq.	Pct.
1 No	6918	88	14855	82	267	80	22,070	83.9
2 Yes	974	12	3177	18	69	21	4,233	16.1 📩
Valid responses =	7892	30	18032	69	336	1	26,303	98.6
the second se	المراجعة المراجع المراجع المراجع		والمراجب والمراجات					

Invalid responses include no response or multiple responses.

33D. Within the last 12 months, has any of the following been traumatic or very difficult for you to handle: Family problems?

	Male		Female		Unknown		Total	
	Freq.	Pct.	Freq.	Pct.	Freq.	Pct.	Freq.	Pct.
1 No	6367	81	12226	68	225	67	18,839	71.6
2 Yes	1533	19	5794	32	110	33	7,459	28.4
Valid responses =	7900	30	18020	69	335	1	26,298	98.5

Invalid responses include no response or multiple responses.

33E. Within the last 12 months, has any of the following been traumatic or very difficult for you to handle: Intimate relationships?

	Male		Female		Unknown		Total		
	Freq.	Pct.	Freq.	Pct.	Freq.	Pct.	Freq.	Pct.	
1 No	5592	71	11574	64	214	64	17,402	66.2	
2 Yes	2302	29	6456	36	122	36	8,901	33.8	
Valid responses =	7894	30	18030	69	336	1	26,303	98.6	
· · · · · · · · · · · · · · · · · · ·									

Invalid responses include no response or multiple responses.

33F. Within the last 12 months, has any of the following been traumatic or very difficult for you to handle: Other relationships?

•••••••••••••••••••••••••••••••••••••••	Male	Female		•	Unknown		Total			
	Freq.	Pct.	Freq.	Pct.	Freq.	Pct.	Freq.	Pct.		
1 No	6276	80	12735	71	248	74	19,282	73.3		
2 Yes	1621	21	5289	29	88	26	7,018	26.7		
Valid responses =	7897	30	18024	69	336	1	26,300	98.6		
Invalid responses in	clude no resp	onse or m	ultinle respo	nses						

Invalid responses include no response or multiple responses.

33G. Within the last 12 months, has any of the following been traumatic or very difficult for you to handle: Finances?

i manoco.								
	Male		Female		Unknown		Total	
	Freq.	Pct.	Freq.	Pct.	Freq.	Pct.	Freq.	Pct.
1 No	5579	71	11135	62	212	63	16,947	64.5
2 Yes	2311	29	6866	38	126	37	9,325	35.5
Valid responses =	7890	30	18001	69	338	1	26,272	98.5
Invalid rooponoo ir	aluda na raan	onoo or m	ultiple reep					

Invalid responses include no response or multiple responses.

33H. Within the last 12 months, has any of the following been traumatic or very difficult for you to handle:

Health problem of a family member of partner?											
	Male		Female	•	Unkno	wn	Total				
	Freq.	Pct.	Freq.	Pct.	Freq.	Pct.	Freq.	Pct.			
1 No	6812	86	14293	79	266	80	21,400	81.4			
2 Yes	1087	14	3725	21	67	20	4,893	18.6			
Valid responses =	7899	30	18018	69	333	1	26,293	98.5			

Reference Group Data Report - Fall 2008 American College Health Association

, anonoan oonogo noann , loooolanon		
P.O. Box 28937	June 8, 2009	
Baltimore, MD 21240-8937	FREQUENCY REPORT	
(410) 859-1500	Number of Surveys (n) = 26685	5 Paper & Web Surveys
www.acha.org		

33I. Within the last 12 months, has any of the following been traumatic or very difficult for you to handle: Personal appearance?

Personal appearan	ce ?							
	Male		Female		Unknown		Total	
	Freq.	Pct.	Freq.	Pct.	Freq.	Pct.	Freq.	Pct.
1 No	6772	86	13228	73	262	78	20,287	77.1
2 Yes	1127	14	4796	27	73	22	6,014	22.9
Valid responses =	7899	30	18024	69	335	1	26,301	98.6
Involid recompose in	oludo no roch	anco or m	ultiple record	0000				

Invalid responses include no response or multiple responses.

33J. Within the last 12 months, has any of the following been traumatic or very difficult for you to handle: Personal health issue?

	Male	Male		Female		Unknown			
	Freq.	Pct.	Freq.	Pct.	Freq.	Pct.	Freq.	Pct.	
1 No	6959	88	14300	80	278	83	21,564	82.1	
2 Yes	935	12	3697	21	56	17	4,704	17.9	
Valid responses =	7894	30	17997	69	334	1	26,268	98.4	
1 1 1			102.1						

Invalid responses include no response or multiple responses.

33K. Within the last 12 months, has any of the following been traumatic or very difficult for you to handle: Sleep difficulties?

	Male		Female		Unknown		Total	
	Freq.	Pct.	Freq.	Pct.	Freq.	Pct.	Freq.	Pct.
1 No	6284	80	13469	75	250	74	20,030	76.2
2 Yes	1612	20	4535	25	86	26	6,249	23.8
Valid responses =	7896	30	18004	69	336	1	26,279	98.5

Invalid responses include no response or multiple responses.

33L. Within the last 12 months, has any of the following been traumatic or very difficult for you to handle: Other?

	Male		Female)	Unknown		Total	
	Freq.	Pct.	Freq.	Pct.	Freq.	Pct.	Freq.	Pct.
1 No	7098	91	15682	88	282	87	23,086	89.1
2 Yes	699	9	2054	12	43	13	2,815	10.9 🗖
Valid responses =	7797	30	17736	68	325	1	25,901	97.1
·								

Invalid responses include no response or multiple responses.

34A. Have you ever received psychological or mental health services from any of the following: Councelor/Theraniet/Devehologiet?

Counselor/ Thera	pist/Psycholog	ISL?						
	Male		Female	•	Unknown		Total	
	Freq.	Pct.	Freq.	Pct.	Freq.	Pct.	Freq.	Pct.
1 No	5809	74	11130	62	246	74	17,203	65.6
2 Yes	2078	26	6840	38	85	26	9,027	34.4
Valid responses =	7887	30	17970	69	331	1	26,230	98.3
Invalid responses	include no resp	onse or m	nultinle respo	nses				

Invalid responses include no response or multiple responses.

34B. Have you ever received psychological or mental health services from any of the following: Psychiatrist?

i syomatristi									
	Male		Female	•	Unkno	wn	Total		
	Freq.	Pct.	Freq.	Pct.	Freq.	Pct.	Freq.	Pct.	
1 No	6960	89	15412	86	293	90	22.693	86.8	
			-				,000		
2 Yes	889	11	2512	14	33	10	3,448	13.2 📩	
Valid responses =	7849	30	17924	69	326	1	26,141	98.0	
Invalid responses inc	lude no respi	onse or m	ultinle respo	nses					

Invalid responses include no response or multiple responses.

34C. Have you ever received psychological or mental health services from any of the following:

Other medical provider (e.g., physician, nurse practitioner)?

	Male	Male		Female		Unknown			
	Freq.	Pct.	Freq.	Pct.	Freq.	Pct.	Freq.	Pct.	
1 No	7128	91	15115	84	278	85	22,549	86.2	
2 Yes	728	9	2822	16	48	15	3,612	13.8 📩	
Valid responses =	7856	30	17937	69	326	1	26,161	98.0	
·									

Reference Group Data Report - Fall 2008 American College Health Association

American Obliege Health Association			
P.O. Box 28937	June 8, 2009		
Baltimore, MD 21240-8937	FREQUENCY REPORT		
(410) 859-1500	Number of Surveys (n) =	26685	Paper & Web Surveys
www.acha.org			

34D. Have you ever received psychological or mental health services from any of the following:

Minister/Priest/R	abbi/Other cler	gy?						
	Male		Female		Unknown		Total	
	Freq.	Pct.	Freq.	Pct.	Freq.	Pct.	Freq.	Pct.
1 No	7211	92	16465	92	305	93	24,016	92.2
2 Yes	605	8	1399	8	22	7	2,033	7.8 🗖
Valid responses =	7816	30	17864	69	327	1	26,049	97.6
Invalid reenances	include ne veen		مصمعه مامالات					

Invalid responses include no response or multiple responses.

35. Have you ever received psychological or mental health services from your current college/university's Counseling or Health Service?

-	Male		Female)	Unkno	wn	Total	
	Freq.	Pct.	Freq.	Pct.	Freq.	Pct.	Freq.	Pct.
1 No	7174	91	15418	86	297	89	22,923	87.3
2 Yes	715	9	2568	14	38	11	3,330	12.7
Valid responses =	7889	30	17986	69	335	1	26,253	98.4
·								

Invalid responses include no response or multiple responses.

36. If in the future you were having a personal problem that was really bothering you, would you consider seeking help from a mental health professional?

-	Male		Female	•	Unkno	wn	Total	
	Freq.	Pct.	Freq.	Pct.	Freq.	Pct.	Freq.	Pct.
1 No	3062	39	4685	26	126	38	7,889	30.1
2 Yes	4804	61	13272	74	207	62	18,310	69.9
Valid responses =	7866	30	17957	69	333	1	26,199	98.2
·								

Pct. 1.6 8.5 39.5 41.1 9.3

98.6

Invalid responses include no response or multiple responses.

37. Within the last 12 months, how would you rate the overall level of stress you have experienced?

	Male		Female	•	Unkno	wn	Total	
	Freq.	Pct.	Freq.	Pct.	Freq.	Pct.	Freq.	
1 No stress	271	3	140	1	12	4	426	
2 Less than average stress	1158	15	1050	6	32	9	2,242	
3 Average stress	3255	41	6991	39	135	40	10,394	
4 More than average stress	2672	34	8003	44	134	40	10,823	
5 Tremendous stress	547	7	1855	10	26	8	2,439	
Valid responses =	7903	30	18039	69	339	1	26,324	

Invalid responses include no response or multiple responses.

38A. Within the last 30 days, did you do any of the following:

Exercise	to	معما	woight?	
Exercise	ιο	iose	weight	

	Male		Female	•	Unkno	wn	Total	
	Freq.	Pct.	Freq.	Pct.	Freq.	Pct.	Freq.	Pct.
1 No	4671	59	7913	44	153	45	12,764	48.5
2 Yes	3236	41	10120	56	185	55	13,557	51.5
Valid responses =	7907	30	18033	69	338	1	26,321	98.6
·								

Invalid responses include no response or multiple responses.

38B. Within the last 30 days, did you do any of the following:

Diet to	lose	weight?	

	Male		Female	•	Unkno	wn	Total	
	Freq.	Pct.	Freq.	Pct.	Freq.	Pct.	Freq.	Pct.
1 No	6041	77	10750	60	219	67	17,040	65.0 🗖
2 Yes	1820	23	7226	40	110	33	9,169	35.0 📩
Valid responses =	7861	30	17976	69	329	1	26,209	98.2

Reference American C P.O. Box 28		t - Fall		J	une 8, 2009	·	CHA-NC	HA-II)	
(410) 859-1					REQUENC' umber of S	Y REPORT Surveys (n)	=	26685	Paper & Web Surveys
<u>www.acha.c</u>	brg								
	0 days, did you do ar	•	following:						
vomit or ta	ke laxatives to lose v Male	veignt?	Female		Unkno	wn	Total		
	Freg.	Pct.	Freq.	Pct.	Freq.	Pct.	Freq.	Pct.	
No	7809	99	17327	96	310	95	25,485	97.2	
Yes	57	1	642	4	18	6	721	2.8	0
lid responses =	7866	30	17969	69	328	1	26,206	98.2	-
Invalid resp	onses include no resp	onse or m	nultiple respor	ises.					
D. Within the last 3	0 days, did you do ar	ny of the	following:						
Take diet p	ills to lose weight?								
	Male	_	Female	_	Unkno		Total	_	
	Freq.	Pct.	Freq.	Pct.	Freq.	Pct.	Freq.	Pct.	
No	7707	98	17216	96	307	94	25,270	96.7	
Yes	148	2	702	4	21	6	874	3.3	0
lid responses =	7855 onsos includo no rosp	30	17918 Jultiple respor	69	328	1	26,144	98.0	
invalio resp	onses include no resp	unse or fr	iuilipie respor	1585.					
A. Have you had a	dental exam and clea	ning in t		onths?			_		
	Male	- .	Female	. .	Unkno		Total		
	Freq.	Pct.	Freq.	Pct.	Freq.	Pct.	Freq.	Pct.	
No (es	1895	24	3955	22	79	23	5,951		
	5828 184	74 2	13753	76	251 7	75	19,853	75.4	
)on't know lid responses =	7907	2 30	339 18047	2 69	337	2 1	530 26,334	2.0 98.7	
	onses include no resp				007		20,004	30.7	
B. Have you (Males	s) performed testicula	r self exa	am in the las	t 30 day	s?				
	Male Freq.	Pct.	Female Freq.	Pct.	Unkno Freg.	wn Pct.	Total Freq.	Pct.	
	•	59	0	гсі. 0	183	74	4,846	59.3	
	4640	55		-	100		4,040		
-	4640 3011	38	0	0	50	20	3 067		
'es	3011	38	0	0	50 15	20	3,067 259	37.5	
Yes Don't know	3011 237	3	0	0	15	6	259	37.5 3.2	
/es Don't know Iid responses =	3011	3 97	0 0	0		-		37.5	
es oon't know id responses = Invalid resp	3011 237 7888	3 97 onse or m	0 0 nultiple respor	0 0 nses.	15 248	6	259	37.5 3.2	
/es Don't know lid responses = Invalid resp	3011 237 7888 onses include no resp les) performed breas Male	3 97 onse or m t self exa	0 0 nultiple respor nm In the last Female	0 0 nses. 30 day s	15 248 \$? Unkno	6 3 wn	259 8,172 Total	37.5 3.2 30.6	
es Don't know lid responses = Invalid resp C. Have you (Fema l	3011 237 7888 onses include no resp les) performed breas Male Freq.	3 97 onse or m t self exa Pct.	0 0 nultiple respor nm In the last Female Freq.	0 0 nses. 30 days Pct.	15 248 s? Unkno Freq.	6 3 wn Pct.	259 8,172 Total Freq.	37.5 3.2 30.6 Pct.	
Yes Don't know lid responses = Invalid resp C. Have you (Fema l No	3011 237 7888 onses include no resp les) performed breas Male Freq. 0	3 97 onse or m t self exa Pct. 0	0 0 nultiple respor im In the last Female Freq. 10731	0 0 nses. 30 days Pct. 60	15 248 5? Unkno Freq. 191	6 3 wn Pct. 65	259 8,172 Total Freq. 10,952	37.5 3.2 30.6 Pct. 59.8	
res Don't know lid responses = Invalid resp C. Have you (Fema lo lo	3011 237 7888 onses include no resp les) performed breas Male Freq. 0 0	3 97 onse or m t self exa Pct. 0 0	0 0 nultiple respor im In the last Female Freq. 10731 7121	0 0 nses. 30 days Pct. 60 40	15 248 5? Unkno Freq. 191 90	6 3 wn Pct. 65 31	259 8,172 Total Freq. 10,952 7,218	37.5 3.2 30.6 Pct. 59.8 39.4	
Yes Don't know lid responses = Invalid resp C. Have you (Fema C. Have you (Fema No Yes Don't know	3011 237 7888 onses include no resp les) performed breas Male Freq. 0 0 0	3 97 onse or m t self exa Pct. 0 0 0	0 nultiple respon Im In the last Female Freq. 10731 7121 140	0 0 nses. 30 days Pct. 60 40 1	15 248 5? Unkno Freq. 191 90 13	6 3 wn Pct. 65 31 4	259 8,172 Total Freq. 10,952 7,218 157	37.5 3.2 30.6 Pct. 59.8 39.4 0.9	
es on't know id responses = Invalid resp C. Have you (Fema) o es on't know id responses =	3011 237 7888 onses include no resp les) performed breas Male Freq. 0 0 0 0	3 97 onse or m t self exa Pct. 0 0 0 0	0 0 nultiple respon im In the last Female Freq. 10731 7121 140 17992	0 0 30 days Pct. 60 40 1 98	15 248 5? Unkno Freq. 191 90	6 3 wn Pct. 65 31	259 8,172 Total Freq. 10,952 7,218	37.5 3.2 30.6 Pct. 59.8 39.4	
Yes Don't know Ilid responses = Invalid resp C. Have you (Femal No Yes Don't know Ilid responses = Invalid resp	3011 237 7888 onses include no resp les) performed breas Male Freq. 0 0 0 0 0 0 0 0 0	3 97 onse or m t self exa Pct. 0 0 0 0 0 0 0 0	0 0 nultiple respor im In the last Female Freq. 10731 7121 140 17992 nultiple respor	0 0 30 days Pct. 60 40 1 98 nses.	15 248 5? Unkno Freq. 191 90 13 294	6 3 Pct. 65 31 4 2	259 8,172 Total Freq. 10,952 7,218 157	37.5 3.2 30.6 Pct. 59.8 39.4 0.9	
Yes Don't know lid responses = Invalid resp C. Have you (Femal No Yes Don't know lid responses = Invalid resp	3011 237 7888 onses include no resp les) performed breas Male Freq. 0 0 0 0 0 0 0 0 0 0 0 0 0 0 0 0 0 0 0	3 97 onse or m t self exa Pct. 0 0 0 0 0 0 0 0	0 0 nultiple respor im In the last Female Freq. 10731 7121 140 17992 nultiple respor cal exam in th	0 0 30 days Pct. 60 40 1 98 nses.	15 248 3? Unkno Freq. 191 90 13 294 2 months?	6 3 wn Pct. 65 31 4 2	259 8,172 Total Freq. 10,952 7,218 157 18,327	37.5 3.2 30.6 Pct. 59.8 39.4 0.9	
Yes Don't know lid responses = Invalid resp C. Have you (Femal No Yes Don't know lid responses = Invalid resp	3011 237 7888 onses include no resp les) performed breas Male Freq. 0 0 0 0 0 0 0 0 0 0 0 0 0 0 0 0 0 0 0	3 97 onse or n t self exa Pct. 0 0 0 0 onse or n necologio	0 0 nultiple respor im In the last Female Freq. 10731 7121 140 17992 nultiple respor cal exam in th Female	0 0 30 days Pct. 60 40 1 98 ases. he last 1	15 248 3? Unkno Freq. 191 90 13 294 2 months? Unkno	6 3 wn Pct. 65 31 4 2 wn	259 8,172 Total Freq. 10,952 7,218 157 18,327 Total	37.5 3.2 30.6 Pct. 59.8 39.4 0.9 68.7	D I
Yes Don't know lid responses = Invalid resp C. Have you (Femal Vo Yes Don't know lid responses = Invalid resp D. Have you (Femal	3011 237 7888 onses include no resp les) performed breas Male Freq. 0 0 0 0 0 0 0 0 0 0 0 0 0 0 0 0 0 0 0	3 97 onse or m t self exa Pct. 0 0 0 0 0 0 0 0	0 0 nultiple respor im In the last Female Freq. 10731 7121 140 17992 nultiple respor cal exam in th	0 0 30 days Pct. 60 40 1 98 nses.	15 248 3? Unkno Freq. 191 90 13 294 2 months?	6 3 wn Pct. 65 31 4 2	259 8,172 Total Freq. 10,952 7,218 157 18,327 Total Freq.	37.5 3.2 30.6 Pct. 59.8 39.4 0.9 68.7 Pct.	D
ies id responses = Invalid resp C. Have you (Fema C. Have you (Fema Io ies Ion't know id responses = Invalid resp D. Have you (Fema Io	3011 237 7888 onses include no resp les) performed breas Male Freq. 0 0 0 0 0 0 0 0 0 0 0 0 0 0 0 0 0 0 0	3 97 onse or m t self exa Pct. 0 0 0 onse or m necologio Pct.	0 0 nultiple respor um In the last Female Freq. 10731 7121 140 17992 nultiple respor cal exam in th Female Freq.	0 0 30 days Pct. 60 40 1 98 ases. ne last 1 Pct.	15 248 s? Unkno Freq. 191 90 13 294 2 months? Unkno Freq.	6 3 wn Pct. 65 31 4 2 wn Pct.	259 8,172 Total Freq. 10,952 7,218 157 18,327 Total Freq. 8,626	37.5 3.2 30.6 Pct. 59.8 39.4 0.9 68.7	·
es on't know id responses = Invalid resp 2. Have you (Femal o es on't know id responses = Invalid resp 2. Have you (Femal o es	3011 237 7888 onses include no resp les) performed breas Male Freq. 0 0 0 onses include no resp les) had a routine gy Male Freq. 0	3 97 onse or m t self exa Pct. 0 0 0 0 0 0 0 0 0 0 0 0 0 0 0 0 0 0 0	0 0 nultiple respor Im In the last Female Freq. 10731 7121 140 17992 nultiple respor cal exam in tl Female Freq. 8420	0 0 30 days Pct. 60 40 1 98 ases. ne last 1 Pct. 47	15 248 s? Unkno Freq. 191 90 13 294 2 months? Unkno Freq. 181	6 3 wn Pct. 65 31 4 2 wn Pct. 62	259 8,172 Total Freq. 10,952 7,218 157 18,327 Total Freq.	37.5 3.2 30.6 Pct. 59.8 39.4 0.9 68.7 Pct. 47.1	
es on't know id responses = Invalid resp 2. Have you (Femal o es on't know id responses = Invalid resp 0. Have you (Femal o es on't know	3011 237 7888 onses include no resp les) performed breas Male Freq. 0 0 0 onses include no resp les) had a routine gy Male Freq. 0 0	3 97 onse or m t self exa Pct. 0 0 0 onse or m necologia Pct. 0 0	0 0 nultiple respon m In the last Female Freq. 10731 7121 140 17992 nultiple respon cal exam in ti Female Freq. 8420 9414	0 0 30 days Pct. 60 40 1 98 ises. he last 1 Pct. 47 52	15 248 •? Unkno Freq. 191 90 13 294 2 months? Unkno Freq. 181 102	6 3 wn Pct. 65 31 4 2 wn Pct. 62 35	259 8,172 Total Freq. 10,952 7,218 157 18,327 Total Freq. 8,626 9,529	37.5 3.2 30.6 Pct. 59.8 39.4 0.9 68.7 Pct. 47.1 52.1	
es on't know d responses = Invalid resp 2. Have you (Fema) o es on't know d responses = Invalid resp 9. Have you (Fema) o es on't know d responses =	3011 237 7888 onses include no resp les) performed breas Male Freq. 0 0 0 onses include no resp les) had a routine gy Male Freq. 0 0 0 0	3 97 onse or m t self exa Pct. 0 0 onse or m necologia Pct. 0 0 0 0 0	0 0 nultiple respon im In the last Female Freq. 10731 7121 140 17992 nultiple respon cal exam in tl Female Freq. 8420 9414 138 17972	0 0 30 days Pct. 60 40 1 98 ises. ne last 1 Pct. 47 52 1 98	15 248 •? Unkno Freq. 191 90 13 294 2 months? Unkno Freq. 181 102 10	6 3 wn Pct. 65 31 4 2 wn Pct. 62 35 3	259 8,172 Total Freq. 10,952 7,218 157 18,327 Total Freq. 8,626 9,529 151	37.5 3.2 30.6 Pct. 59.8 39.4 0.9 68.7 Pct. 47.1 52.1 0.8	
es ion't know id responses = Invalid resp C. Have you (Femal co es ion't know id responses = Invalid resp D. Have you (Femal co es ion't know id responses = Invalid resp	3011 237 7888 onses include no resp les) performed breas Male Freq. 0 0 0 0 onses include no resp les) had a routine gyr Male Freq. 0 0 0 onses include no resp 0 0 0 0 0 0 0 0 0 0 0 0 0 0 0 0 0 0 0	3 97 onse or m t self exa Pct. 0 0 onse or m necologia Pct. 0 0 0 0 onse or m	0 0 0 0 0 0 0 0 0 0 0 0 0 0 0 0 0 0 0	0 0 30 days Pct. 60 40 1 98 ises. ne last 1 Pct. 47 52 1 98	15 248 •? Unkno Freq. 191 90 13 294 2 months? Unkno Freq. 181 102 10	6 3 wn Pct. 65 31 4 2 wn Pct. 62 35 3	259 8,172 Total Freq. 10,952 7,218 157 18,327 Total Freq. 8,626 9,529 151	37.5 3.2 30.6 Pct. 59.8 39.4 0.9 68.7 Pct. 47.1 52.1 0.8	
es on't know d responses = Invalid resp c. Have you (Femal o es on't know d responses = Invalid resp o. Have you (Femal o es on't know d responses = Invalid resp	3011 237 7888 onses include no resp les) performed breas Male Freq. 0 0 0 0 0 0 0 0 0 0 0 0 0 0 0 0 0 0 0	3 97 onse or n t self exa Pct. 0 0 0 onse or n hecologia Pct. 0 0 0 0 0 0 0 0 0 0 0 0 0 0 0 0 0 0 0	0 0 nultiple responsession im In the last Female Freq. 10731 7121 140 17992 nultiple responsession cal exam in the Female Freq. 8420 9414 138 17972 nultiple responsession exposure? Female	0 0 0 30 days Pct. 60 40 1 98 ases. ne last 1 Pct. 47 52 1 98 ases.	15 248 9 19 191 90 13 294 2 months? Unkno Freq. 181 102 10 293 Unkno	6 3 wn Pct. 65 31 4 2 wn Pct. 62 35 3 2 35 3 2	259 8,172 Total Freq. 10,952 7,218 157 18,327 Total Freq. 8,626 9,529 151 18,306 Total	37.5 3.2 30.6 Pct. 59.8 39.4 0.9 68.7 Pct. 47.1 52.1 0.8 68.6	
res pon't know id responses = Invalid resp C. Have you (Femal lo res pon't know id responses = Invalid resp D. Have you (Femal lo res pon't know id responses = Invalid resp S. Have you used s	3011 237 7888 onses include no resp les) performed breas Male Freq. 0 0 0 0 0 0 0 0 0 0 0 0 0 0 0 0 0 0 0	3 97 onse or m t self exa Pct. 0 0 0 onse or m ecologia Pct. 0 0 0 0 0 0 0 0 0 0 0 0 0 0 0 0 0 0 0	0 0 nultiple respon m In the last Female Freq. 10731 140 17992 nultiple respon cal exam in th Female Freq. 8420 9414 138 17972 nultiple respon exposure? Female Freq.	0 0 0 30 days Pct. 60 40 1 98 ases. ne last 1 98 98 ases. Pct. 98	15 248 90 191 90 13 294 2 months? Unkno Freq. 181 102 293 Unkno Freq.	6 3 wn Pct. 65 31 4 2 wn Pct. 62 35 3 2 wn Pct. 82 35 3 2	259 8,172 Total Freq. 10,952 7,218 157 18,327 Total Freq. 8,626 9,529 151 18,306 Total Freq.	37.5 3.2 30.6 Pct. 59.8 39.4 0.9 68.7 Pct. 47.1 52.1 0.8 68.6 Pct.	
Yes Don't know Ilid responses = Invalid resp C. Have you (Femal Yes Don't know Ilid responses = Invalid resp D. Have you (Femal No Yes Don't know Ilid responses = Invalid resp E. Have you used s	3011 237 7888 onses include no resp les) performed breas Male Freq. 0 0 0 0 onses include no resp les) had a routine gyr Male Freq. 0 0 0 0 onses include no resp sunscreen regularly w Male Freq. 4452	3 97 onse or m t self exa Pct. 0 0 0 0 0 0 0 0 0 0 0 0 0 0 0 0 0 0 0	0 0 nultiple respor m In the last Female Freq. 10731 7121 140 17992 nultiple respor cal exam in th Female Freq. 8420 9414 138 17972 nultiple respor exposure? Female Freq. 7402	0 0 0 30 days Pct. 60 40 1 98 ases. ne last 1 Pct. 47 52 1 98 ases. Pct. 47	15 248 3? Unkno Freq. 191 90 13 294 2 months? Unkno Freq. 181 102 293 Unkno Freq. 165	6 3 wn Pct. 65 31 4 2 wn Pct. 62 35 3 2 35 3 2 wn Pct. 50	259 8,172 Total Freq. 10,952 7,218 157 18,327 Total Freq. 8,626 9,529 151 18,306 Total Freq. 15,11 18,306	37.5 3.2 30.6 Pct. 59.8 39.4 0.9 68.7 Pct. 47.1 52.1 0.8 68.6 Pct. 45.9	
C. Have you (Femal Yes Don't know Ilid responses = Invalid resp D. Have you (Femal No Yes Don't know Ilid responses = Invalid resp E. Have you used s	3011 237 7888 onses include no resp les) performed breas Male Freq. 0 0 0 onses include no resp les) had a routine gyn Male Freq. 0 0 0 0 0 0 0 0 0 0 0 0 0 0 0 0 0 0 0	3 97 onse or m t self exa Pct. 0 0 0 onse or m necologia Pct. 0 0 0 0 0 0 0 0 0 0 0 0 0 0 0 0 0 0 0	0 0 0 0 0 0 0 0 0 0 0 0 0 0 0 0 0 0 0	0 0 0 30 days Pct. 60 40 1 98 oses. ne last 1 Pct. 47 52 1 98 oses. Pct. 47 52 1 98 oses.	15 248 3? Unkno Freq. 191 90 13 294 2 months? Unkno Freq. 181 102 293 Unkno Freq. 165 157	6 3 wn Pct. 65 31 4 2 wn Pct. 62 35 3 2 35 3 2 wn Pct. 50 48	259 8,172 Total Freq. 10,952 7,218 157 18,327 Total Freq. 8,626 9,529 151 18,306 Total Freq. 12,035 13,843	37.5 3.2 30.6 Pct. 59.8 39.4 0.9 68.7 Pct. 47.1 52.1 0.8 68.6 Pct. 45.9 52.8	
res Don't know id responses = Invalid resp C. Have you (Femal lo 'es Don't know id responses = Invalid resp D. Have you (Femal lo 'es Don't know id responses = Invalid resp E. Have you used s	3011 237 7888 onses include no resp les) performed breas Male Freq. 0 0 0 0 onses include no resp les) had a routine gyr Male Freq. 0 0 0 0 onses include no resp sunscreen regularly w Male Freq. 4452	3 97 onse or m t self exa Pct. 0 0 0 0 0 0 0 0 0 0 0 0 0 0 0 0 0 0 0	0 0 nultiple respor m In the last Female Freq. 10731 7121 140 17992 nultiple respor cal exam in th Female Freq. 8420 9414 138 17972 nultiple respor exposure? Female Freq. 7402	0 0 0 30 days Pct. 60 40 1 98 ases. ne last 1 Pct. 47 52 1 98 ases. Pct. 47	15 248 3? Unkno Freq. 191 90 13 294 2 months? Unkno Freq. 181 102 293 Unkno Freq. 165	6 3 wn Pct. 65 31 4 2 wn Pct. 62 35 3 2 35 3 2 wn Pct. 50	259 8,172 Total Freq. 10,952 7,218 157 18,327 Total Freq. 8,626 9,529 151 18,306 Total Freq. 15,11 18,306	37.5 3.2 30.6 Pct. 59.8 39.4 0.9 68.7 Pct. 47.1 52.1 0.8 68.6 Pct. 45.9	

American College Health Association

American College Health Association			
P.O. Box 28937	June 8, 2009		
Baltimore, MD 21240-8937	FREQUENCY REPORT		
(410) 859-1500	Number of Surveys (n) =	26685	Paper & Web Surveys
www.acha.org			

39F. Have you ever been tested for Human Immunodeficiency Virus (HIV) infection?											
	Male		Female		Unknown		Total				
	Freq.	Pct.	Freq.	Pct.	Freq.	Pct.	Freq.	Pct.			
1 No	6175	78	12605	70	239	72	19,046	72.6			
2 Yes	1469	19	4726	26	82	25	6,291	24.0			
3 Don't know	246	3	657	4	11	3	915	3.5 🗖			
Valid responses =	7890	30	17988	69	332	1	26,252	98.4			

Invalid responses include no response or multiple responses.

40A. Have you received the following vaccinations (shots or series of shots): Hepatitis B?

nopulito B i									
-	Male		Female	•	Unkno	wn	Total		
	Freq.	Pct.	Freq.	Pct.	Freq.	Pct.	Freq.	Pct.	
1 No	780	10	1375	8	48	15	2,214	8.4 🗖	
2 Yes	5822	74	14411	80	234	72	20,491	78.1	
3 Don't know	1277	16	2208	12	44	14	3,537	13.5 💻	
Valid responses =	7879	30	17994	69	326	1	26,242	98.3	

Invalid responses include no response or multiple responses.

40B. Have you received the following vaccinations (shots series of shots)): Human Papillomavirus/HPV (cervical cancer vaccine)?

numan Papi	nomavirus/nev (cei	vical ca	ncer vaccine	=):				
	Male	Male		Female		Unknown		
	Freq.	Pct.	Freq.	Pct.	Freq.	Pct.	Freq.	Pct.
1 No	4913	66	9946	55	200	62	15,088	58.4
2 Yes	1084	14	7037	39	88	27	8,218	31.8
3 Don't know	1509	20	976	5	34	11	2,524	9.8 💻
Valid responses =	7506	29	17959	70	322	1	25,830	96.8
·								

Invalid responses include no response or multiple responses.

40C. Have you received the following vaccinations (shots series of shots)):

Influenza (the flu) i	in the last 12	months (shot or nas	al mist)?				
	Male		Female	•	Unkno	wn	Total	
	Freq.	Pct.	Freq.	Pct.	Freq.	Pct.	Freq.	Pct.
1 No	4308	55	11033	61	184	57	15,551	59.4
2 Yes	2589	33	5668	32	110	34	8,380	32.0
3 Don't know	950	12	1271	7	31	10	2,256	8.6 🗖
Valid responses =	7847	30	17972	69	325	1	26,187	98.1
الممصصح والمالية المتعادية المتعادية المتعاد المتعاد المتعاد المتعاد المتعاد المتعاد المتعاد المتعاد المتعاد ال	ماريما ممريم		مصمعه ماماط					

Invalid responses include no response or multiple responses.

40D. Have you received the following vaccinations (shots series of shots)): Measles, Mumps, Rubella?

measies, munips, nuo	ella í							
	Male		Female	•	Unkno	wn	Total	
	Freq.	Pct.	Freq.	Pct.	Freq.	Pct.	Freq.	Pct.
1 No	1025	13	1807	10	75	23	2,915	11.1 🗖
2 Yes	5488	70	13932	78	202	62	19,651	75.0
3 Don't know	1356	17	2228	12	50	15	3,640	13.9
Valid responses =	7869	30	17967	69	327	1	26,206	98.2
Invalid responses includ	de no resp	onse or m	ultiple respo	onses.				

40E. Have you received the following vaccinations (shots):

Meningococca	al disease (mening	jococca	l meningitis)	?		Pct. Freq. Pct. 28 5,036 19.2 52 16,353 62.4 20 4,837 18.4 1 26,226 98.3		
-	Male		Female)	Unkno	wn	Total	
	Freq.	Pct.	Freq.	Pct.	Freq.	Pct.	Freq.	Pct.
1 No	1545	20	3385	19	91	28	5,036	19.2
2 Yes	4557	58	11610	65	168	52	16,353	62.4
3 Don't know	1769	23	2994	17	64	20	4,837	18.4
Valid responses =	7871	30	17989	69	323	1	26,226	98.3

Reference Group Data Report - Fall 2008 American College Health Association

American College Realth Association		
P.O. Box 28937	June 8, 2009	
Baltimore, MD 21240-8937	FREQUENCY REPORT	
(410) 859-1500	Number of Surveys (n) = 266	85 Paper & Web Surveys
www.acha.org		

40F. Have you received the following vaccinations (shots):

varicella (chicken	pox)?							
	Male		Female	•	Unkno	wn	Total	
	Freq.	Pct.	Freq.	Pct.	Freq.	Pct.	Freq.	Pct.
1 No	3125	40	7856	44	132	41	11,133	42.5
2 Yes	3409	43	7990	45	147	45	11,564	44.2
3 Don't know	1316	17	2111	12	46	14	3,478	13.3
Valid responses =	7850	30	17957	69	325	1	26,175	98.1
Invalid responses i	ncludo no rospi	onco or m	ultiple record	neoe				

Invalid responses include no response or multiple responses.

41A1. Within the last 12 months, have you been diagnosed or treated by a professional for the following:

Alici yics:								
-	Male		Female)	Unkno	wn	Total	
	Freq.	Pct.	Freq.	Pct.	Freq.	Pct.	Freq.	Pct.
1 No	6376	81	13741	76	230	75	20,378	77.6
2 Yes	1509	19	4276	24	78	25	5,875	22.4
Valid responses =	7885	30	18017	69	308	1	26,253	98.4
· · · · · · · · · · · · · · · · · · ·								

Invalid responses include no response or multiple responses.

41A2. Within the last 12 months, have you been diagnosed or treated by a professional for the following: Asthma?

	Male	Male		Female		Unknown		
	Freq.	Pct.	Freq.	Pct.	Freq.	Pct.	Freq.	Pct.
1 No	7315	93	16240	90	261	86	23,847	90.9
2 Yes	561	7	1778	10	43	14	2,394	9.1 🗖
Valid responses =	7876	30	18018	69	304	1	26,241	98.3
استعاده معمومه	indude se vees		مسمعه مامانات					

Invalid responses include no response or multiple responses.

41A3. Within the last 12 months, have you been diagnosed or treated by a professional for the following: Back pain?

Buok pulli.								
-	Male		Female	•	Unkno	wn	Total	
	Freq.	Pct.	Freq.	Pct.	Freq.	Pct.	Freq.	Pct.
1 No	7052	90	15567	87	256	85	22,905	87.4
2 Yes	819	10	2439	14	45	15	3,316	12.6 📩
Valid responses =	7871	30	18006	69	301	1	26,221	98.3
Invalid responses in	ncluda no resp	oneo or m	ultinla racor	neee				

Invalid responses include no response or multiple responses.

41A4. Within the last 12 months, have you been diagnosed or treated by a professional for the following: Broken bone/Fracture/Sprain?

	Male	Male		Female		Unknown		
	Freq.	Pct.	Freq.	Pct.	Freq.	Pct.	Freq.	Pct.
1 No	7045	89	16630	92	275	91	23,983	91.4
2 Yes	834	11	1381	8	29	10	2,254	8.6 🗖
Valid responses =	7879	30	18011	69	304	1	26,237	98.3
in the second	the effected as the second second							

Invalid responses include no response or multiple responses.

41A5. Within the last 12 months, have you been diagnosed or treated by a professional for the following: Bronchitis?

	Male	Male		Female		Unknown		
	Freq.	Pct.	Freq.	Pct.	Freq.	Pct.	Freq.	Pct.
1 No	7500	95	16719	93	291	96	24,543	93.6
2 Yes	369	5	1286	7	13	4	1,678	6.4
Valid responses =	7869	30	18005	69	304	1	26,221	98.3
	the effective sector and the							

Invalid responses include no response or multiple responses.

41A6. Within the last 12 months, have you been diagnosed or treated by a professional for the following: Chlamydia?

-	Male		Female		Unknown		Total		
	Freq.	Pct.	Freq.	Pct.	Freq.	Pct.	Freq.	Pct.	
1 No	7817	99	17800	99	294	97	25,949	99.0	
2 Yes	54	1	206	1	9	3	274	1.0	
Valid responses =	7871	30	18006	69	303	1	26,223	98.3	
·									

American College Health Association

P.O. Box 28937	June 8, 2009	
Baltimore, MD 21240-8937	FREQUENCY REPORT	
(410) 859-1500	Number of Surveys (n) = 26685	Paper & Web Surveys
www.acha.org		

41A7. Within the last 12 months, have you been diagnosed or treated by a professional for the following: Diabotoe?

Diabeles?								
	Male		Female)	Unkno	wn	Total	
	Freq.	Pct.	Freq.	Pct.	Freq.	Pct.	Freq.	Pct.
1 No	7803	99	17820	99	298	98	25,958	98.9
2 Yes	71	1	194	1	6	2	277	1.1
Valid responses =	7874	30	18014	69	304	1	26,235	98.3
Invalid reenances	include no reen		ultiple record					

Invalid responses include no response or multiple responses.

41A8. Within the last 12 months, have you been diagnosed or treated by a professional for the following: Ear infection?

	Male		Female		Unknown		Total	
	Freq.	Pct.	Freq.	Pct.	Freq.	Pct.	Freq.	Pct.
1 No	7434	95	16458	91	278	92	24,201	92.3
2 Yes	430	6	1555	9	25	8	2,021	7.7 🗖
Valid responses =	7864	30	18013	69	303	1	26,222	98.3
Involid rooponoo	include no reen	onoo or m	ultiple record					

Invalid responses include no response or multiple responses.

41A9. Within the last 12 months, have you been diagnosed or treated by a professional for the following: **Endometriosis?**

	Male	Male		Female Unkno		nown Total		
	Freq.	Pct.	Freq.	Pct.	Freq.	Pct.	Freq.	Pct.
1 No	7843	100	17809	99	299	98	25,989	99.1
2 Yes	21	0	196	1	5	2	227	0.9
Valid responses =	7864	30	18005	69	304	1	26,216	98.2
Invalid responses	include ne reen	onoo or m	ultiple reeps					

Invalid responses include no response or multiple responses.

41A10. Within the last 12 months, have you been diagnosed or treated by a professional for the following: **Genital Herpes?**

	Male	Male		Female U		Unknown		
	Freq.	Pct.	Freq.	Pct.	Freq.	Pct.	Freq.	Pct.
1 No	7824	100	17824	99	298	98	25,982	99.2
2 Yes	35	0	166	1	6	2	213	0.8
Valid responses =	7859	30	17990	69	304	1	26,195	98.2
·								

Invalid responses include no response or multiple responses.

41A11. Within the last 12 months, have you been diagnosed or treated by a professional for the following: Genial warts/Human Papillomavirus (HPV)?

	Male	·	Female	•	Unkno	wn	Total	
	Freq.	Pct.	Freq.	Pct.	Freq.	Pct.	Freq.	Pct.
1 No	7807	99	17542	97	291	96	25,678	97.9 🗖
2 Yes	58	1	466	3	13	4	542	2.1 🛽
Valid responses =	7865	30	18008	69	304	1	26,220	98.3
Invalid response	e include no resp	oneo or m	ultinla racoc	neae				

Invalid responses include no response or multiple responses.

41A12. Within the last 12 months, have you been diagnosed or treated by a professional for the following: Gonorrhea?

Gononioun								
	Male		Female)	Unkno	wn	Total	
	Freq.	Pct.	Freq.	Pct.	Freq.	Pct.	Freq.	Pct.
1 No	7837	100	17954	100	299	99	26,127	99.7
2 Yes	27	0	44	0	4	1	81	0.3
Valid responses =	7864	30	17998	69	303	1	26,208	98.2
Invalid responses incl	lude no resp	onse or m	ultinle respo	nses				

Invalid responses include no response or multiple responses.

41A13. Within the last 12 months, have you been diagnosed or treated by a professional for the following:

Hepatitis B or C?

-	Male	Male		Female		Unknown		
	Freq.	Pct.	Freq.	Pct.	Freq.	Pct.	Freq.	Pct.
1 No	7814	100	17873	100	297	98	26,022	99.6
2 Yes	28	0	71	0	5	2	109	0.4
Valid responses =	7842	30	17944	69	302	1	26,131	97.9
Invalid responses	includo no roco	onco or m	ultiple record	0000				

American College Health Association

Amonoan conogo noann Acconation	
P.O. Box 28937	June 8, 2009
Baltimore, MD 21240-8937	FREQUENCY REPORT
(410) 859-1500	Number of Surveys (n) = 26685 Paper & Web Surveys
www.acha.org	

41B1. Within the last 12 months, have you been diagnosed or treated by a professional for the following:

	Male		Female		Unknown		Total		
	Freq.	Pct.	Freq.	Pct.	Freq.	Pct.	Freq.	Pct.	
1 No	7535	96	17540	98	289	96	25,401	96.9	
2 Yes	332	4	451	3	13	4	802	3.1 🛽	
Valid responses =	7867	30	17991	69	302	1	26,203	98.2	
Invalid responses	s include no resp	oneo or m	ultinla racha	neee					

Invalid responses include no response or multiple responses.

41B2. Within the last 12 months, have you been diagnosed or treated by a professional for the following: High cholesterol?

-	Male	Male		Female		Unknown		
	Freq.	Pct.	Freq.	Pct.	Freq.	Pct.	Freq.	Pct.
1 No	7605	97	17366	97	288	96	25,295	96.7
2 Yes	254	3	603	3	11	4	875	3.3 🛯
Valid responses =	7859	30	17969	69	299	1	26,170	98.1
Invested recensions	, include ne veen		مممعه مامانات					

Invalid responses include no response or multiple responses.

41B3. Within the last 12 months, have you been diagnosed or treated by a professional for the following: Human Immunodeficiency Virus (HIV)?

	Male	. ,	Female		Unkno	wn	Total		
	Freq.	Pct.	Freq.	Pct.	Freq.	Pct.	Freq.	Pct.	
1 No	7832	100	17925	100	297	99	26,093	99.7 🗖	
2 Yes	25	0	45	0	3	1	77	0.3	
Valid responses =	7857	30	17970	69	300	1	26,170	98.1	
Invalid recoonce	a includo no roco	onco or m	ultiple record	0000					

Invalid responses include no response or multiple responses.

41B4. Within the last 12 months, have you been diagnosed or treated by a professional for the following: Irritable Bowel Syndrome?

	Male	Male		Female		Unknown			
	Freq.	Pct.	Freq.	Pct.	Freq.	Pct.	Freq.	Pct.	
1 No	7762	99	17400	97	291	98	25,492	97.3 🗖	
2 Yes	105	1	587	3	7	2	703	2.7 🛛	
Valid responses =	7867	30	17987	69	298	1	26,195	98.2	
· · · · · ·									

Invalid responses include no response or multiple responses.

41B5. Within the last 12 months, have you been diagnosed or treated by a professional for the following: Migraine headache?

5	Male	Male		Female		Unknown			
	Freq.	Pct.	Freq.	Pct.	Freq.	Pct.	Freq.	Pct.	
1 No	7611	97	16171	90	273	93	24,094	92.1	
2 Yes	252	3	1798	10	22	8	2,076	7.9 🗖	
Valid responses =	7863	30	17969	69	295	1	26,170	98.1	
Invalid responses	s include no resp	oneo or m	ultinla racor	neee					

Invalid responses include no response or multiple responses.

41B6. Within the last 12 months, have you been diagnosed or treated by a professional for the following: Mononucleosis?

	Male	Male		Female		Unknown		
	Freq.	Pct.	Freq.	Pct.	Freq.	Pct.	Freq.	Pct.
1 No	7721	98	17525	98	291	97	25,577	97.9
2 Yes	124	2	426	2	8	3	561	2.1
Valid responses =	7845	30	17951	69	299	1	26,138	98.0
Involid reeneneed	include no reen	onoo or m	ultiple roope					

Invalid responses include no response or multiple responses.

41B7. Within the last 12 months, have you been diagnosed or treated by a professional for the following: Pelvic Inflammatory Disease (PID)?

		-,.							
	Male	Male		Female		Unknown			
	Freq.	Pct.	Freq.	Pct.	Freq.	Pct.	Freq.	Pct.	
1 No	7840	100	17897	100	298	99	26,074	99.8 🗖	
2 Yes	11	0	48	0	2	1	65	0.2	
Valid responses =	7851	30	17945	69	300	1	26,139	98.0	

Reference Group Data Report - Fall 2008 American College Health Association

P.O. Box 28937	June 8, 2009	
Baltimore, MD 21240-8937	FREQUENCY REPORT	
(410) 859-1500	Number of Surveys (n) = 2668	5 Paper & Web Surveys
www.acha.org		

41B8. Within the last 12 months, have you been diagnosed or treated by a professional for the following:

nepetitive stress	injury (e.g., ca	rpai tunn	el synarom	e) :				
	Male		Female		Unknown		Total	
	Freq.	Pct.	Freq.	Pct.	Freq.	Pct.	Freq.	Pct.
1 No	7748	99	17594	98	293	98	25,675	98.1
2 Yes	104	1	386	2	7	2	500	1.9
Valid responses =	7852	30	17980	69	300	1	26,175	98.1
Invalid responses i	includo no roco	onco or m	ultiple record	neoe				

Invalid responses include no response or multiple responses.

41B9. Within the last 12 months, have you been diagnosed or treated by a professional for the following: Sinus infection?

	Male	Male		Female		Unknown			
	Freq.	Pct.	Freq.	Pct.	Freq.	Pct.	Freq.	Pct.	
1 No	6919	88	14228	79	241	80	21,418	81.8	
2 Yes	944	12	3752	21	60	20	4,769	18.2	
Valid responses =	7863	30	17980	69	301	1	26,187	98.1	

Invalid responses include no response or multiple responses.

41B10. Within the last 12 months, have you been diagnosed or treated by a professional for the following: Strep throat?

•	Male		Female		Unknown		Total	
	Freq.	Pct.	Freq.	Pct.	Freq.	Pct.	Freq.	Pct.
1 No	7194	92	15510	86	270	90	23,012	87.9
2 Yes	659	8	2464	14	29	10	3,157	12.1 📩
Valid responses =	7853	30	17974	69	299	1	26,169	98.1
	a traditional a second second							

Invalid responses include no response or multiple responses.

41B11. Within the last 12 months, have you been diagnosed or treated by a professional for the following: Tuberculosis?

	Male		Female	Female		Unknown		
	Freq.	Pct.	Freq.	Pct.	Freq.	Pct.	Freq.	Pct.
1 No	7817	100	17872	100	296	99	26,024	99.6
2 Yes	29	0	78	0	2	1	113	0.4
Valid responses =	7846	30	17950	69	298	1	26,137	97.9
·								

Invalid responses include no response or multiple responses.

41B12. Within the last 12 months, have you been diagnosed or treated by a professional for the following:

Unitary tract intecti								
	Male		Female		Unknown		Total	
	Freq.	Pct.	Freq.	Pct.	Freq.	Pct.	Freq.	Pct.
1 No	7742	99	15505	87	265	91	23,547	90.4
2 Yes	83	1	2393	13	26	9	2,509	9.6 🗖
Valid responses =	7825	30	17898	69	291	1	26,056	97.6
the set of the second sec	leader and a second							

Invalid responses include no response or multiple responses.

42. On how many of the past 7 days did you get enough sleep so that you felt rested when you woke up in the morning?

	Male		Female)	Unkno	wn	Total	
	Freq.	Pct.	Freq.	Pct.	Freq.	Pct.	Freq.	Pct.
1 0 days	622	8	1859	10	37	12	2,529	9.6
2 1 day	865	11	2590	14	50	16	3,508	13.3
3 2 days	1337	17	3587	20	54	17	4,989	19.0
4 3 days	1430	18	3204	18	53	17	4,693	17.9
5 4 days	1368	17	2747	15	45	15	4,167	15.8
6 5 days	1264	16	2381	13	31	10	3,681	14.0
7 6 days	633	8	1074	6	22	7	1,729	6.6
8 7 days	394	5	582	3	19	6	995	3.8
Valid responses =	7913	30	18024	69	311	1	26,291	98.5

American College Health Association

American College Realth Association		
P.O. Box 28937	June 8, 2009	
Baltimore, MD 21240-8937	FREQUENCY REPORT	
(410) 859-1500	Number of Surveys (n) = 266	685 Paper & Web Surveys
www.acha.org		

43. In the past 7 days, how much of a problem have you had with sleepiness during your daytime activities?

	Male		Female	•	Unkno	wn	Total		
	Freq.	Pct.	Freq.	Pct.	Freq.	Pct.	Freq.	Pct.	
1 No problem at all	931	12	1327	7	44	14	2,306	8.8	
2 A little problem	3991	50	8691	48	125	41	12,819	48.7	
3 More than a little problem	1863	24	4703	26	82	27	6,664	25.3	
4 A big problem	810	10	2376	13	40	13	3,232	12.3	
5 A very big problem	322	4	952	5	14	5	1,293	4.9	
Valid responses =	7917	30	18049	69	305	1	26,314	98.6	
Inveliat researces inc			مصمعه مامالات						

Invalid responses include no response or multiple responses.

44A. In the past 7 days, how often have you awaken too early in the morning and couldn't get back to sleep?

• •	Male		Female)	Unkno	wn	Total	
	Freq.	Pct.	Freq.	Pct.	Freq.	Pct.	Freq.	Pct.
1 0 days	4816	61	9760	54	149	49	14,742	56.2
2 1 day	1404	18	3344	19	69	23	4,830	18.4
3 2 days	856	11	2243	13	41	13	3,145	12.0
4 3 days	376	5	1196	7	19	6	1,592	6.1 🗖
5 4 days	168	2	533	3	11	4	712	2.7 🗖
6 5 days	125	2	467	3	6	2	599	2.3 🗖
7 6 days	54	1	184	1	5	2	243	0.9
8 7 days	86	1	277	2	5	2	373	1.4 🛛
Valid responses =	7885	30	18004	69	305	1	26,236	98.3
Involid rooponoo	include ne reen		ultiple reape					

Invalid responses include no response or multiple responses.

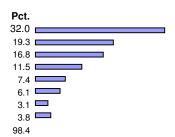
44B. In the past 7 days, how often have you felt tired, dragged out, or sleepy during the day?

• • • •	Male		Female	•	Unkno	Unknown		
	Freq.	Pct.	Freq.	Pct.	Freq.	Pct.	Freq.	
1 0 days	878	11	982	5	33	11	1,896	
2 1 day	1178	15	2069	12	35	12	3,285	
3 2 days	1572	20	3227	18	58	19	4,863	
4 3 days	1408	18	3238	18	51	17	4,700	
5 4 days	1002	13	2549	14	41	13	3,599	
6 5 days	925	12	2601	14	37	12	3,571	
7 6 days	425	5	1432	8	27	9	1,885	
8 7 days	522	7	1932	11	23	8	2,489	
Valid responses =	7910	30	18030	69	305	1	26,288	

Invalid responses include no response or multiple responses.

44C. In the past 7 days, how often have you gone to bed because you could not stay awake any longer?

	Male	•	Female		Unkno	Unknown		
	Freq.	Pct.	Freq.	Pct.	Freq.	Pct.	Freq.	
1 0 days	3356	43	4925	27	96	32	8389	
2 1 day	1515	19	3486	19	56	19	5,065	
3 2 days	1193	15	3156	18	46	15	4,404	
4 3 days	739	9	2233	12	33	11	3,010	
5 4 days	419	5	1506	8	22	7	1,949	
6 5 days	327	4	1255	7	25	8	1,610	
7 6 days	150	2	657	4	12	4	819	
8 7 days	195	3	792	4	13	4	1,003	
Valid responses =	7894	30	18010	69	303	1	26,249	



Pct.

7.2

12.5

18.5

17.9

13.7

13.6

7.2

98.5

9.5

American College Health AssociationP.O. Box 28937June 8, 2009Baltimore, MD 21240-8937FREQUENCY REPORT(410) 859-1500Number of Surveys (n) = 26685 Paper & Web Surveyswww.acha.orgPression of Surveys (n) = 26685 Paper & Web Surveys

44D. In the past 7 days, how often have you had an extremely hard time falling asleep?

	Male		Female	•	Unkno	wn	Total	
	Freq.	Pct.	Freq.	Pct.	Freq.	Pct.	Freq.	Pct.
1 0 days	3878	49	8177	45	141	46	12,210	46.4
2 1 day	1564	20	3459	19	60	20	5,090	19.4
3 2 days	928	12	2124	12	34	11	3,094	11.8
4 3 days	508	6	1398	8	26	9	1,936	7.4
5 4 days	357	5	878	5	12	4	1,247	4.7 🗖
6 5 days	253	3	775	4	10	3	1,042	4.0 🗖
7 6 days	185	2	480	3	11	4	676	2.6 🗖
8 7 days	239	3	749	4	10	3	1,002	3.8 🗖
Valid responses =	7912	30	18040	69	304	1	26,297	98.5

Invalid responses include no response or multiple responses.

45A1. Within the last 12 months, have any of the following affected your academic performance:

Alcohol use?								
	Male		Female	•	Unkno	wn	Total	
	Freq.	Pct.	Freq.	Pct.	Freq.	Pct.	Freq.	Pct.
1 This did not happen to me, N/A	4102	52	10296	57	112	55	14,533	55.7 💻
2 Exprd, academics not affected	3358	43	7073	39	79	39	10,526	40.3 🗖
3 Received lower grade exam	289	4	452	3	9	5	750	2.9 🗖
4 Received lower grade course	81	1	107	1	1	1	189	0.7
5 Received incomplete/dropped	27	0	31	0	1	1	59	0.2
6 Significant disruption thesis	15	0	27	0	0	0	46	0.2
Valid responses =	7872	30	17986	69	202	1	26,103	97.8

Invalid responses include no response or multiple responses.

45A2. Within the last 12 months, have any of the following affected your academic performance: Allergies?

Allergies									
	Male	Female		Unkno	Unknown				
	Freq.	Pct.	Freq.	Pct.	Freq.	Pct.	Freq.	Pct.	
1 This did not happen to me, N/A	5616	72	12247	68	127	62	18,015	69.1	
2 Exprd, academics not affected	2029	26	5153	29	71	35	7,264	27.9	
3 Received lower grade exam	155	2	430	2	5	2	593	2.3 🗖	
4 Received lower grade course	30	0	66	0	0	0	96	0.4	
5 Received incomplete/dropped	9	0	16	0	1	1	26	0.1	
6 Significant disruption thesis	21	0	50	0	1	1	76	0.3	
Valid responses =	7860	30	17962	69	205	1	26,070	97.7	

Invalid responses include no response or multiple responses.

45A3. Within the last 12 months, have any of the following affected your academic performance:

Anxiety?								
-	Male		Female)	Unkno	wn	Total	
	Freq.	Pct.	Freq.	Pct.	Freq.	Pct.	Freq.	Pct.
1 This did not happen to me, N/A	5168	66	9477	53	121	60	14,782	56.9
2 Exprd, academics not affected	1613	21	4814	27	47	23	6,485	25.0
3 Received lower grade exam	719	9	2522	14	21	10	3,267	12.6
4 Received lower grade course	197	3	585	3	8	4	794	3.1 🗖
5 Received incomplete/dropped	81	1	274	2	3	2	358	1.4 🛛
6 Significant disruption thesis	57	1	240	1	1	1	305	1.2
Valid responses =	7835	30	17912	69	201	1	25,991	97.4

American College Health Association

American Conege nearin Association		
P.O. Box 28937	June 8, 2009	
Baltimore, MD 21240-8937	FREQUENCY REPORT	
(410) 859-1500	Number of Surveys (n) = 26685 Paper & Web Su	rveys
www.acha.org		

45A4. Within the last 12 months, have any of the following affected your academic performance:

		•
Assault	(physical))?

/									
	Male		Female	•	Unkno	wn	Total		
	Freq.	Pct.	Freq.	Pct.	Freq.	Pct.	Freq.	Pct.	
1 This did not happen to me, N/A	7535	96	17348	97	188	94	25,106	96.7	
2 Exprd, academics not affected	246	3	438	2	10	5	697	2.7 🛛	
3 Received lower grade exam	19	0	58	0	0	0	77	0.3 I	
4 Received lower grade course	17	0	27	0	2	1	47	0.2	
5 Received incomplete/dropped	5	0	14	0	1	1	21	0.1	
6 Significant disruption thesis	10	0	10	0	0	0	23	0.1	
Valid responses =	7832	30	17895	69	201	1	25,971	97.3	
Invelid responses includ	0 00 roon	onoo or m	ultiple roope						

Invalid responses include no response or multiple responses.

45A5. Within the last 12 months, have any of the following affected your academic performance: Assault (sexual)?

Male		Female	•	Unkno	wn	Total	
Freq.	Pct.	Freq.	Pct.	Freq.	Pct.	Freq.	Pct.
7618	98	17220	96	187	94	25,060	96.6
160	2	499	3	7	4	668	2.6
14	0	69	0	1	1	84	_{0.3} I
8	0	62	0	3	2	73	_{0.3} I
5	0	22	0	2	1	30	0.1
9	0	19	0	0	0	32	0.1
7814	30	17891	69	200	1	25,947	97.2
	Freq. 7618 160 14 8 5 9	Freq. Pct. 7618 98 160 2 14 0 8 0 5 0 9 0	Freq. Pct. Freq. 7618 98 17220 160 2 499 14 0 69 8 0 62 5 0 22 9 0 19	Freq. Pct. Freq. Pct. 7618 98 17220 96 160 2 499 3 14 0 69 0 8 0 62 0 5 0 22 0 9 0 19 0	Freq. Pct. Freq. Pct. Freq. 7618 98 17220 96 187 160 2 499 3 7 14 0 69 0 1 8 0 62 0 3 5 0 22 0 2 9 0 19 0 0	Freq.Pct.Freq.Pct.Freq.Pct.761898172209618794160249937414069011806203250220219019000	Freq.Pct.Freq.Pct.Freq.Pct.Freq.76189817220961879425,06016024993746681406901184806203273502202130901900032

Invalid responses include no response or multiple responses.

45A6. Within the last 12 months, have any of the following affected your academic performance:

Attention Deficit and Hyperactivity Disorder (ADHD)?

	Male		Female)	Unkno	Unknown		
	Freq.	Pct.	Freq.	Pct.	Freq.	Pct.	Freq.	Pct.
1 This did not happen to me, N/A	7038	90	16620	93	170	87	23,859	91.9 💻
2 Exprd, academics not affected	386	5	588	3	10	5	990	3.8 🗖
3 Received lower grade exam	182	2	380	2	10	5	573	2.2 🗖
4 Received lower grade course	141	2	209	1	2	1	354	1.4 🛛
5 Received incomplete/dropped	33	0	35	0	1	1	69	0.3
6 Significant disruption thesis	49	1	65	0	3	2	120	0.5
Valid responses =	7829	30	17897	69	196	1	25,965	97.3
مريامها مممهمه المالم بمالي			مصمعه مامالا					

Invalid responses include no response or multiple responses.

45A7. Within the last 12 months, have any of the following affected your academic performance: Cold/Flu/Sore throat?

	Male		Female	•	Unkno	wn	Total	
	Freq.	Pct.	Freq.	Pct.	Freq.	Pct.	Freq.	Pct.
1 This did not happen to me, N/A	4579	58	7916	44	109	55	12,623	48.5
2 Exprd, academics not affected	2317	30	7017	39	54	27	9,402	36.1
3 Received lower grade exam	777	10	2577	14	28	14	3,389	13.0
4 Received lower grade course	120	2	268	2	2	1	390	1.5 🗖
5 Received incomplete/dropped	15	0	52	0	2	1	69	0.3
6 Significant disruption thesis	33	0	130	1	2	1	168	0.6
Valid responses =	7841	30	17960	69	197	1	26,041	97.6
أميرا ممممم ممراط المراجب الأ								

American College Health Association

 June 8, 2009

 Baltimore, MD 21240-8937
 June 8, 2009

 Baltimore, MD 21240-8937
 FREQUENCY REPORT

 (410) 859-1500
 Number of Surveys (n) = 26685 F

 www.acha.org
 Surveys (n) = 26685 F

26685 Paper & Web Surveys

45A8. Within the last 12 months, have any of the following affected your academic performance:

Concern for a troubled	friend or	family m	nember?					
	Male	-	Female)	Unkno	wn	Total	
	Freq.	Pct.	Freq.	Pct.	Freq.	Pct.	Freq.	Pct.
1 This did not happen to me, N/A	5457	70	9944	56	116	59	15,535	59.7
2 Exprd, academics not affected	1747	22	5720	32	58	30	7,541	29.0
3 Received lower grade exam	403	5	1617	9	14	7	2,036	7.8
4 Received lower grade course	150	2	396	2	6	3	556	2.1 🗖
5 Received incomplete/dropped	46	1	116	1	1	1	164	0.6
6 Significant disruption thesis	36	1	138	1	1	1	177	0.7
Valid responses =	7839	30	17931	69	196	1	26,009	97.5
امتيامها ممهمهمه المالمينها			مصمعة مامانات					

Invalid responses include no response or multiple responses.

45B1. Within the last 12 months, have any of the following affected your academic performance:

Chronic health problem or serious illness (e.g. diabetes, asthma, cancer)?

	Male		Female	•	Unkno	wn	Total	
	Freq.	Pct.	Freq.	Pct.	Freq.	Pct.	Freq.	Pct.
1 This did not happen to me, N/A	7309	93	15877	89	165	87	23,381	89.9
2 Exprd, academics not affected	379	5	1351	8	15	8	1,752	6.7
3 Received lower grade exam	69	1	305	2	4	2	380	1.5 🛛
4 Received lower grade course	46	1	202	1	3	2	251	1.0 🛯
5 Received incomplete/dropped	20	0	126	1	2	1	149	0.6
6 Significant disruption thesis	18	0	74	0	0	0	94	0.4
Valid responses =	7841	30	17935	69	189	1	26,007	97.5

Invalid responses include no response or multiple responses.

45B2. Within the last 12 months, have any of the following affected your academic performance:

Chronic pain?			0			•		
•	Male		Female)	Unkno	wn	Total	
	Freq.	Pct.	Freq.	Pct.	Freq.	Pct.	Freq.	Pct.
1 This did not happen to me, N/A	7214	92	15982	89	158	85	23,381	90.0
2 Exprd, academics not affected	459	6	1411	8	18	10	1,899	7.3 🗖
3 Received lower grade exam	90	1	311	2	5	3	407	1.6
4 Received lower grade course	39	1	119	1	2	1	161	0.6
5 Received incomplete/dropped	17	0	55	0	1	1	73	0.3
6 Significant disruption thesis	12	0	39	0	1	1	55	0.2 I
Valid responses =	7831	30	17917	69	185	1	25,976	97.3
Invalid recogness includ	o no roch	onco or m	ultiple record	20000				

Invalid responses include no response or multiple responses.

45B3. Within the last 12 months, have any of the following affected your academic performance: Death of a friend or family member?

Death of a menu of fai	ппу шеш							
	Male		Female)	Unkno	wn	Total	
	Freq.	Pct.	Freq.	Pct.	Freq.	Pct.	Freq.	Pct.
1 This did not happen to me, N/A	6683	85	14448	81	141	75	21,302	82.0
2 Exprd, academics not affected	838	11	2324	13	25	13	3,192	12.3 📩
3 Received lower grade exam	165	2	673	4	12	6	854	3.3 🗖
4 Received lower grade course	82	1	276	2	6	3	365	1.4 0
5 Received incomplete/dropped	32	0	102	1	3	2	138	0.5 I
6 Significant disruption thesis	28	0	86	1	1	1	117	0.5 I
Valid responses =	7828	30	17909	69	188	1	25,968	97.3
Invalid responses includ	a na raan	onoo or m	ultiple reeps					

American College Health Association

American conege nearin Association		
P.O. Box 28937	June 8, 2009	
Baltimore, MD 21240-8937	FREQUENCY REPORT	
(410) 859-1500	Number of Surveys (n) =	26685 Paper & V
www.acha.org		

45B4. Within the last 12 months, have any of the following affected your academic performance:

Depression?								
-	Male		Female)	Unkno	wn	Total	
	Freq.	Pct.	Freq.	Pct.	Freq.	Pct.	Freq.	Pct.
1 This did not happen to me, N/A	6196	79	13148	74	146	79	19,510	75.3
2 Exprd, academics not affected	872	11	2581	15	24	13	3,486	13.5
3 Received lower grade exam	389	5	1124	6	8	4	1,524	5.9 🗖
4 Received lower grade course	223	3	613	3	5	3	849	3.3 🗖
5 Received incomplete/dropped	77	1	220	1	1	1	299	1.2 🛛
6 Significant disruption thesis	64	1	171	1	0	0	237	0.9
Valid responses =	7821	30	17857	69	184	1	25,905	97.1
امتيامه ممممه معالما بما			مصمعت ماملات					

Web Surveys

Invalid responses include no response or multiple responses.

45B5. Within the last 12 months, have any of the following affected your academic performance:

Discrimination (e.g., homophobia, racism, sexism)?

	Male		Female		Unknown		Total		
	Freq.	Pct.	Freq.	Pct.	Freq.	Pct.	Freq.	Pct.	
1 This did not happen to me, N/A	7373	94	16881	94	170	90	24,446	94.2	
2 Exprd, academics not affected	370	5	868	5	12	6	1,263	4.9 🗖	
3 Received lower grade exam	46	1	81	1	3	2	133	0.5	
4 Received lower grade course	22	0	47	0	1	1	71	0.3 I	
5 Received incomplete/dropped	6	0	12	0	2	1	21	0.1	
6 Significant disruption thesis	9	0	11	0	0	0	23	0.1	
Valid responses =	7826	30	17900	69	188	1	25,957	97.3	

Invalid responses include no response or multiple responses.

45B6. Within the last 12 months, have any of the following affected your academic performance:

Diug use:								
-	Male		Female)	Unkno	wn	Total	
	Freq.	Pct.	Freq.	Pct.	Freq.	Pct.	Freq.	Pct.
1 This did not happen to me, N/A	6832	87	16670	93	170	92	23,702	91.3
2 Exprd, academics not affected	748	10	1019	6	8	4	1,781	6.9 🗖
3 Received lower grade exam	145	2	121	1	5	3	272	1.0
4 Received lower grade course	66	1	55	0	1	1	124	0.5
5 Received incomplete/dropped	21	0	20	0	1	1	43	0.2 I
6 Significant disruption thesis	20	0	12	0	0	0	35	0.1 I
Valid responses =	7832	30	17897	69	185	1	25,957	97.3
Involid rooponoo includ	a na raan	onoo or m	ultiple reeps					

Invalid responses include no response or multiple responses.

45B7. Within the last 12 months, have any of the following affected your academic performance: Eating disorder/problem?

	Male		Female		Unkno	wn	Total	
	Freq.	Pct.	Freq.	Pct.	Freq.	Pct.	Freq.	Pct.
1 This did not happen to me, N/A	7581	97	16745	94	168	92	24,529	94.4
2 Exprd, academics not affected	194	3	928	5	10	6	1,135	4.4 🗖
3 Received lower grade exam	30	0	118	1	2	1	152	0.6
4 Received lower grade course	13	0	59	0	0	0	72	0.3
5 Received incomplete/dropped	7	0	33	0	2	1	42	0.2
6 Significant disruption thesis	11	0	27	0	0	0	41	0.2
Valid responses =	7836	30	17910	69	182	1	25,971	97.3
I I I I I I I			1.1.1					

American College Health Association

, anonoan conogo noann i cooonanon		
P.O. Box 28937	June 8, 2009	
Baltimore, MD 21240-8937	FREQUENCY REPORT	
(410) 859-1500	Number of Surveys $(n) = 26685$	Paper & Web Surveys
www.acha.org		

45B8. Within the last 12 months, have any of the following affected your academic performance:

Finances?									
	Male		Female	•	Unkno	wn	Total		
	Freq.	Pct.	Freq.	Pct.	Freq.	Pct.	Freq.	Pct.	
1 This did not happen to me, N/A	5729	73	11686	65	128	71	17,563	67.7	
2 Exprd, academics not affected	1631	21	5121	29	43	24	6,809	26.2	
3 Received lower grade exam	247	3	629	4	7	4	883	3.4 🗖	
4 Received lower grade course	121	2	248	1	0	0	370	1.4 🛛	
5 Received incomplete/dropped	47	1	108	1	1	1	159	0.6	
6 Significant disruption thesis	45	1	109	1	2	1	161	0.6	
Valid responses =	7820	30	17901	69	181	1	25,945	97.2	
In the second									

Invalid responses include no response or multiple responses.

45C1. Within the last 12 months, have any of the following affected your academic performance:

Gambling?								
-	Male		Female	•	Unkno	wn	Total	
	Freq.	Pct.	Freq.	Pct.	Freq.	Pct.	Freq.	Pct.
1 This did not happen to me, N/A	7222	92	17613	98	174	95	25,045	96.4
2 Exprd, academics not affected	552	7	277	2	6	3	836	3.2 🗖
3 Received lower grade exam	35	0	21	0	0	0	57	0.2
4 Received lower grade course	16	0	4	0	1	1	21	0.1 I
5 Received incomplete/dropped	5	0	1	0	3	2	10	0.0
6 Significant disruption thesis	9	0	4	0	0	0	16	0.1 I
Valid responses =	7839	30	17920	69	184	1	25,985	97.4

Invalid responses include no response or multiple responses.

45C2. Within the last 12 months, have any of the following affected your academic performance:

nomesickness?								
	Male		Female)	Unkno	wn	Total	
	Freq.	Pct.	Freq.	Pct.	Freq.	Pct.	Freq.	Pct.
1 This did not happen to me, N/A	6364	81	12145	68	134	75	18,671	71.9
2 Exprd, academics not affected	1269	16	4898	27	33	18	6,208	23.9
3 Received lower grade exam	130	2	634	4	8	5	773	3.0 🗖
4 Received lower grade course	44	1	160	1	3	2	207	0.8
5 Received incomplete/dropped	9	0	25	0	1	1	36	0.1
6 Significant disruption thesis	14	0	54	0	0	0	71	0.3
Valid responses =	7830	30	17916	69	179	1	25,966	97.3
Invalid recognose includ	lo no roch	onco or m	ultiple record	0000				

Invalid responses include no response or multiple responses.

45C3. Within the last 12 months, have any of the following affected your academic performance:

Injury (e.g., fracture, sprain, strain, cut)?

	Male		Female	•	Unkno	wn	Total	
	Freq.	Pct.	Freq.	Pct.	Freq.	Pct.	Freq.	Pct.
1 This did not happen to me, N/A	6622	85	15734	88	154	86	22,540	86.9
2 Exprd, academics not affected	993	13	1847	10	19	11	2,864	11.0 📩
3 Received lower grade exam	127	2	200	1	4	2	333	1.3 🛯
4 Received lower grade course	50	1	57	0	1	1	109	0.4
5 Received incomplete/dropped	16	0	33	0	1	1	50	0.2
6 Significant disruption thesis	17	0	17	0	1	1	40	0.2
Valid responses =	7825	30	17888	69	180	1	25,936	97.2
have a list on a second second second								

American College Health Association

American Conege nearin Association	
P.O. Box 28937	June 8, 2009
Baltimore, MD 21240-8937	FREQUENCY REPORT
(410) 859-1500	Number of Surveys (n) = 26685 Paper & Web Surveys
www.acha.org	

45C4. Within the last 12 months, have any of the following affected your academic performance:

Internet use/computer	games?							
	Male		Female	•	Unkno	wn	Total	
	Freq.	Pct.	Freq.	Pct.	Freq.	Pct.	Freq.	Pct.
1 This did not happen to me, N/A	4307	55	11419	64	120	67	15,861	61.1
2 Exprd, academics not affected	2470	32	4771	27	39	22	7,295	28.1
3 Received lower grade exam	748	10	1377	8	12	7	2,144	8.3 🗖
4 Received lower grade course	235	3	234	1	5	3	475	1.8 🗖
5 Received incomplete/dropped	24	0	6	0	1	1	31	0.1
6 Significant disruption thesis	53	1	89	1	1	1	148	0.6
Valid responses =	7837	30	17896	69	178	1	25,954	97.3
المتراجعة والمتحد والمتراجع المتراجع المتراجع المتراجع المتحد والمتحد والمتحد والمتراجع المتراجع الم								

Invalid responses include no response or multiple responses.

45C5. Within the last 12 months, have any of the following affected your academic performance:

Learning disability?									
	Male		Female)	Unkno	wn	Total		
	Freq.	Pct.	Freq.	Pct.	Freq.	Pct.	Freq.	Pct.	
1 This did not happen to me, N/A	7285	93	16917	95	165	92	24,397	94.4	
2 Exprd, academics not affected	269	3	420	2	6	3	703	2.7 🗖	
3 Received lower grade exam	130	2	260	2	1	1	392	1.5 🛯	
4 Received lower grade course	75	1	152	1	2	1	229	0.9	
5 Received incomplete/dropped	20	0	26	0	4	2	51	0.2 I	
6 Significant disruption thesis	21	0	40	0	1	1	65	0.3	
Valid responses =	7800	30	17815	69	179	1	25,837	96.8	
المردا والمراجع والمراجع والمراجع المراجع والمراجع المراجع والمراجع والمراجع والمراجع والمراجع والمراجع والمراجع									

Pct. 56.3 33.4 7.7 2.1 0.2 0.3 97.2

Invalid responses include no response or multiple responses.

45C6. Within the last 12 months, have any of the following affected your academic performance:

Participation in extracurricular activities (e.g., campus clubs, organizations, athletics)?

	Male		Female		Unkno	Total	
	Freq.	Pct.	Freq.	Pct.	Freq.	Pct.	Freq.
1 This did not happen to me, N/A	4581	59	9884	55	108	59	14,593
2 Exprd, academics not affected	2484	32	6110	34	51	28	8,658
3 Received lower grade exam	524	7	1443	8	16	9	1,987
4 Received lower grade course	190	2	354	2	6	3	550
5 Received incomplete/dropped	20	0	31	0	1	1	52
6 Significant disruption thesis	25	0	56	0	0	0	87
Valid responses =	7824	30	17878	69	182	1	25,927
I I I I I I			112 1				

Invalid responses include no response or multiple responses.

45C7. Within the last 12 months, have any of the following affected your academic performance: Pregnancy (yours or your partner's)?

r regnancy (yours or yo								
	Male	ale Female		Unkno	wn	Total		
	Freq.	Pct.	Freq.	Pct.	Freq.	Pct.	Freq.	Pct.
1 This did not happen to me, N/A	7610	97	17425	97	172	96	25,243	97.2 🗖
2 Exprd, academics not affected	153	2	295	2	4	2	454	1.7 🛛
3 Received lower grade exam	36	1	74	0	2	1	112	0.4
4 Received lower grade course	23	0	47	0	0	0	71	0.3
5 Received incomplete/dropped	7	0	30	0	1	1	39	0.2
6 Significant disruption thesis	10	0	29	0	0	0	42	0.2
Valid responses =	7839	30	17900	69	179	1	25,961	97.3

American College Health Association

American Oollege Health Association		
P.O. Box 28937	June 8, 2009	
Baltimore, MD 21240-8937	FREQUENCY REPORT	
(410) 859-1500	Number of Surveys (n) = 266	85 Paper & Web Surveys
www.acha.org		

45C8. Within the last 12 months, have any of the following affected your academic performance:

Relationship difficul	ties?			
-	Male		Female	
	-	- -	-	

	Freq.	Pct.	Freq.	Pct.	Freq.	Pct.	Freq.	Pct.
1 This did not happen to me, N/A	5408	69	10970	61	110	62	16,512	63.6
2 Exprd, academics not affected	1722	22	4889	27	44	25	6,664	25.7
3 Received lower grade exam	457	6	1454	8	19	11	1,934	7.4 🗔
4 Received lower grade course	165	2	391	2	4	2	561	2.2 🗖
5 Received incomplete/dropped	31	0	74	0	1	1	107	0.4
6 Significant disruption thesis	52	1	127	1	0	0	183	0.7
Valid responses =	7835	30	17905	69	178	1	25,961	97.3
استاجها معمومه المالية المناط			مصمعة ماملات					

Unknown

Total

Invalid responses include no response or multiple responses.

45D1. Within the last 12 months, have any of the following affected your academic performance: Roommate difficulties?

nooninate uninculties:								
	Male		Female)	Unkno	wn	Total	
	Freq.	Pct.	Freq.	Pct.	Freq.	Pct.	Freq.	Pct.
1 This did not happen to me, N/A	6044	77	12349	69	133	74	18,555	71.3
2 Exprd, academics not affected	1497	19	4508	25	26	15	6,039	23.2
3 Received lower grade exam	186	2	763	4	8	5	959	3.7 🗖
4 Received lower grade course	67	1	205	1	5	3	278	1.1 🛛
5 Received incomplete/dropped	21	0	33	0	3	2	57	0.2 ^I
6 Significant disruption thesis	32	0	84	1	4	2	123	0.5
Valid responses =	7847	30	17942	69	179	1	26,011	97.5

Invalid responses include no response or multiple responses.

45D2. Within the last 12 months, have any of the following affected your academic performance:

Sexually transmitted disease/infection (STD/I)?

	Male		Female)	Unkno	wn	Total	
	Freq.	Pct.	Freq.	Pct.	Freq.	Pct.	Freq.	Pct.
1 This did not happen to me, N/A	7665	98	17401	97	169	96	25,270	97.4
2 Exprd, academics not affected	131	2	419	2	6	3	558	2.2
3 Received lower grade exam	14	0	51	0	0	0	66	0.3 I
4 Received lower grade course	10	0	9	0	0	0	19	0.1
5 Received incomplete/dropped	3	0	5	0	1	1	11	0.0
6 Significant disruption thesis	8	0	15	0	1	1	27	0.1
Valid responses =	7831	30	17900	69	177	1	25,951	97.2
Inviolid responses inclus			مسمعه مامانات					

Invalid responses include no response or multiple responses.

45D3. Within the last 12 months, have any of the following affected your academic performance: Sinus infection/Ear infection/Bronchitis/Strep throat?

	CCIION/DI	oncinus	Strep throat					
	Male		Female)	Unkno	wn	Total	
	Freq.	Pct.	Freq.	Pct.	Freq.	Pct.	Freq.	Pct.
1 This did not happen to me, N/A	6752	86	13605	76	137	77	20521	79.0
2 Exprd, academics not affected	803	10	3152	18	31	17	3,991	15.4 📩
3 Received lower grade exam	209	3	949	5	8	5	1,171	4.5 🗖
4 Received lower grade course	39	1	125	1	0	0	166	0.6
5 Received incomplete/dropped	11	0	26	0	2	1	39	0.2
6 Significant disruption thesis	16	0	53	0	0	0	73	0.3
Valid responses =	7830	30	17910	69	178	1	25,961	97.3
I I I I I I I								

American College Health Association

 June 8, 2009

 Baltimore, MD 21240-8937
 FREQUENCY REPORT

 (410) 859-1500
 Number of Surveys (n) = 26685

 www.acha.org
 Surveys (n) = 26685

26685 Paper & Web Surveys

45D4. Within the last 12 months, have any of the following affected your academic performance:

Sleep difficulties?								
	Male		Female)	Unkno	wn	Total	
	Freq.	Pct.	Freq.	Pct.	Freq.	Pct.	Freq.	Pct.
1 This did not happen to me, N/A	4307	55	8234	46	96	54	12,650	48.6
2 Exprd, academics not affected	2129	27	6139	34	48	27	8,331	32.0
3 Received lower grade exam	1006	13	2772	16	22	12	3,808	14.6
4 Received lower grade course	304	4	548	3	7	4	861	3.3 🗖
5 Received incomplete/dropped	40	1	71	0	1	1	113	0.4
6 Significant disruption thesis	69	1	169	1	4	2	246	0.9
Valid responses =	7855	30	17933	69	178	1	26,009	97.5
اميرامما مممممم المالي المراجع			مصمعة مامانات					

Invalid responses include no response or multiple responses.

45D5. Within the last 12 months, have any of the following affected your academic performance: Stress?

011033:								
	Male		Female	•	Unkno	wn	Total	
	Freq.	Pct.	Freq.	Pct.	Freq.	Pct.	Freq.	Pct.
1 This did not happen to me, N/A	3161	40	3648	20	59	33	6,874	26.5 📩
2 Exprd, academics not affected	3025	39	8908	50	70	39	12,023	46.3 🗖
3 Received lower grade exam	1142	15	3959	22	38	21	5,146	19.8 💻
4 Received lower grade course	348	4	891	5	8	4	1,250	4.8 💻
5 Received incomplete/dropped	69	1	232	1	2	1	305	1.2 🗖
6 Significant disruption thesis	85	1	282	2	3	2	374	1.4 🗖
Valid responses =	7830	30	17920	69	180	1	25,972	97.3

Invalid responses include no response or multiple responses.

45D6. Within the last 12 months, have any of the following affected your academic performance:

WOIK?								
	Male		Female	•	Unkno	wn	Total	
	Freq.	Pct.	Freq.	Pct.	Freq.	Pct.	Freq.	Pct.
1 This did not happen to me, N/A	4552	58	8684	49	97	54	13,349	51.6 📩
2 Exprd, academics not affected	2330	30	6746	38	52	29	9,143	35.3 🗖
3 Received lower grade exam	599	8	1734	10	21	12	2,358	9.1 💻
4 Received lower grade course	218	3	465	3	4	2	688	2.7 🗖
5 Received incomplete/dropped	46	1	92	1	2	1	141	0.5
6 Significant disruption thesis	47	1	136	1	3	2	191	0.7
Valid responses =	7792	30	17857	69	179	1	25,870	96.9
المربا والمراجع والمراجع والمالي والمراجع المراجع المراجع والمراجع والمراجع والمراجع والمراجع والمراجع والمراجع								

Invalid responses include no response or multiple responses.

45D7. Within the last 12 months, have any of the following affected your academic performance: Other?

ouler.								
	Male		Female	•	Unkno	wn	Total	
	Freq.	Pct.	Freq.	Pct.	Freq.	Pct.	Freq.	Pct.
1 This did not happen to me, N/A	7180	97	16183	97	146	94	23,538	96.7
2 Exprd, academics not affected	124	2	240	1	5	3	371	1.5
3 Received lower grade exam	54	1	142	1	0	0	197	0.8
4 Received lower grade course	43	1	83	1	3	2	132	0.5
5 Received incomplete/dropped	14	0	37	0	1	1	52	0.2
6 Significant disruption thesis	18	0	41	0	1	1	63	0.3 I
Valid responses =	7433	31	16726	69	156	1	24,353	91.3
			1.1.1					

American College Health Association

American College Health Association-National College Health Assessment (ACHA-NCHA-II) Reference Group Data Report - Fall 2008 American College Health Association P.O. Browners

American College Health AssociationP.O. Box 28937June 8, 2009Baltimore, MD 21240-8937FREQUENCY REPORT(410) 859-1500Number of Surveys (n) = 26685 Paper & Web Surveyswww.acha.orgWeb Surveys

46. How old are you?

46. How old are you?	?								
- , -		Male		Female		Unkno	wn	Total	
Age (Years)		Freq.	Pct.	Freq.	Pct.	Freq.	Pct.	Freq.	Pct.
18		2074	26	4718	26	43	27	6,838	26.2
19		1282	16	3121	17	27	17	4,439	17.0
20		1324	17	3068	17	30	19	4,431	17.0
21		1094	14	2519	14	17	11	3,633	13.9
22		530	7	1108	6	6	4	1,648	6.3
23		297	4	602	3	4	3	904	3.5 💻
24		239	3	452	3	5	3	696	2.7 🗖
25		149	2	342	2	6	4	498	1.9 🗖
26		128	2	251	1	2	1	382	1.5 🗖
27		116	2	233	1	4	3	353	1.4
28		107	1	189	1	1	1	298	1.1
29		78	1	159	1	0	0	239	0.9
30		56	1	130	1	1	1	188	0.7
31		49	1	98	1	1	1	149	0.6
GE 32		376	5	1007	6	11	7	1,401	5.4
Valid responses =		7899	30	17997	69	158	, 1	26,097	97.8
•	ponses incluc					100	I	20,097	51.0
invaliu res		ie no resp		iumpie respo	1303.				
	Mean		/ ledian	C	td Dev		Min	Max	
Male	21.47	ľ	20.00	5	5.66		18.00	99.00	
Female	21.47		20.00		5.88		18.00	99.00 87.00	
Overall	21.55		20.00		5.88 5.84		18.00	87.00 99.00	
47. What is your gen	der?								
, ,		Male		Female		Unkno	wn	Total	
		Freq.	Pct.	Freq.	Pct.	Freq.	Pct.	Freq.	Pct.
1 Female		0	0	18107	100	0	0	18,107	67.9
2 Male		7955	100	0	0	0	0	7,955	29.8
3 Transgender		0	0	0	0	0	0	43	0.2 I
Valid responses =		7955	30	18107	68	580	2	26,685	100.0
Invalid resp	ponses incluc	le no resp	onse or m	nultiple respo	nses.				
48. What is your sex	ual orientation			_ .				.	
		Male	.	Female		Unkno		Total	. .
		Freq.	Pct.	Freq.	Pct.	Freq.	Pct.	Freq.	Pct.
1 Heterosexual		7363	93	16835	94	84	90	24,297	93.4
2 Gay/Lesbian		283	4	243	1	5	5	537	2.1 🛛
3 Bisexual		122	2	597	3	2	2	730	2.8 🗖
4 Unsure		118	2	315	2	2	2	448	1.7 🛛
Valid responses =		7886	30	17990	69	93	0	26,012	100.0
Invalid resp	ponses incluc	le no resp	onse or m	ultiple respo	nses.				
49. Height in inches?	?								
		Male		Female		Unkno		Total	
Inches		Freq.	Pct.	Freq.	Pct.	Freq.	Pct.	Freq.	Pct.
low-36		0	0	0	0	0	0	0	0.0
37-48		0	0	2	0	0	0	2	0.0

	· · • • •							
low-36	0	0	0	0	0	0	0	0.0
37-48	0	0	2	0	0	0	2	0.0
49-60	9	0	754	4	2	2	768	3.0 🗖
61-72	5788	74	17050	95	106	90	22,974	88.7
73-84	2027	26	102	1	9	8	2,144	8.3 🗖
GE 85	10	0	6	0	1	1	18	0.1
Valid responses =	7834	30	17914	69	118	0	25,906	97.1
Invalid responses	include no respo	onse or m	nultiple respo	inses.				

	Mean	Median	Std Dev	Min	Max
Male	70.69	71.00	3.13	51.00	105.00
Female	65.01	65.00	2.86	48.00	103.00
Overall	66.74	66.00	3.94	48.00	105.00

American College Health Association

American College Health Association-National College Health Assessment (ACHA-NCHA-II) Reference Group Data Report - Fall 2008

American College Health Association

American Oblege nealth Association		
P.O. Box 28937	June 8, 2009	
Baltimore, MD 21240-8937	FREQUENCY REPORT	
(410) 859-1500	Number of Surveys (n) =	26685 Paper & Web Surveys
www.acha.org		

50. What is your weight in pounds?

		Male		Female	•	Unkno	wn	Total	
Pounds		Freq.	Pct.	Freq.	Pct.	Freq.	Pct.	Freq.	Pct.
0-50		0	0	0	0	Ö	0	0	0.0
51-100		21	0	463	3	2	2	489	1.9 🗖
101-150		2072	26	12373	69	68	60	14,526	56.0
151-200		4432	56	4018	22	38	33	8,502	32.8
201-250		1037	13	805	5	2	2	1,849	7.1
251-300		259	3	194	1	3	3	458	1.8 🗖
301-350		53	1	44	0	1	1	99	0.4
351-400		6	0	4	0	0	0	11	0.0
401-450		6	0	1	0	0	0	7	0.0
GE 451		0	0	0	0	0	0	1	0.0
lid responses =		7886	30	17902	69	114	0	25,942	97.2
Invalid res	ponses includ	e no resp	onse or m	ultiple respo	inses.				
	Mean	Ν	<i>l</i> ledian	S	td Dev		Min	Max	
Male	Mean 175.13		/ledian 170.00	S	td Dev 37.06		Min 60.00	Max 450.00	
Male Female		1		S					
	175.13	1	170.00	S	37.06		60.00	450.00	
Female Overall	175.13 143.75 153.38	1	170.00 135.00	S	37.06 33.54		60.00 53.00	450.00 450.00	
Female Overall	175.13 143.75 153.38	1	170.00 135.00	S Female	37.06 33.54 37.66	Unkno	60.00 53.00 53.00	450.00 450.00	
Female Overall	175.13 143.75 153.38	1	170.00 135.00	-	37.06 33.54 37.66	Unkno Freq.	60.00 53.00 53.00	450.00 450.00 462.00	Pct.
Female Overall . What is your yea	175.13 143.75 153.38 r in school?	1 1 Male	170.00 135.00 145.00	Female	37.06 33.54 37.66		60.00 53.00 53.00	450.00 450.00 462.00 Total	Pct. 31.5
Female Overall . What is your yea 1st year undergradu	175.13 143.75 153.38 ir in school? Jate	1 Male Freq.	170.00 135.00 145.00 Pct.	Female Freq.	37.06 33.54 37.66 Pct.	Freq.	60.00 53.00 53.00	450.00 450.00 462.00 Total Freq.	
Female Overall . What is your yea 1st year undergradu 2nd year undergradu	175.13 143.75 153.38 ir in school? Jate uate	Male Freq. 2600	170.00 135.00 145.00 Pct. 33	Female Freq. 5530	37.06 33.54 37.66 Pct. 31	Freq. 52	60.00 53.00 53.00 bwn Pct. 34	450.00 450.00 462.00 Total Freq. 8,191	31.5
Female Overall 1. What is your yea 1st year undergradu 2nd year undergradu 3rd year undergradu	175.13 143.75 153.38 Ir in school? Jate uate Jate	Male Freq. 2600 1304	170.00 135.00 145.00 Pct. 33 17	Female Freq. 5530 3204	37.06 33.54 37.66 Pct. 31 18	Freq. 52 22	60.00 53.00 53.00 Pct. 34 15	450.00 450.00 462.00 Total Freq. 8,191 4,538	31.5
Female Overall I. What is your yea 1st year undergradu 2nd year undergradu 3rd year undergradu 4th year undergradu	175.13 143.75 153.38 ar in school? uate uate uate uate uate	Male Freq. 2600 1304 1550	170.00 135.00 145.00 Pct. 33 17 20	Female Freq. 5530 3204 3606	37.06 33.54 37.66 Pct. 31 18 20	Freq. 52 22 39	60.00 53.00 53.00 Pet. 34 15 26	450.00 450.00 462.00 Total Freq. 8,191 4,538 5,202	31.5 17.5 20.0
Female Overall . What is your yea 1st year undergradu 2nd year undergradu 3rd year undergradu 4th year undergradu 5th year or more un	175.13 143.75 153.38 ar in school? uate uate uate uate uate uate dergraduate	Male Freq. 2600 1304 1550 1115	170.00 135.00 145.00 Pct. 33 17 20 14	Female Freq. 5530 3204 3606 2819	37.06 33.54 37.66 Pct. 31 18 20 16	Freq. 52 22 39 17	60.00 53.00 53.00 Pct. 34 15 26 11	450.00 450.00 462.00 Total Freq. 8,191 4,538 5,202 3,955	31.5 17.5 20.0 15.2
Female Overall 1. What is your yea 1st year undergradu 2nd year undergradu 3rd year undergradu 4th year undergradu 5th year or more un Graduate or profess	175.13 143.75 153.38 ar in school? uate uate uate uate uate dergraduati sional	Male Freq. 2600 1304 1550 1115 372	170.00 135.00 145.00 145.00 Pct. 33 17 20 14 5	Female Freq. 5530 3204 3606 2819 739	37.06 33.54 37.66 Pct. 31 18 20 16 4	Freq. 52 22 39 17 6	60.00 53.00 53.00 Pct. 34 15 26 11 4	450.00 450.00 462.00 Total Freq. 8,191 4,538 5,202 3,955 1,122	31.5 17.5 20.0 15.2 4.3
Female	175.13 143.75 153.38 ar in school? uate uate uate uate uate dergraduati sional	Male Freq. 2600 1304 1550 1115 372 840	170.00 135.00 145.00 145.00 Pct. 33 17 20 14 5	Female Freq. 5530 3204 3606 2819 739 1832	37.06 33.54 37.66 Pct. 31 18 20 16 4 10	Freq. 52 22 39 17 6	60.00 53.00 53.00 Pct. 34 15 26 11 4 8	450.00 450.00 462.00 Total Freq. 8,191 4,538 5,202 3,955 1,122 2,691	31.5 17.5 20.0 15.2 4.3 10.4

52. What is your enrollment status?

	Male		Female		Unknown		Total	
	Freq.	Pct.	Freq.	Pct.	Freq.	Pct.	Freq.	Pct.
1 Full-time	7346	93	16708	93	129	86	24,224	93.0
2 Part-time	489	6	1161	7	20	13	1,672	6.4 🗖
3 Other	47	1	92	1	1	1	140	0.5
Valid responses =	7882	30	17961	69	150	1	26,036	97.6
Invalid responses in	clude no resp	onse or m	ultiple respo	onses.				

53. Have you transferred to this college or university within the last 12 months?

-	Male		Female	Female		Unknown		
	Freq.	Pct.	Freq.	Pct.	Freq.	Pct.	Freq.	Pct.
1 No	6261	80	14338	80	116	78	20,748	79.9
2 Yes	1609	20	3582	20	32	22	5,233	20.1
Valid responses =	7870	30	17920	69	148	1	25,981	97.4
·								

Invalid responses include no response or multiple responses.

54. How do you usually describe yourself? Unknown Total Female Male Freq. Freq. Pct. Freq. Pct. Pct. Freq. Pct. White - not Hispanic (includes 5947 77 13528 77 86 18 19,589 75.8 🗖 Black - not Hispanic 416 6 8 24 5 1311 1,757 7.1 🗖 Hispanic or Latino 577 8 1444 9 18 4 2,041 8.3 🗖 Asian or Pacific Islander 931 1534 3 2,485 13 9 13 10.2 🗖 American Indian or Alaskan 111 2 301 2 2 0 416 1.7 🛛 276 4 4 6 4.0 🗖 Biracial or Multi racial 691 1 978 Other 236 3 505 3 8 2 752 3.1 🗖

Valid responses = all responses and blanks: since multiple responses were possible, more than 100% may be included.

0 11

American College Health Association			
P.O. Box 28937	June 8, 2009		
Baltimore, MD 21240-8937	FREQUENCY REPORT		
(410) 859-1500	Number of Surveys (n) = 2	6685	Paper & Web Surveys
www.acha.org			

55. Are you an international student?

	Male		Female	Female		Unknown			
	Freq.	Pct.	Freq.	Pct.	Freq.	Pct.	Freq.	Pct.	
1 No	7236	92	16766	94	137	92	24,174	93.0	
2 Yes	647	8	1148	6	12	8	1,814	7.0 🗖	
Valid responses =	7883	30	17914	69	149	1	25,988	97.4	
Invalid responses									

56. What is your relationship status?

, ,	Male		Female			wn	Total		
	Freq.	Pct.	Freq.	Pct.	Freq.	Pct.	Freq.	Pct.	
1 Not in a relationship	4536	58	8770	49	81	52	13,403	51.4 🗖	
2 In relationship not living togethe	2465	31	6738	37	50	32	9,271	35.5 🗖	
3 In relationship living together	887	11	2485	14	24	16	3,405	13.1 📩	
Valid responses =	7888	30	17993	69	155	1	26,079	97.7	
Involid roopopoo includ	a na raan	onoo or m	ultiple roope						

Invalid responses include no response or multiple responses.

57. What is you marital status?

-	Male		Female		Unknown		Total	
	Freq.	Pct.	Freq.	Pct.	Freq.	Pct.	Freq.	Pct.
1 Single	7009	89	15720	87	134	88	22,891	87.7
2 Married/Partnered	671	9	1641	9	11	7	2,329	8.9 🗖
3 Separated	11	0	65	0	1	1	78	0.3
4 Divorced	55	1	213	1	3	2	276	1.1
5 Other	149	2	367	2	3	2	522	2.0
Valid responses =	7895	30	18006	69	152	1	26,096	97.8
in the set of the second se	the effected as the second							

Invalid responses include no response or multiple responses.

58. Where do you currently live?

	Male		Female		Unkno	wn	Total	
	Freq.	Pct.	Freq.	Pct.	Freq.	Pct.	Freq.	Pct.
1 Campus residence hall	3566	45	8251	46	49	31	11,882	45.5
2 Fraternity or sorority house	89	1	132	1	1	1	224	0.9
3 Other college/university housin	414	5	1231	7	11	7	1,658	6.4 📩
4 Parent/guardian's house	859	11	1922	11	25	16	2,810	10.8
5 Other off-campus housing	2670	34	5544	31	54	34	8,284	31.7
6 Other	305	4	915	5	18	11	1,241	4.8 🗖
Valid responses =	7903	30	17995	69	158	1	26,099	97.8

Invalid responses include no response or multiple responses.

59. Are you a member of a	social fraternity	or soro	rity?				
	Male		Female	•	Unkno	Total	
	Freq.	Pct.	Freq.	Pct.	Freq.	Pct.	Freq.
1 No	7230	92	16461	92	137	93	23,865
2 Yes	619	8	1429	8	11	7	2,065
Valid responses =	7849	30	17890	69	148	1	25,930

Invalid responses include no response or multiple responses.

60. How many hours a week do you work for pay?

-	Male		Female	Female		Unknown		
	Freq.	Pct.	Freq.	Pct.	Freq.	Pct.	Freq.	Pct.
1 0 hours	3749	48	7103	40	51	33	10,915	42.0
2 1 - 9 hours	1266	16	3513	20	21	14	4,810	18.5
3 10 - 19 hours	1401	18	3727	21	29	19	5,165	19.9
4 20 - 29 hours	745	10	1992	11	33	22	2,773	10.7
5 30 - 39 hours	263	3	695	4	7	5	968	3.7 🗖
6 40 hours	204	3	540	3	8	5	754	2.9 🗖
7 more than 40 hours	240	3	384	2	4	3	633	2.4 🗖
Valid responses =	7868	30	17954	69	153	1	26,018	97.5

Pct.

92.0 🗖

8.0 🗖 97.2

American College Health Association

American Coneye nealth Associ		
P.O. Box 28937	June 8, 2009	
Baltimore, MD 21240-8937	FREQUENCY REPORT	
(410) 859-1500	Number of Surveys (n) = 26685 Paper & Web Surveys	
www.acha.org		

61. How many hours a week do you volunteer?

	Male		Female		Unkno	Unknown		
	Freq.	Pct.	Freq.	Pct.	Freq.	Pct.	Freq.	Pct.
1 0 hours	5300	68	10727	60	92	63	16,139	62.4
2 1 - 9 hours	2206	28	6433	36	48	33	8,700	33.6
3 10 - 19 hours	231	3	480	3	3	2	718	2.8
4 20 - 29 hours	72	1	130	1	2	1	205	0.8
5 30 - 39 hours	11	0	27	0	1	1	39	0.2
6 40 hours	7	0	22	0	0	0	29	0.1
7 more than 40 hours	21	0	25	0	0	0	50	0.2
Valid responses =	7848	30	17844	69	146	1	25,880	97.0 I
1 1 1			1.1.1					

Invalid responses include no response or multiple responses.

62. What is your primary source of health insurance?

	Male		Female		Unknown		Total	
	Freq.	Pct.	Freq.	Pct.	Freq.	Pct.	Freq.	Pct.
1 College/university sponsored p	1055	13	2173	12	20	13	3,264	12.5 💻
2 Parents' plan	5454	69	12412	69	90	58	17,973	68.9
3 Another plan	841	11	2175	12	26	17	3,043	11.7 🗖
4 Don't have health insurance	404	5	1020	6	16	10	1,445	5.5 🗖
5 Not sure if I have insurance	133	2	213	1	2	1	352	1.3 🛛
Valid responses =	7887	30	17993	69	154	1	26,077	97.7
Invalid reenenees includ	a na raan		ultiple roope					

Invalid responses include no response or multiple responses.

63. What is your approximate cumulative grade point average?

	Male		Female)	Unkno	wn	Total	
	Freq.	Pct.	Freq.	Pct.	Freq.	Pct.	Freq.	Pct.
1 A	2605	33	6894	38	44	29	9,565	36.8
2 B	3757	48	8431	47	81	53	12,283	47.2
3 C	943	12	1526	9	19	12	2,490	9.6
4 D/F	58	1	82	1	2	1	144	0.6 🛛
5 N/A	506	6	1020	6	8	5	1,537	5.9
Valid responses =	7869	30	17953	69	154	1	26,019	97.5
Invalid response	s includo no rosp	onco or m	ultiple record	neoe				

Invalid responses include no response or multiple responses.

64A. In the last 12 months, have you participated in organized college athletics at any of the following levels:

Varsity?									
	Male		Female		Unknown		Total		
	Freq.	Pct.	Freq.	Pct.	Freq.	Pct.	Freq.	Pct.	
1 No	6821	89	16299	92	132	90	23,288	90.6	
2 Yes	887	12	1501	8	15	10	2,410	9.4 🗖	
Valid responses =	7708	30	17800	69	147	1	25,698	96.3	
Invalid responses	include no resp	onse or m	nultiple respo	inses.					

64B. In the last 12 months, have you participated in organized college athletics at any of the following levels:

Club sports?								
	Male		Female		Unknown		Total	
	Freq.	Pct.	Freq.	Pct.	Freq.	Pct.	Freq.	Pct.
1 No	6442	84	16102	91	130	88	22,710	88.6
2 Yes	1256	16	1647	9	17	12	2,926	11.4 🗖
Valid responses =	7698	30	17749	69	147	1	25,636	96.1
Invalid responses incl	udo no roco	onco or m	ultiple record	0000				

Invalid responses include no response or multiple responses.

64C. In the last 12 months, have you participated in organized college athletics at any of the following levels: Intramurals?

intrainurais :								
	Male		Female		Unknown		Total	
	Freq.	Pct.	Freq.	Pct.	Freq.	Pct.	Freq.	Pct.
1 No	5413	70	15258	86	120	85	20,829	81.1
2 Yes	2335	30	2502	14	22	16	4,863	18.9
Valid responses =	7748	30	17760	69	142	1	25,692	96.3

Reference Gro	ege Health Ass oup Data Report e Health Associat	t - Fall		Ū	lealth Ass		CHA-NC	HA-II)	
Baltimore, MD 2	1040 0027				,	, Y REPORT			
(410) 859-1500	1240-0937					Surveys (n)	_	26685	Paper & Web Surveys
www.acha.org				IN		Surveys (II)	-	20005	i apei a web Sulveys
<u></u>									
5A. Do you have any of the	he following disa	bilities o	or medical co	onditions	s:				
	t and Hyperactiv								
	Male		Female		Unkno	wn	Total		
	Freq.	Pct.	Freq.	Pct.	Freq.	Pct.	Freq.	Pct.	
No	7341	93	17159	96	141	95	24,672	94.9)
Yes	523	7	784	4	8	5	1,327	5.1	
alid responses =	7864	30	17943	69	149	1	25,999	97.4	ł
Invalid response	s include no respo	onse or m	ultiple respor	nses.					
iB. Do you have any of th Chronic illness	(e.g., cancer, dia		uto-immune		rs)?				
	Male	Det	Female	Det	Unkno		Total	Det	
Na	Freq.	Pct.	Freq.	Pct.	Freq.	Pct.	Freq.	Pct.	
No	7692	98	17200	96	145	97	25,068	96.3	
Yes	177	2	773	4	5	3	967	-	′ □
alid responses =	7869 s include no respo	30	17973	69	150	1	26035	97.6)
5C. Do you have any of th Deaf/Hard of he	aring?	bilities c		onditions					
	Male	- .	Female		Unkno		Total		
	Freq.	Pct.	Freq.	Pct.	Freq.	Pct.	Freq.	Pct.	
No	7726	98	17732	99	145	97	25,636	98.5	
Yes	143	2	232	1	4	3	389	1.5	
alid responses =	7869	30	17964	69	149	1	26,025	97.5	5
Invalid response	s include no respo	onse or m	ultiple respor	ises.					
5D. Do you have any of tl Learning disabi	•	bilities o	or medical co	onditions	6:				
Louining aloub	Male		Female		Unkno	wn	Total		
	Freq.	Pct.	Freq.	Pct.	Freq.	Pct.	Freq.	Pct.	
No	7550	96	17343	97	137	92	25,062	96.4	
Yes	318	4	597	3	12	8	938		; D
alid responses =	7868	30	17940	69	149	1	26,000	97.4	
	s include no respo					·	20,000	0	
5E. Do you have any of th Mobility/Dexteri	ne following disa				:				
-	Male		Female		Unkno	wn	Total		
	Freq.	Pct.	Freq.	Pct.	Freq.	Pct.	Freq.	Pct.	
No	7808	99	17832	99	144	97	25,819	99.2	
Yes	61	1	127	1	5	3	201	0.8	
alid responses =	7869	30	17959	69	149	1	26,020	97.5	
•	s include no respo						, ,		
5F. Do you have any of th Partially sighted	ne following disa				:				
, - <u>,</u>	Male		Female		Unkno	wn	Total		
	Freq.	Pct.	Freq.	Pct.	Freq.	Pct.	Freq.	Pct.	
No	7711	98	17681	99	142	95	25,570	98.3	
Yes	148	2	267	2	7	5	23,370 429	90.3 1.7	
alid responses =	7859	30	17948	69	149	1	429 25,999	97.4	
•	s include no respo				143		20,333	97.4	r.
invaliu response	s include no respo		iuitipie respor	1363.					
G. Do you have any of the Psychiatric con	•	abilities o	or medical co	ondition	s:				
	Male		Female		Unkno		Total		

Male Female Unknown Total Freq. Pct. Freq. Pct. Freq. Pct. Freq. Pct. 1 No . 7644 17085 95 24,902 95.8 🗖 97 143 96 4.2 🗖 2 Yes 219 3 863 5 6 4 1,101 Valid responses = 7863 30 17948 69 149 1 26,003 97.4

American College Health Association-National College Health Assessment (ACHA-NCHA-II) Reference Group Data Report - Fall 2008 American College Health Association

, anonoan concego noann , acconanon		
P.O. Box 28937	June 8, 2009	
Baltimore, MD 21240-8937	FREQUENCY REPORT	
(410) 859-1500	Number of Surveys (n) =	26685 Paper & Web Surveys
www.acha.org		

65H. Do you have any of the following disabilities or medical conditions:

Speech or langu	age disorder?								
	Male		Female		Unknown		Total		
	Freq.	Pct.	Freq.	Pct.	Freq.	Pct.	Freq.	Pct.	
1 No	7769	99	17836	99	142	95	25,782	99.2	
2 Yes	87	1	100	1	7	5	202	0.8	
Valid responses =	7856	30	17936	69	149	1	25,984	97.4	
Invalid responses	include no reco	onco or m	ultiple record	0000					

Invalid responses include no response or multiple responses.

65I. Do you have any of the following disabilities or medical conditions: Other disability?

Other uisability:									
	Male		Female		Unknown		Total		
	Freq.	Pct.	Freq.	Pct.	Freq.	Pct.	Freq.	Pct.	
1 No	7671	98	17456	98	142	97	25,298	97.8	
2 Yes	158	2	401	2	5	3	577	2.2 🛛	
Valid responses =	7829	30	17857	69	147	1	25,875	97.0	
			1.1.1						